

Financial Analysis Report

Years

2019

2020

127.41M

Total Revenue

39.04K

Avg Revenue

3264

Total Countries

3264

Total Transactions

Quarter

QTR 1

QTR 3

QTR 2

QTR 4

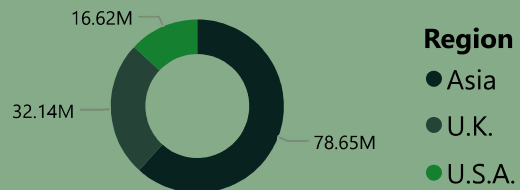
Rank

Store 1

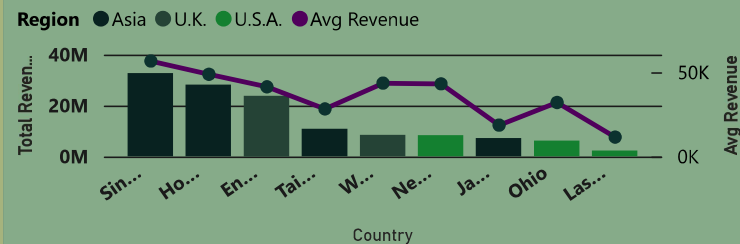
Store 2

Store 3

Total Revenue by Region



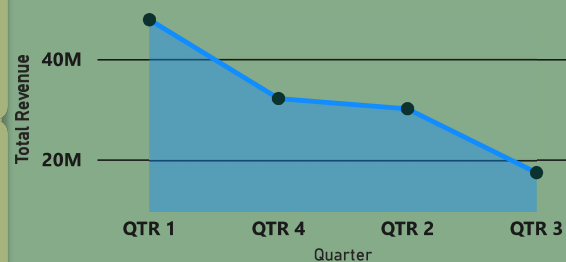
Total Revenue and Avg Revenue by Country and Region



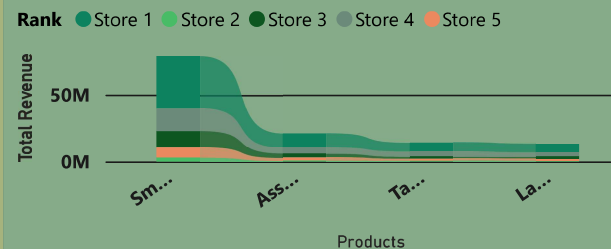
Total Revenue by Rank



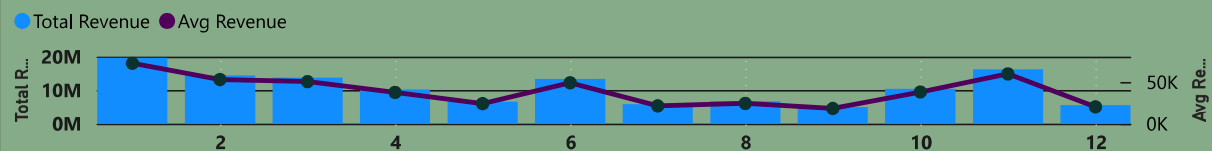
Total Revenue by Quarter



Total Revenue by Products and Rank



Total Revenue and Avg Revenue by Month



Sales Reps	Total Transactions	Total Revenue
Aaron C.	192	2,163,33
Andrew T.	192	20,920,68
Bryan K.	192	8,273,18
Claire P.	192	6,930,94
Dennis C.	192	8,649,48
Edson L.	192	3,453,30
Emma J.	192	2,200,99
George C.	192	6,147,84
Jansen B.	192	13,743,77
Jason W.	192	8,313,97
Louis N.	192	19,008,61
Michelle L.	192	3,384,74
Simon W.	192	3,112,13
Toshiro T.	192	3,919,57
Tyler B.	192	8,353,83
Total	3264	127,414,05