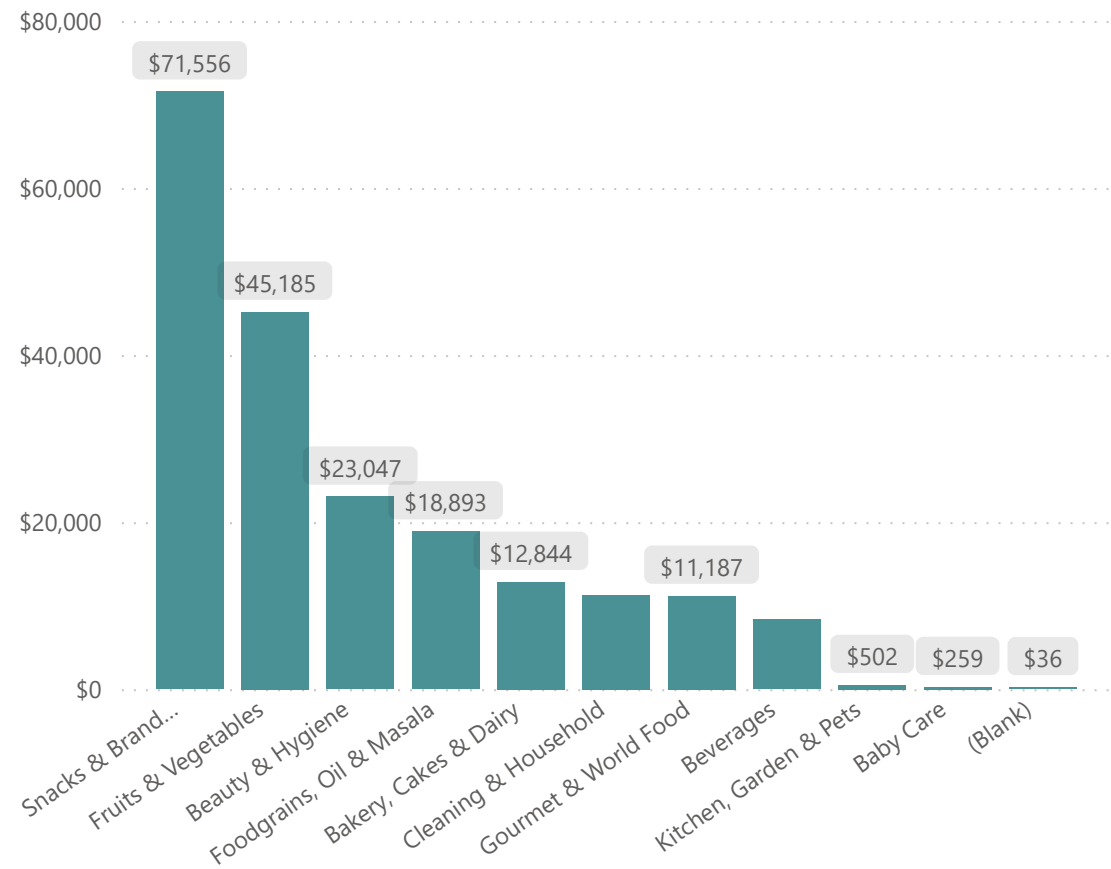
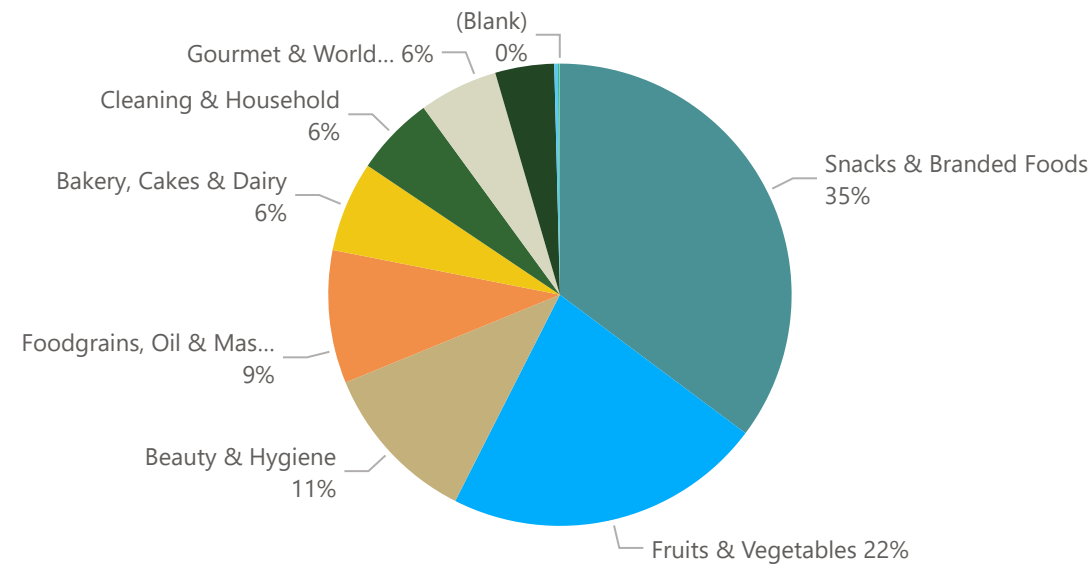


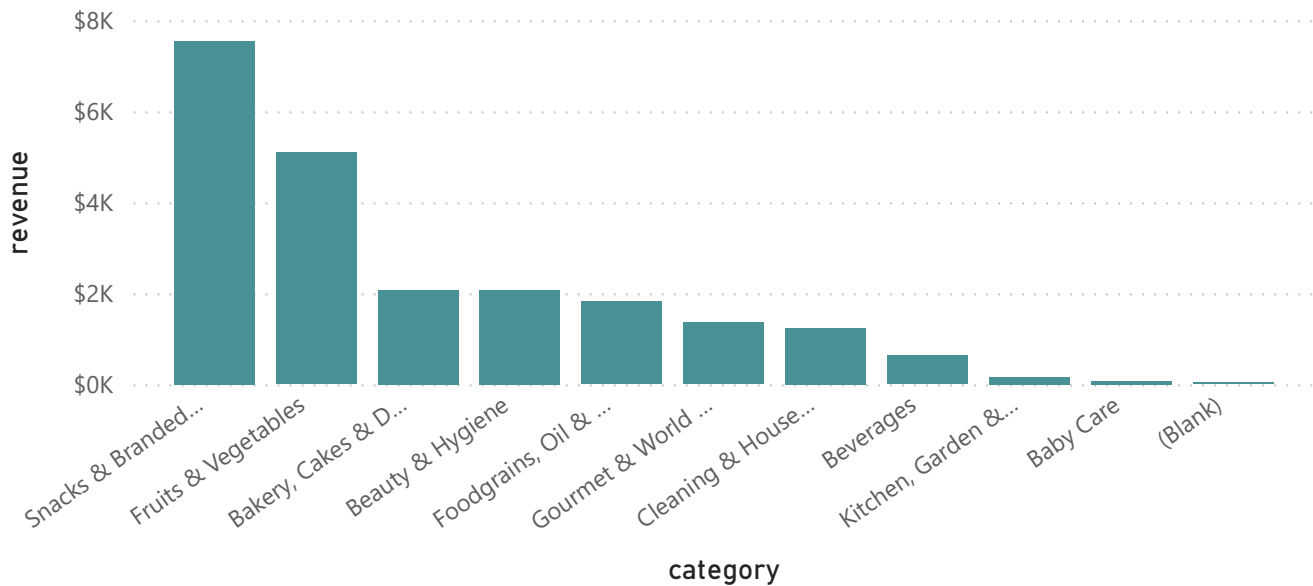
Revenue by Category



Revenue by Category

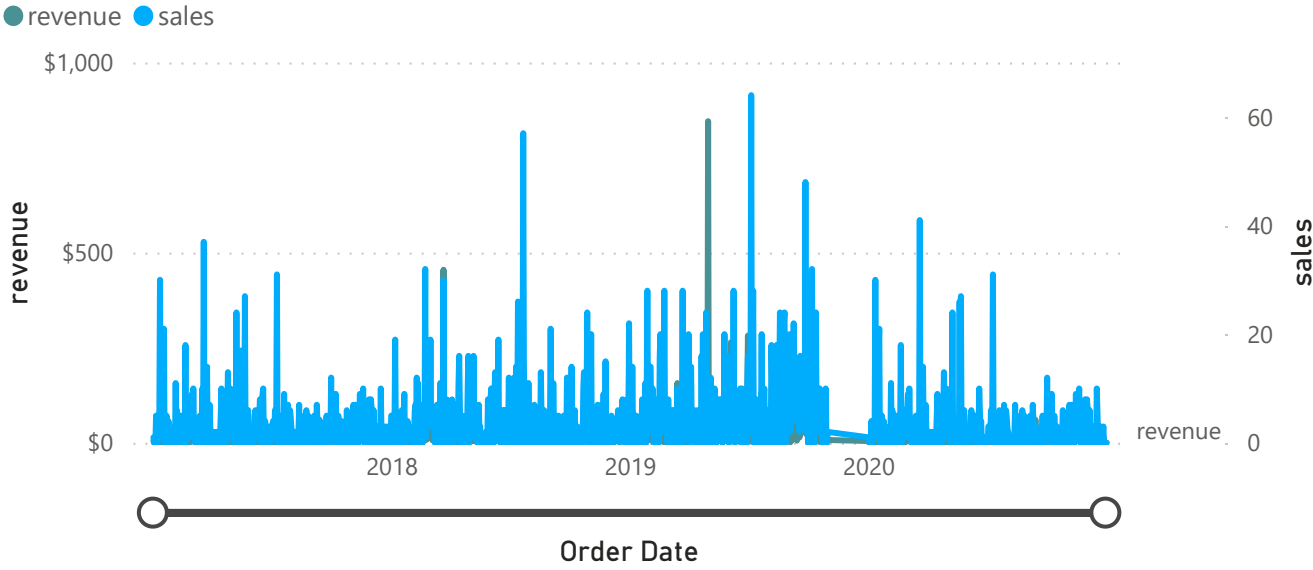


revenue by category



Order Date	Revenue	Number of Orders
1/31/2017	\$0.00	1
2/1/2017	\$0.00	1
2/9/2017	\$0.00	1
2/17/2017	\$0.00	1
5/10/2017	\$1.20	1
1/31/2020	\$0.00	1
2/1/2020	\$0.00	1
2/9/2020	\$0.00	1
5/10/2020	\$1.20	1
4/7/2017	\$0.00	2
5/6/2017	\$0.00	2
8/5/2017	\$0.69	2
12/31/2017	\$0.00	2
Total	\$22,103.69	14426

revenue and sales by Order Date



state

☐

Alabama

☐

Arizona

☐

Arkansas

☐

California

☐

Colorado

☐

Connecticut

☐

Delaware

☐

District of Columbia

☐

Florida

☐

Georgia

☐

Hawaii

☐

Illinois

Cost Amount

5140

9961552

Order Date

☐

1/2/2017

☐

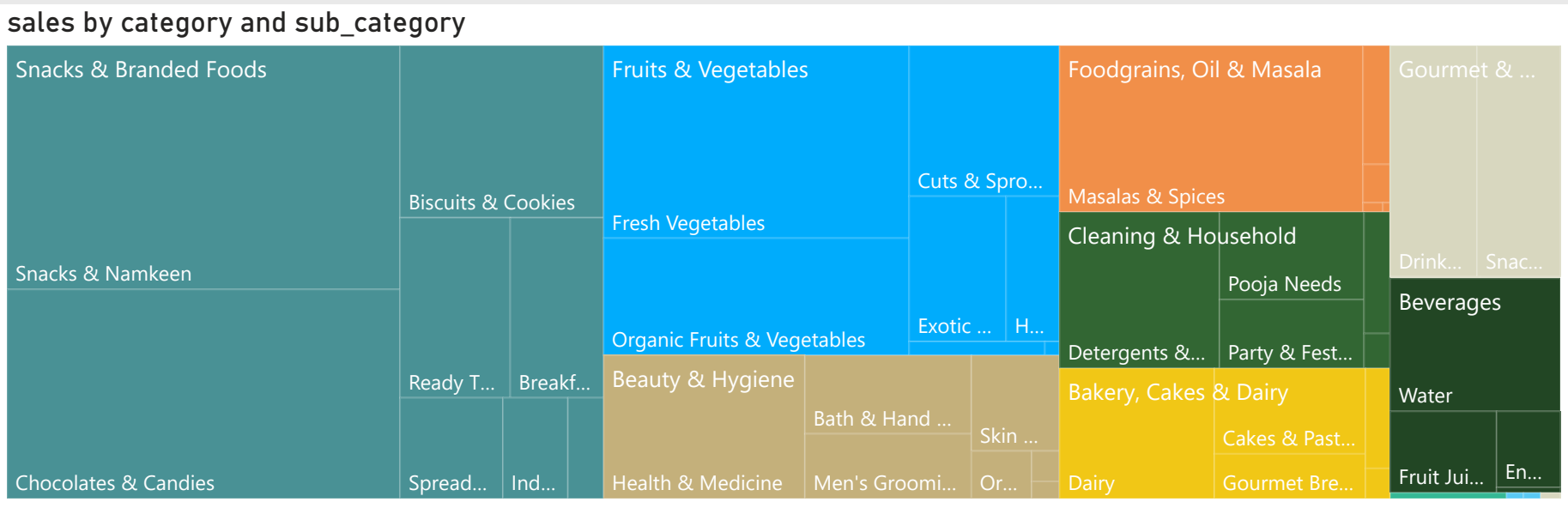
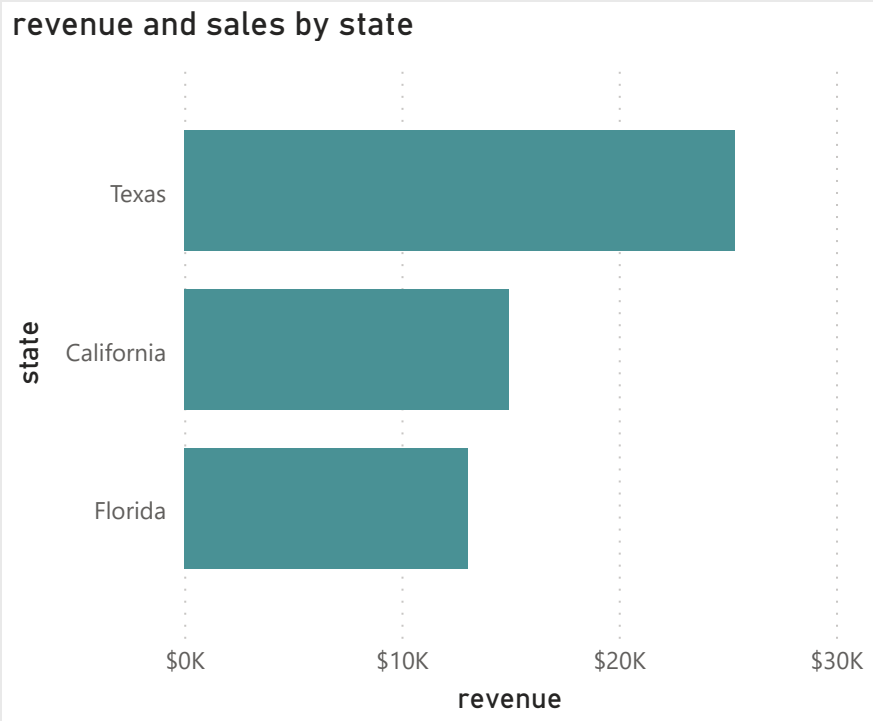
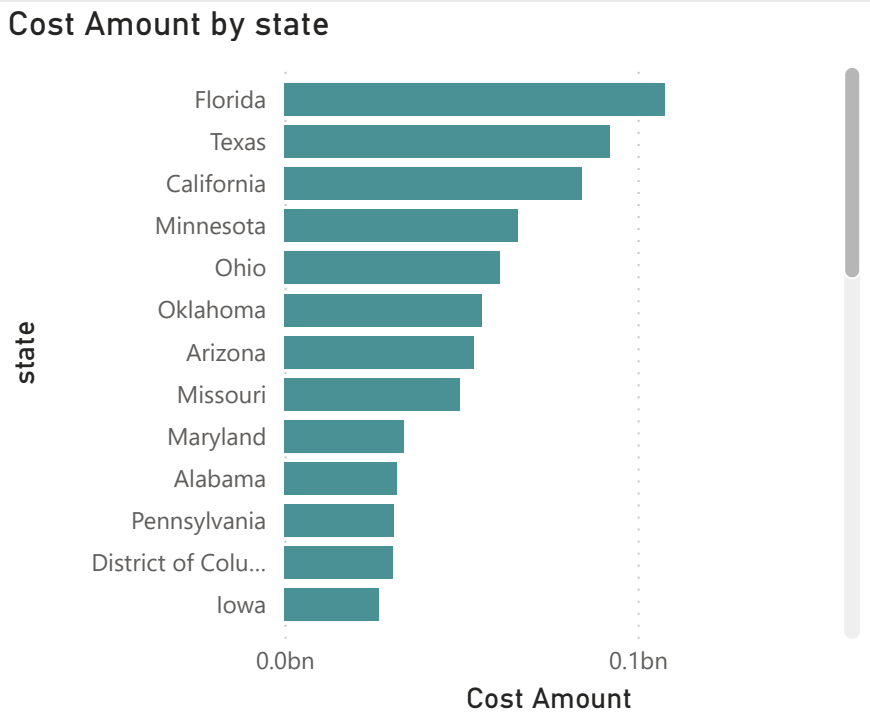
1/3/2017

☐

1/4/2017

☐

1/5/2017





Clear filters



Top 3 Products

state ▼

- ☐ Alabama
- ☐ Arizona
- ☐ Arkansas
- ☐ California
- ☐ Colorado
- ☐ Connecticut
- ☐ Delaware
- ☐ District of Columbia
- ☐ Florida
- ☐ Georgia

Cost Amount ▼

Order Date ▼

- ☐ 1/2/2017
- ☐ 1/3/2017
- ☐ 1/4/2017
- ☐ 1/5/2017

order_id	Product Short	revenue	5% Revenue Split	city	width	depth	length
37917	Bay Leaf/Lavang	\$11.11	0.56	Alpharetta	8.00	23.00	8.00
50896	Bay Leaf/Lavang	\$44.44	2.22	Alpharetta	8.00	23.00	8.00
73691	Bay Leaf/Lavang	\$44.44	2.22	Alpharetta	8.00	23.00	8.00
781	White Chocolate	\$39.26	1.96	Anderson	9.00	30.00	9.00
2103	White Chocolate	\$9.82	0.49	Anderson	9.00	30.00	9.00
8843	Kale (Fresho)	\$50.76	2.54	Anderson	44.40	22.20	22.20
17742	Bay Leaf/Lavang	\$18.06	0.90	Anderson	8.00	23.00	8.00
20742	Bay Leaf/Lavang	\$18.06	0.90	Anderson	8.00	23.00	8.00
21222	Kale (Fresho)	\$68.52	3.43	Anderson	44.40	22.20	22.20
23535	White Chocolate	\$6.39	0.32	Anderson	9.00	30.00	9.00
Total		\$25,966.56	1,298.33				

Revenue: Top 3 Products

White Chocolate Bar (Nestle)

\$12,520.29

Bay Leaf/Lavangada Ele (Bb Royal)

\$7,430.73

Kale (Fresho)

\$6,015.54

\$203,163

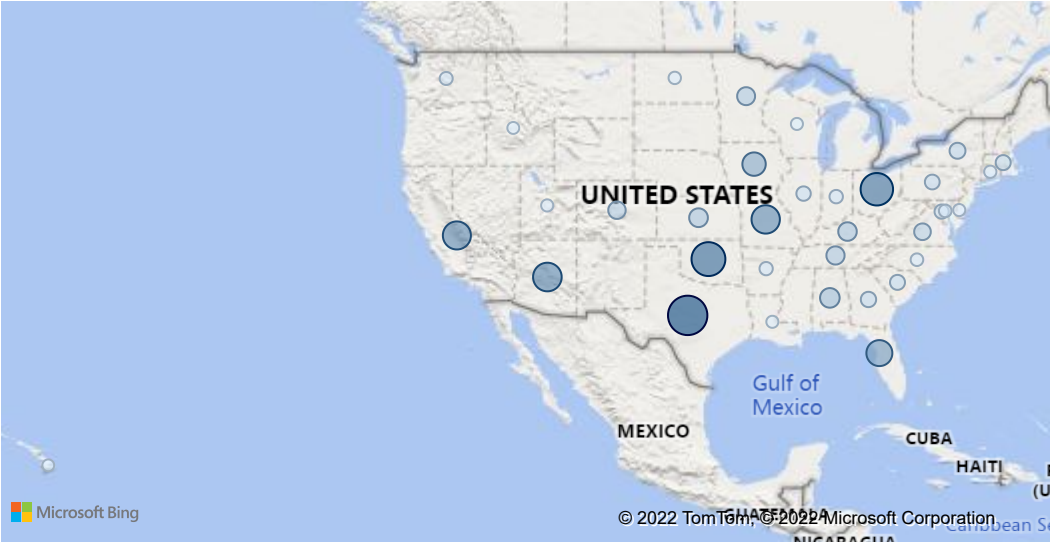
revenue

price ▲ Number of Prices

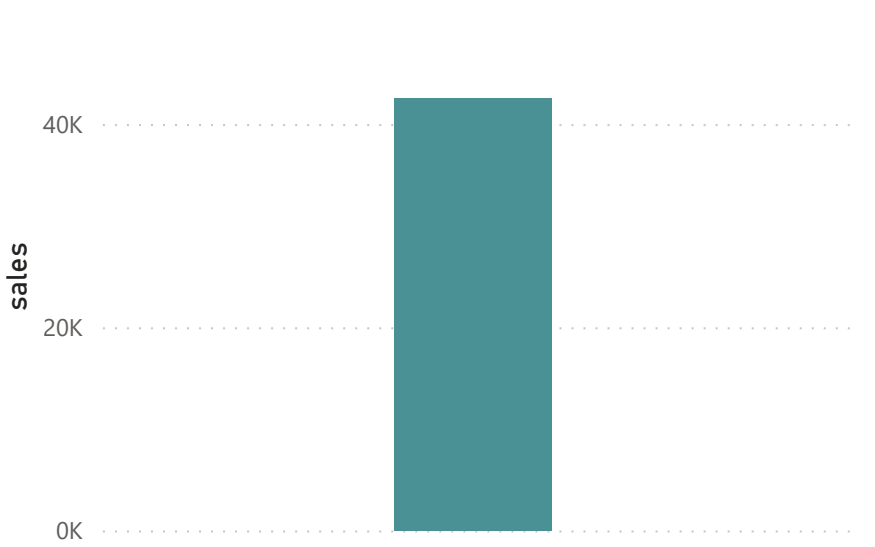
	2738
\$0.01	4
\$0.25	108
\$0.35	8

Total 106264

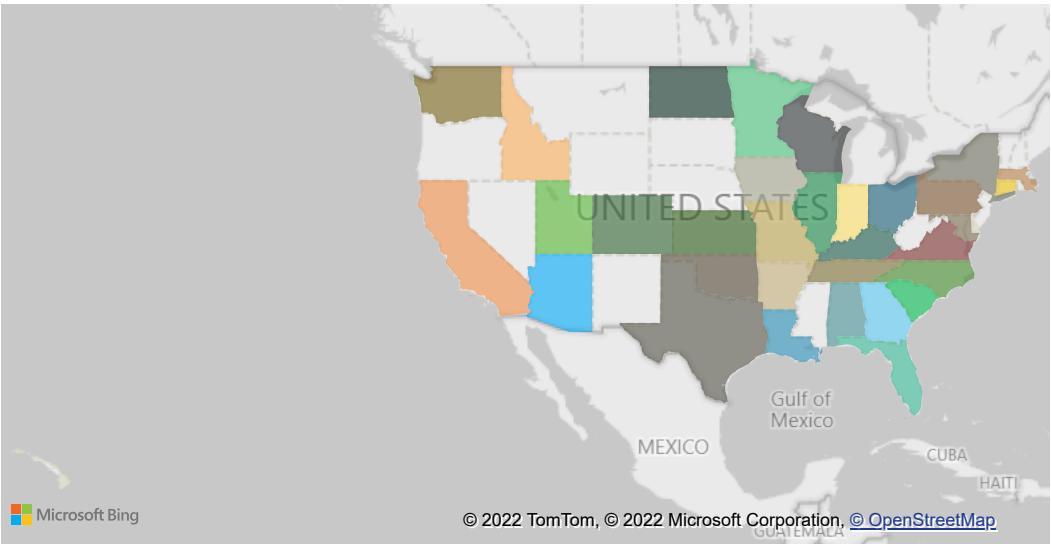
revenue by state



sales

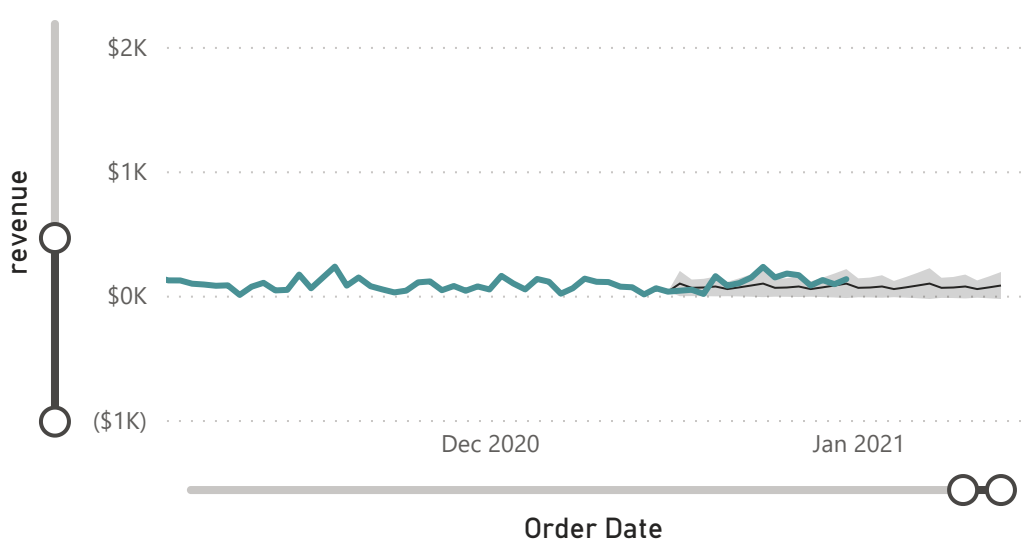


state and state



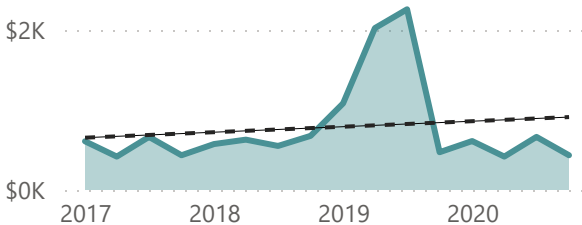
Select a state

revenue by Order Date



White Chocolate Bar (Nestle)

Top Seller Product





Clear filters



Top 3 Products

state



- ☐ Alabama
- ☐ Arizona
- ☐ Arkansas
- ☐ California
- ☐ Colorado
- ☐ Connecticut
- ☐ Delaware
- ☐ District of Columbia

Cost Amount



5140

9961552



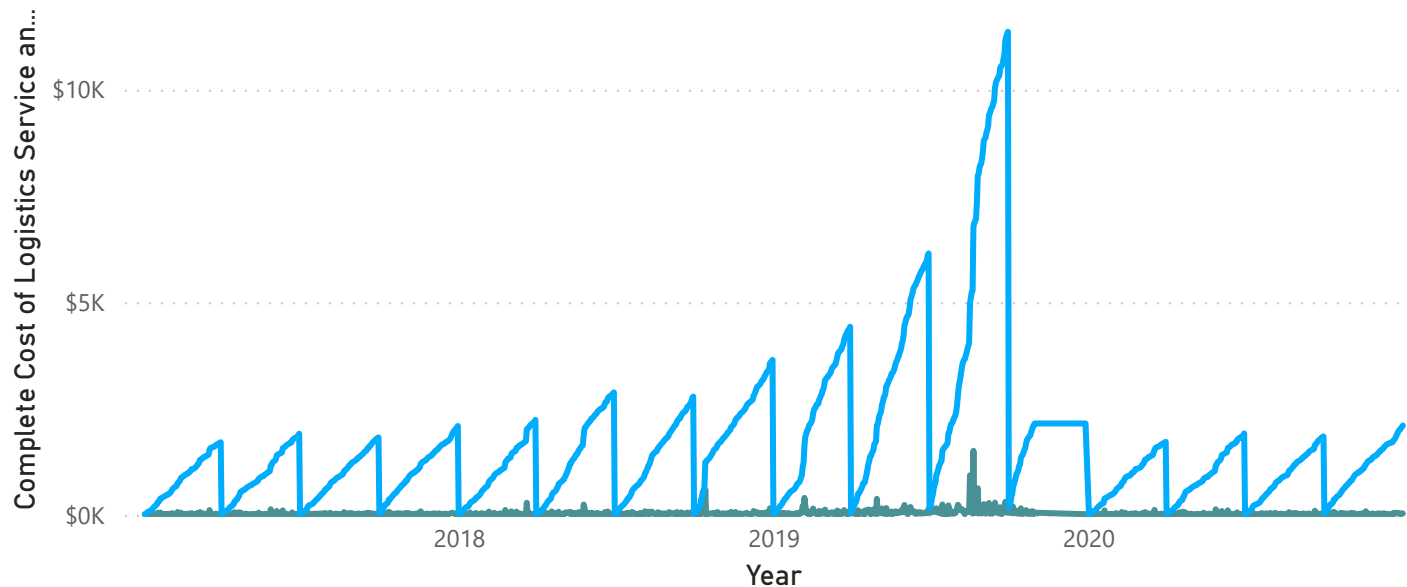
Order Date



- ☐ 1/2/2017
- ☐ 1/3/2017
- ☐ 1/4/2017
- ☐ 1/5/2017
- ☐ 1/6/2017
- ☐ 1/7/2017
- ☐ 1/8/2017
- ☐ 1/9/2017

Complete Cost of Logistics Service and Cost YTD by Year, Quarter, Month and Day

● Complete Cost of Logistics Service ● Cost YTD



New Date Format

- Friday, April 10
- Friday, April 12
- Friday, April 13
- Friday, April 14
- Friday, April 19
- Friday, April 20
- Friday, April 21
- Friday, April 24
- Friday, April 26
- Friday, April 27
- Friday, April 28
- Friday, April 30