

Credit Card Transaction Report

Q4

Q3

Q2

Q1

Week_Start_Date

All

Revenue

55M

Total
Interest

7.8M

Transaction
Amount

44.5M

Transaction Count

655.7K

Silver

Blue

Gold

Platinum

F

M

Card_Category	Sum of Revenue	Sum of Total_Trans_Amt	Sum of Interest_Earned
---------------	----------------	------------------------	------------------------

Blue	4,61,39,397.74	36957875	6495888
------	----------------	----------	---------

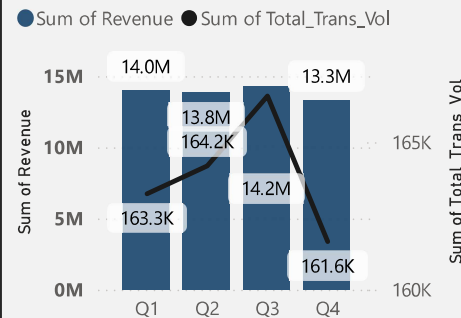
Silver	55,86,332.28	4586746	812081
--------	--------------	---------	--------

Gold	24,54,072.16	2024078	373784
------	--------------	---------	--------

Platinum	11,35,608.05	953314	161629
----------	--------------	--------	--------

Total	5,53,15,410.23	44522013	7843382
--------------	-----------------------	-----------------	----------------

QTR Revenue and total trans count

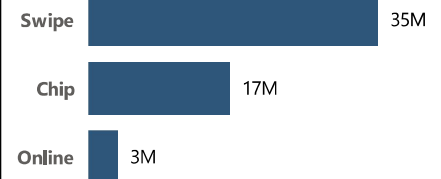


Low

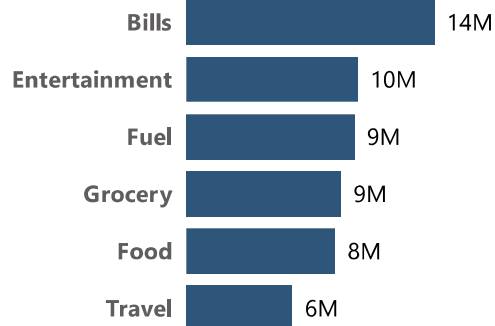
Med

high

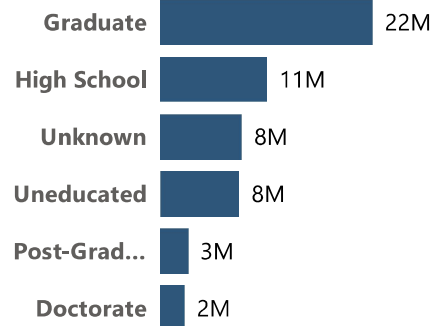
Revenue by Use chip Type



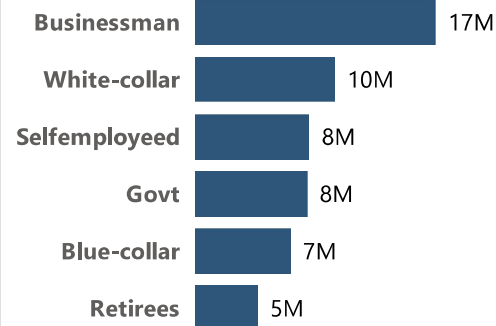
Revenue by Expenditure Type



Revenue by cust_education



Revenue by Cust_job



Revenue by Cards Type

