

# HR Analytics Dashboard

Education Field  
All

Employee Count

1,480

Attrition count

238

Attrition Rate

16.08%

Active Employees

1,242

Avg. Age

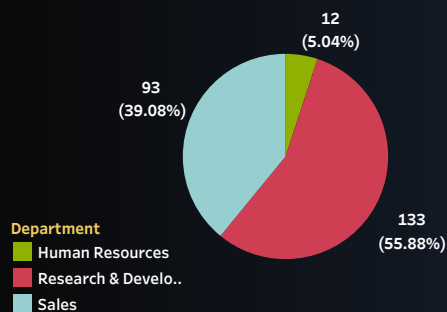
37

Attrition by Gender

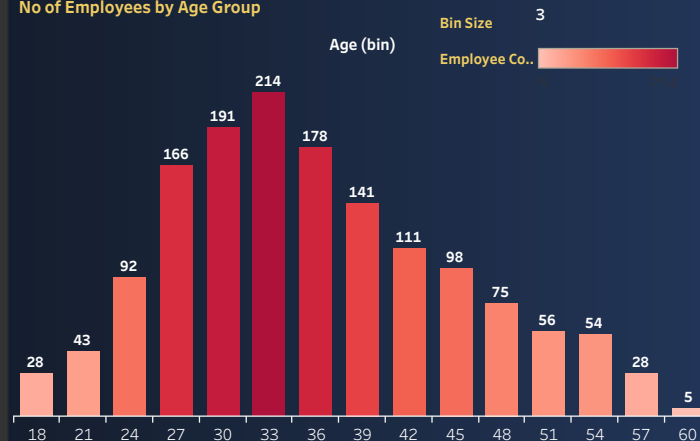
Female 87

Male 151

Department with Attrition




No of Employees by Age Group



Job Satisfaction

Job Role	Job Satisfaction				Grand Total
	1	2	3	4	
Healthcare Representative	27	19	43	43	132
Human Resources	10	16	13	13	52
Laboratory Technician	56	48	76	81	261
Manager	21	21	27	33	102
Manufacturing Director	27	33	49	38	147
Research Director	15	16	27	22	80
Research Scientist	55	53	90	95	293
Sales Executive	70	55	91	113	329
Sales Representative	12	21	28	23	84
Grand Total	293	282	444	461	1,480

Education Field Wise Attrition



Attrition Rate by Gender for Different Age Groups

