

HELIX QUICK COMMERCE SALES DASHBOARD

Qtr 1

Qtr 2

Qtr 3

Qtr 4

All

438K

Sum of Amount

37K

Sum of Profit

5615

Sum of Quantity

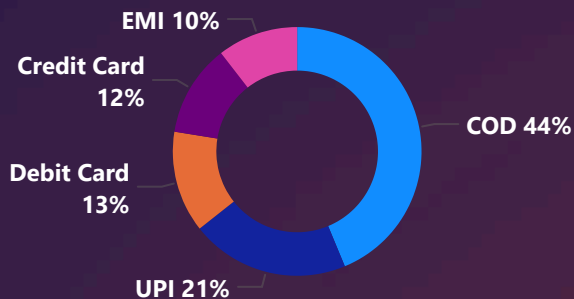
121K

Sum of AOV

Sum of Profit by Sub-Category



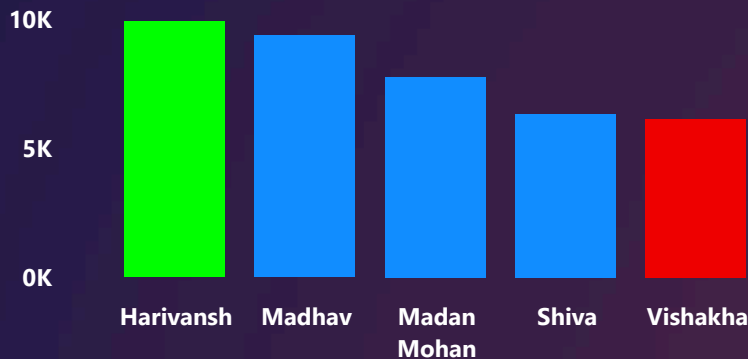
Sum of Quantity by Payment Mode



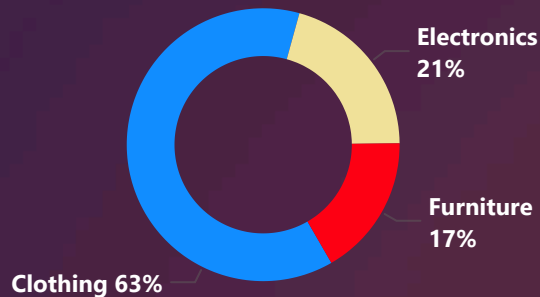
Sum of Amount by State



Sum of Amount by CustomerName



Sum of Quantity by Category



Sum of Profit by Month

