

HelixMart Vendor Performance Dashboard

Total Sales (\$)

441.41M

Total Purchase (\$)

307.34M

Gross Profit (\$)

134.07M


Profit Margin (%)

38.72

Unsold Inventory (\$)

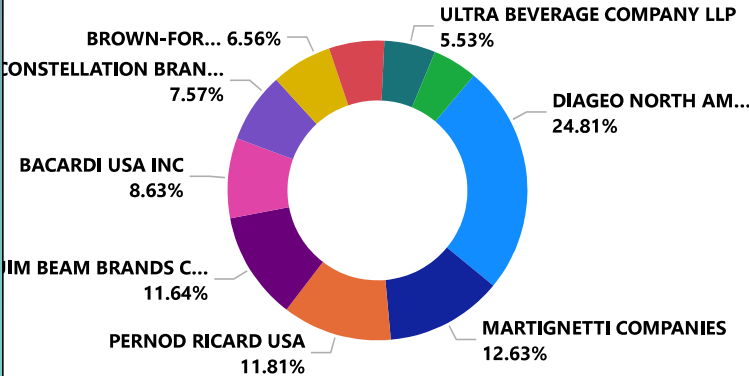
2.71M

Top Vendors by Sales

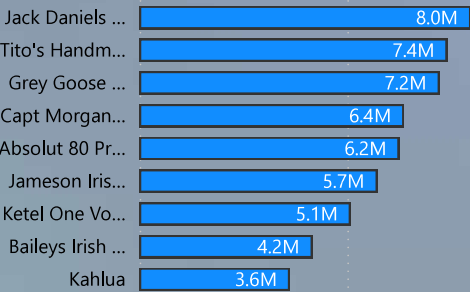


0M 50M

Top 10 Purchase Contribution (%)

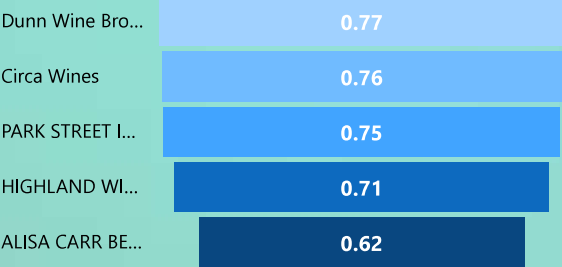


Top Brands by Sales



0M 5M

Sum of AvgStockTurnOver by VendorName



Low Performing Brands

