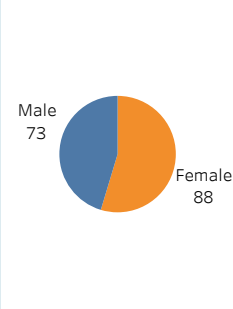
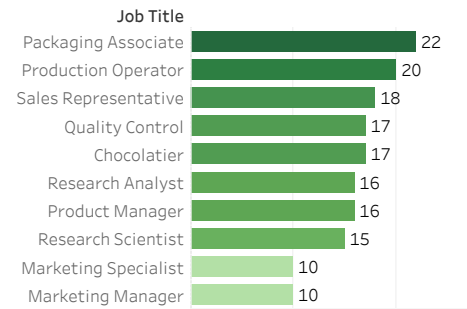
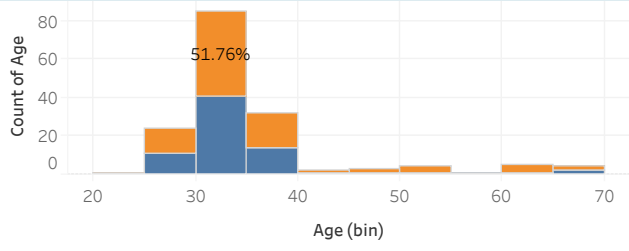


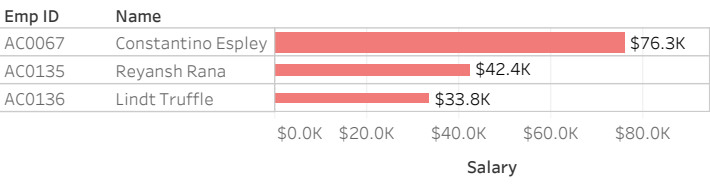
Company HR Dashboard



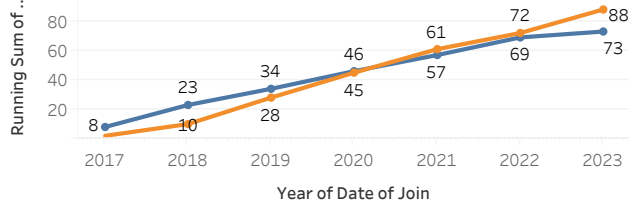
Age Distribution



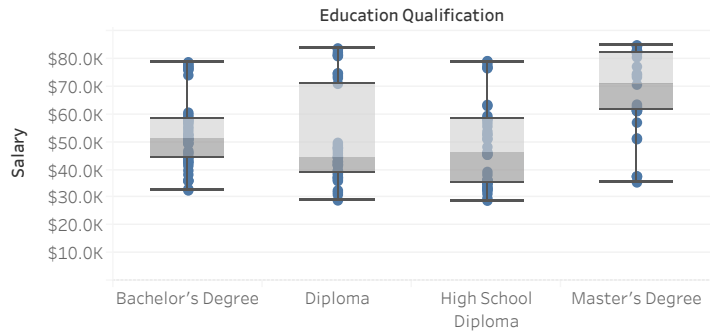
Top Earners By Job



Staff Growth



Qualifications vs. Salary



Leave Balance Analysis

Job Title	Gender			
	Female		Male	
	Avg. Le..	Staff wi..	Avg. Le..	Staff wi..
Chocolatier	13.44	1.00	19.00	4.00
Marketing Manager	20.00	2.00	13.83	0.00
Marketing Specialist	17.57	2.00	15.33	1.00
Packaging Associate	16.67	3.00	19.50	3.00
Product Manager	16.11	1.00	14.14	0.00
Production Operator	16.10	0.00	17.90	2.00
Quality Control	13.22	0.00	17.25	1.00
Research Analyst	15.00	0.00	15.67	2.00
Research Scientist	15.00	1.00	20.75	3.00
Sales Representative	17.60	3.00	16.50	0.00