

Filter By City

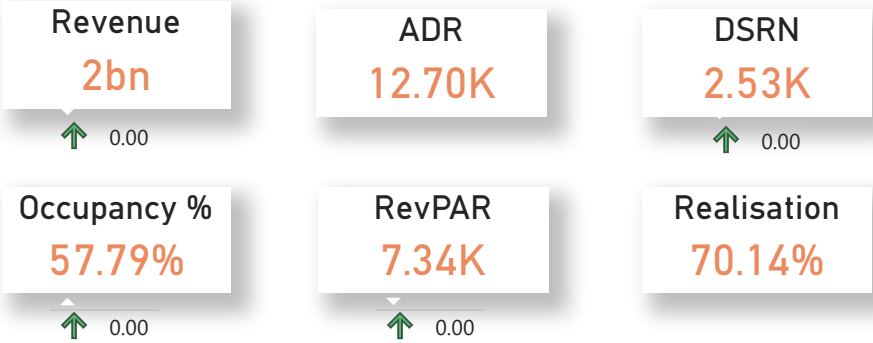
All

Filter By room class

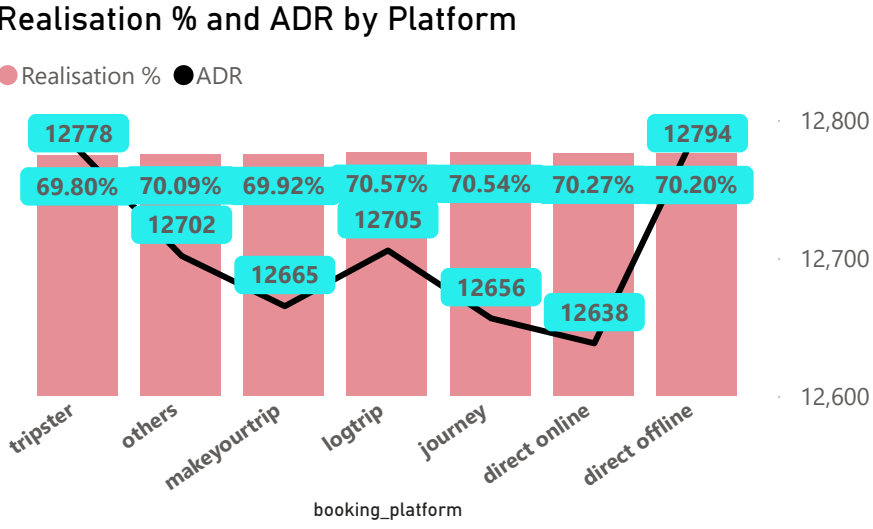
All

Filter By room class

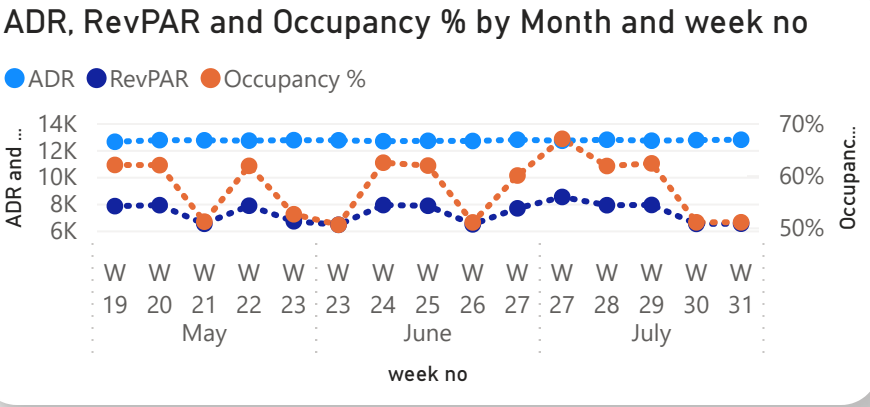
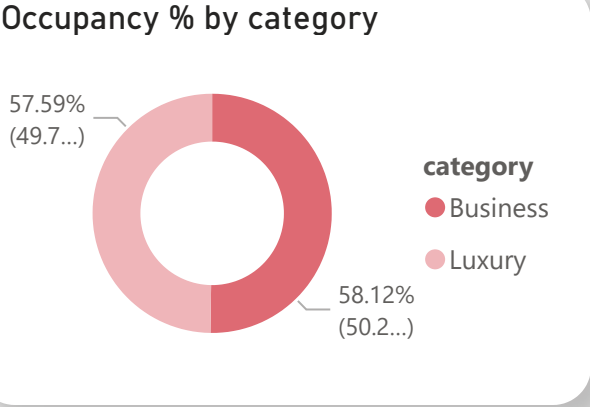
All



Day_type	RevPAR	Occupancy %	ADR	Realisation %
Weekday	7,082.53	55.85%	12,682.41	69.94%
Weekend	7,971.63	62.64%	12,725.49	70.59%
Total	7,336.56	57.79%	12,695.75	70.14%



May 22	Jun 22	Jul 22	W 19	W 20	W 21	W 22	W 23	W 24	W 25	W 26	W 27	W 28	W 29	W 30	W 31
--------	--------	--------	------	------	------	------	------	------	------	------	------	------	------	------	------



property_id	property_name	city	Revenue	RevPAR	Occupancy %	DBRN	DSRN	ADR	DURN	Realisation %	Cancellation %	Average
19561	Atliq Blu	Bangalore	72M	6,774	53.25%	62	117	12,722	43	69.80%	24.64%	
19562	Atliq Bay	Bangalore	81M	9,312	65.66%	63	96	14,183	44	70.47%	24.29%	
19563	Atliq Palace	Bangalore	68M	6,768	53.42%	59	110	12,670	41	69.50%	25.36%	
16558	Atliq Grands	Delhi	36M	7,525	65.81%	34	52	11,436	24	70.01%	25.08%	
16560	Atliq City	Delhi	54M	6,281	53.61%	51	95	11,714	36	71.20%	24.03%	
16561	Atliq Blu	Delhi	57M	8,612	65.66%	48	73	13,115	33	69.85%	25.56%	
16562	Atliq Bay	Delhi	56M	6,254	53.40%	52	98	11,712	36	69.34%	25.24%	
16563	Atliq Palace	Delhi	88M	8,269	66.25%	78	117	12,480	54	70.02%	25.19%	
18558	Atliq Grands	Hyderabad	46M	5,514	53.38%	49	91	10,331	34	69.73%	25.07%	
18559	Atliq Exotica	Hyderabad	47M	4,061	44.57%	57	128	9,111	40	70.57%	24.33%	
18560	Atliq City	Hyderabad	60M	6,068	66.07%	72	109	9,185	51	70.91%	24.13%	
18561	Atliq Blu	Hyderabad	55M	5,679	65.46%	70	107	8,676	49	70.36%	24.27%	
18562	Atliq Bay	Hyderabad	68M	6,216	65.81%	80	121	9,446	56	70.20%	24.68%	
18563	Atliq Palace	Hyderabad	44M	5,014	52.89%	51	97	9,480	36	69.57%	26.00%	
16559	Atliq Exotica	Mumbai	117M	10,629	65.85%	80	121	16,141	56	70.39%	24.63%	
17558	Atliq Grands	Mumbai	74M	7,953	53.60%	55	102	14,839	38	69.91%	25.67%	
17559	Atliq Exotica	Mumbai	93M	10,107	66.09%	67	101	15,293	47	70.81%	24.04%	
17560	Atliq City	Mumbai	87M	7,763	53.07%	65	123	14,629	45	69.51%	25.12%	
Total			1688M	7,337	57.79%	1,461	2,528	12,696	1,025	70.14%	24.84%	

RevPAR - Revenue per available room | DSRN - Daily sellable room nights | ADR - Average Daily Rate | DBRN - Daily Booked Room Nights | DURN - Daily Utilized Room Nights

Revenue by week no and category

category ● Business ● Luxury

