



## Claims

## Individual

## Employers

## Summary

### No of Claims

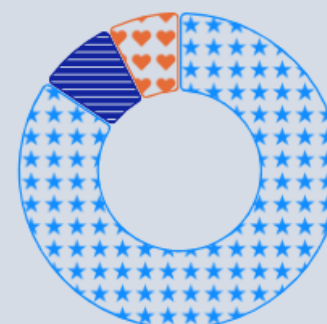
62660

### Registered Claim per Month

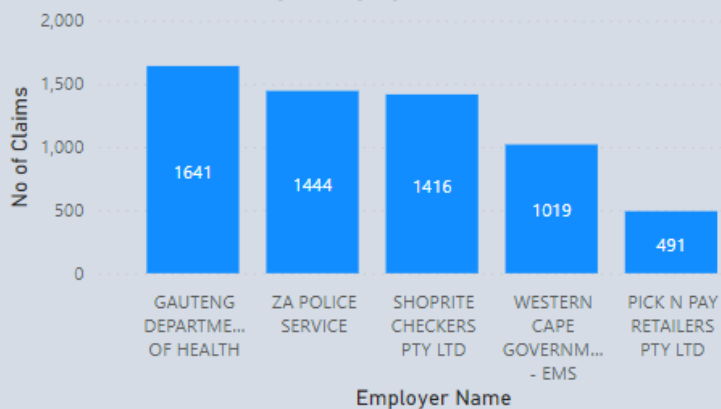


### Overall Status Progress

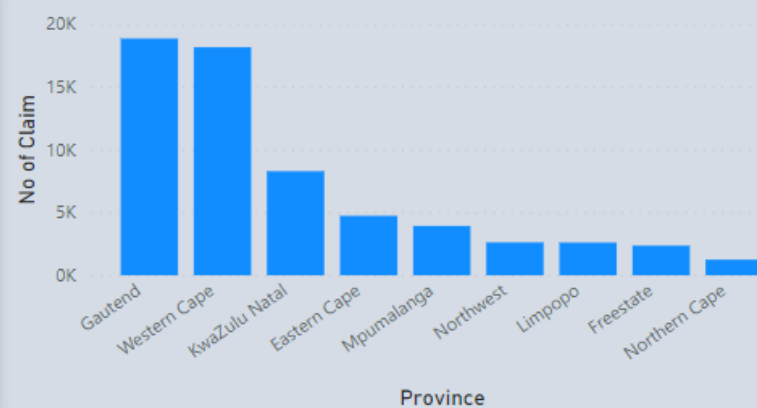
★ Accepted ● Rejected ♥ New Claim



### Top 5 Employer Claimer



### No of Claim Per Provinces



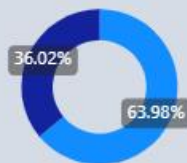


## Claims

### No of Claims

62660

### Claims per Gender



● Male ● Female

### Average days to adjudicate a claim

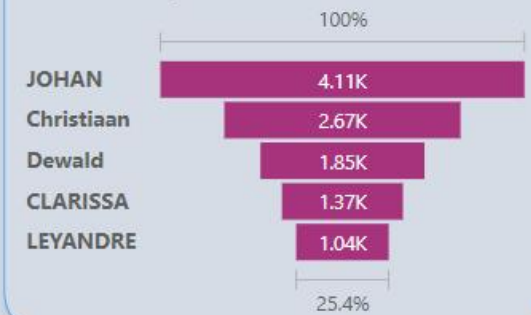
● Target  
● Actual  
● Maximum



### Top 5 Employer Claimer



### Top 5 Claim Creator

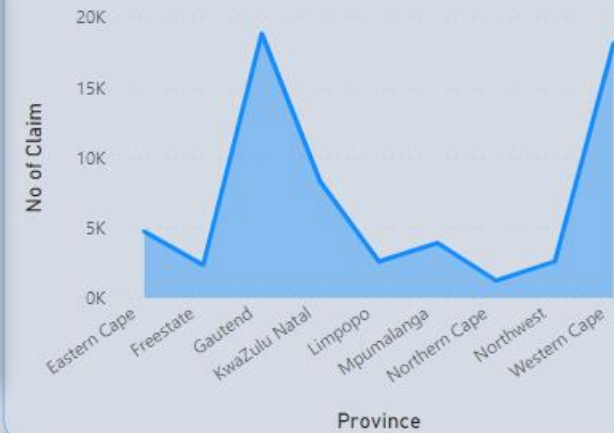


### Overall Status Progress



★ Accepted ● Rejected ♥ New Claim

### No of Claim Per Provinces





## Individual

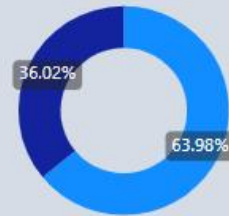


Compensation Fund  
WORKING FOR YOU

### No of Claims

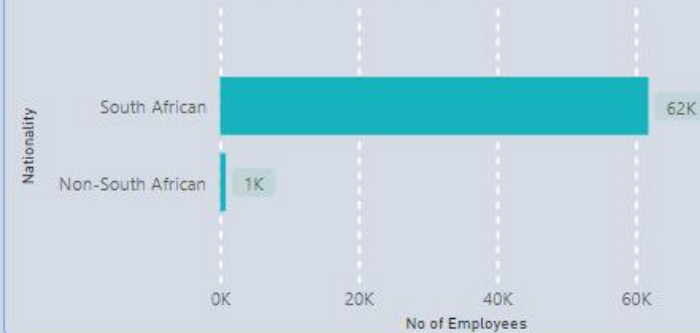
62660

### Claims per Gender

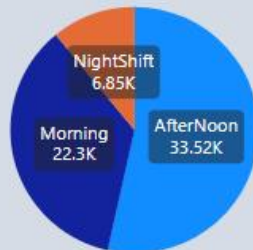


● Male ● Female

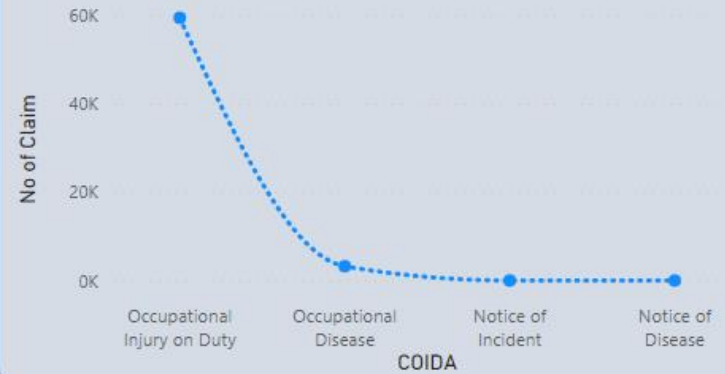
### No of Claim by National Type



### Time of Incident



### No of Claims by COIDA





## Employers

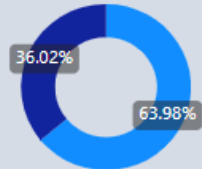


Compensation Fund  
WORKING FOR YOU

### No of Claims

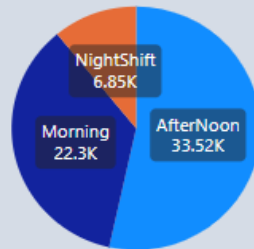
62660

### Claims per Gender



● Male ● Female

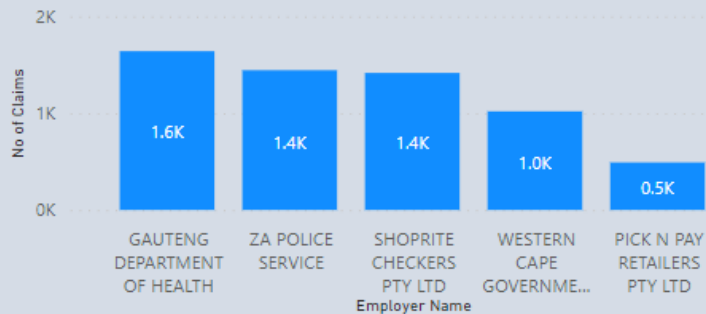
### Time of Incident



### No of Claims by COIDA



### Top 5 Employer Claimer



### No of Claim by National Type

