



Uber Trip Analysis | Overview Analysis

[Download Dashboard](#)

Date

2024-06-01

2024-06-30

City

Wszystkie

103,7 tys.

Total Bookings

\$1,6 mln

Total Booking Value

\$15,0

Avg Booking Value

348,9K miles

Total Trip Distance

3 miles

Avg Trip Distance

16 min

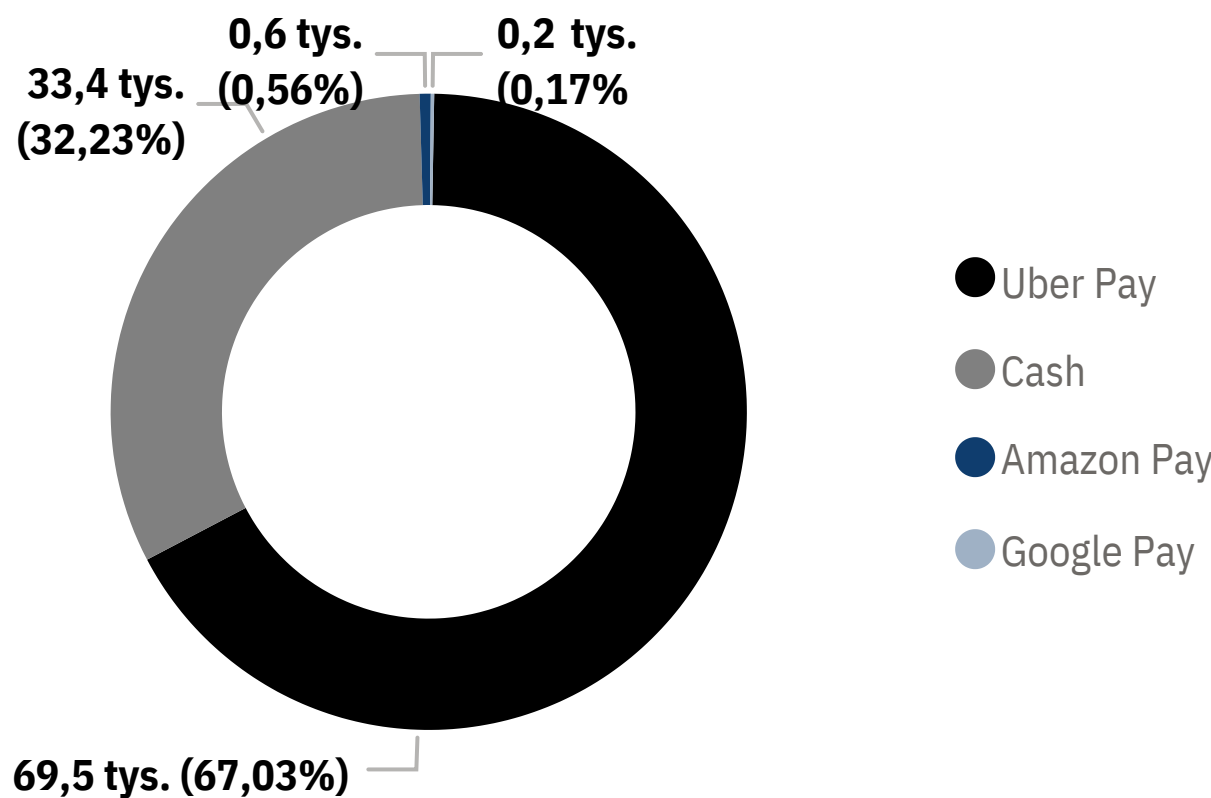
Avg Trip Time

Overview Analysis

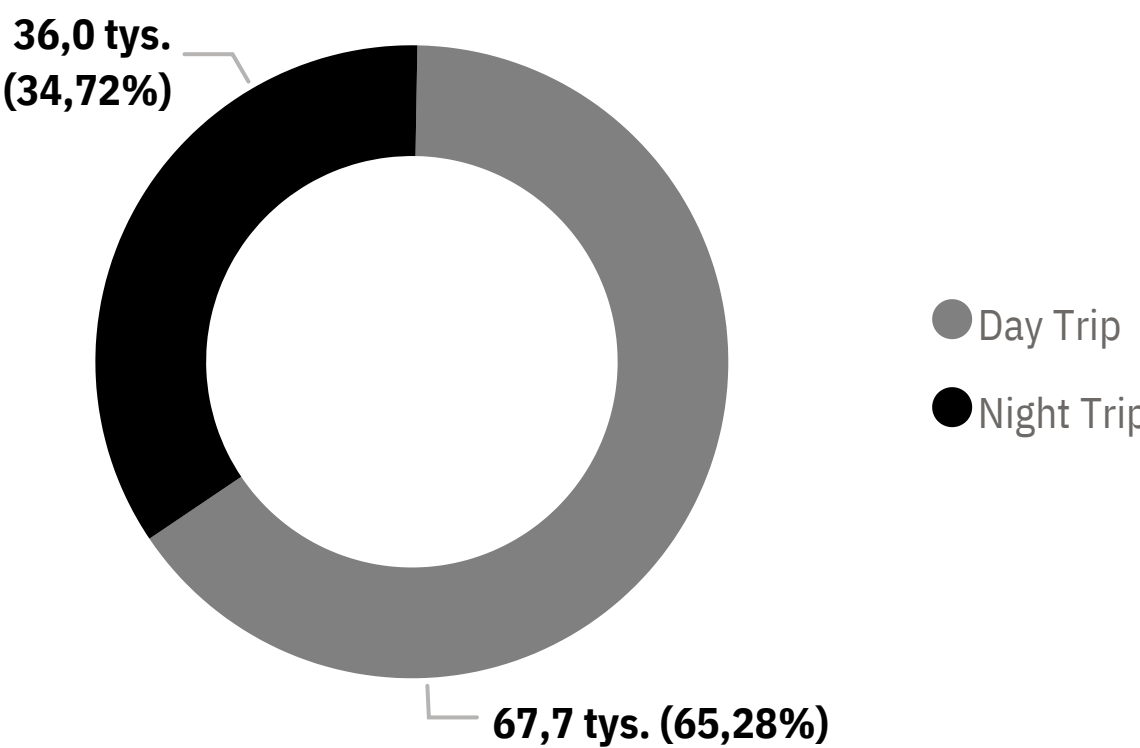
Time Analysis

Details

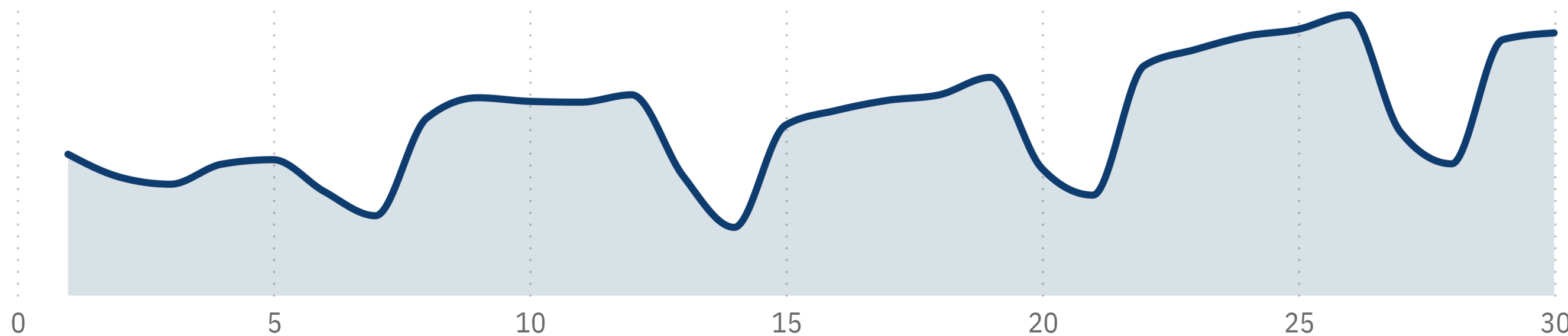
Total Bookings by Payment Type



Total Booking Value by Trip (Day/Night)



Total Bookings by Day



Location Analysis

Most Frequent Pickup Point
Penn Station/Madison Sq West

Most Frequent Dropoff Point
Upper East Side North

Farthest Trip

Pickup: Lower East Side -> Drop-off: Crown Heights North (144,1 miles)

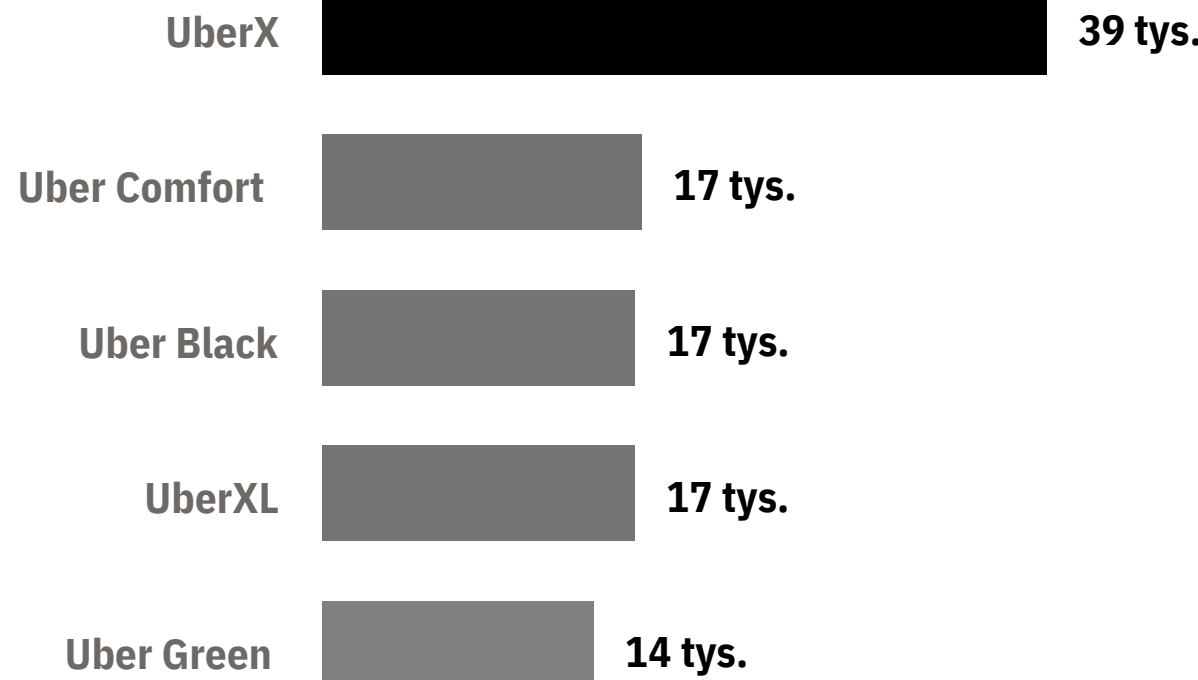
Vehicle Type Analysis

	Vehicle	Total Bookings	Total Booking Value	Avg Booking Value	Total Trip Distance Measure
	☐				
	UberXL	16698	\$249 424	\$15	55 721
	UberX	38744	\$583 880	\$15	131 496
	Uber Green	14498	\$216 181	\$15	48 778
	Uber Comfort	17078	\$253 995	\$15	56 790
	Uber Black	16710	\$250 192	\$15	56 149

TOP 5 Total Bookings by Location



Most Preferred Vehicle for Location Pickup





Uber Trip Analysis | Time Analysis

Date

2024-06-01

2024-06-30

City

Wszystkie

103,7 tys.

Total Bookings

\$1,6 mln

Total Booking Value

\$15,0

Avg Booking Value

348,9K miles

Total Trip Distance

3 miles

Avg Trip Distance

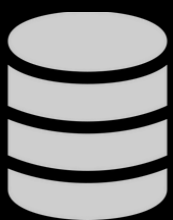
16 min

Avg Trip Time

Overview Analysis

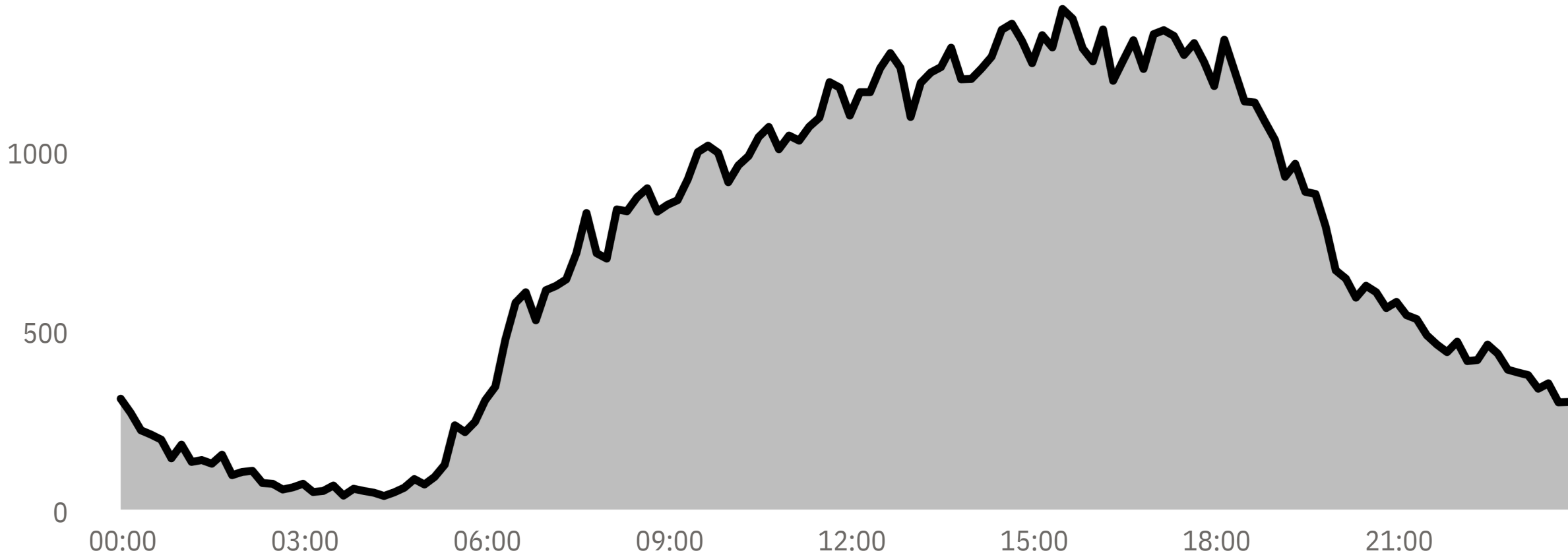
Time Analysis

Details

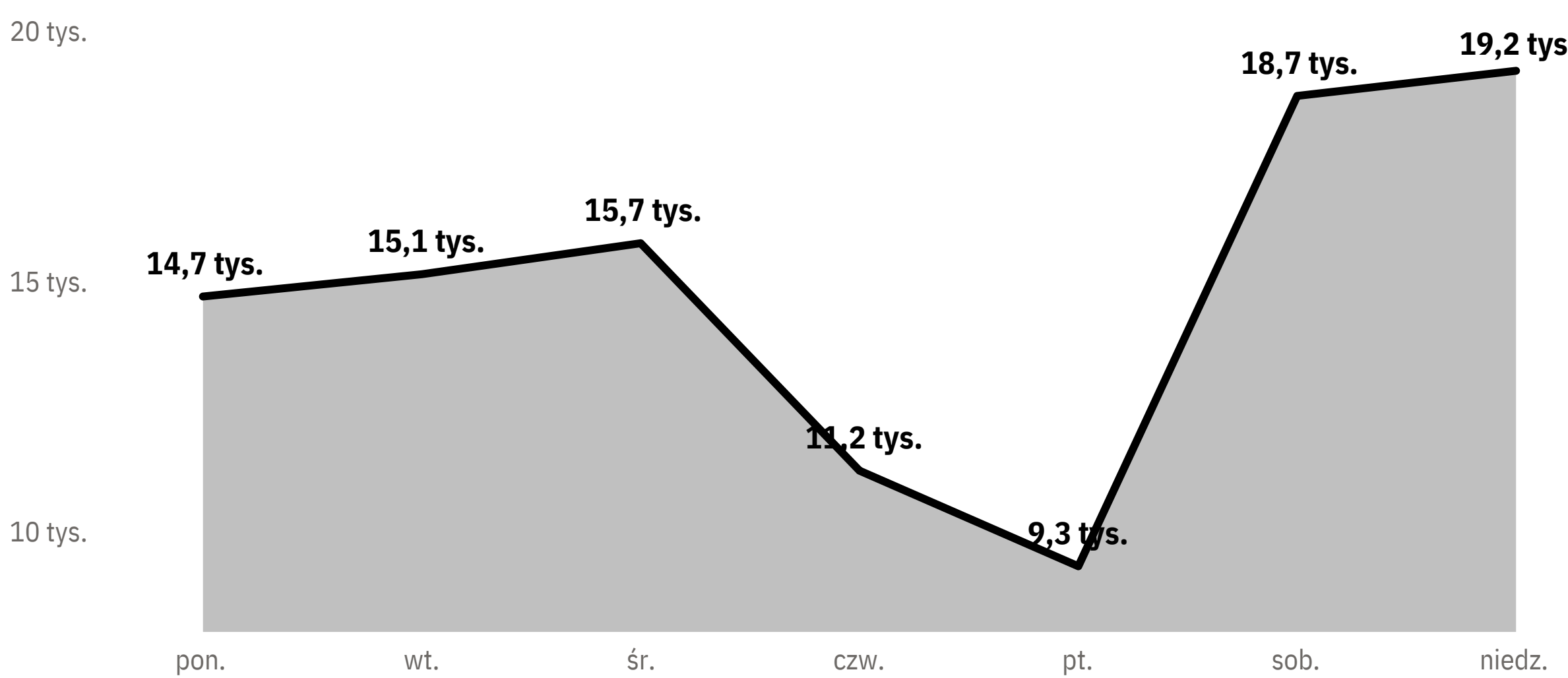


- Total Bookings
- Total Booking Value
- Total Trip Distance

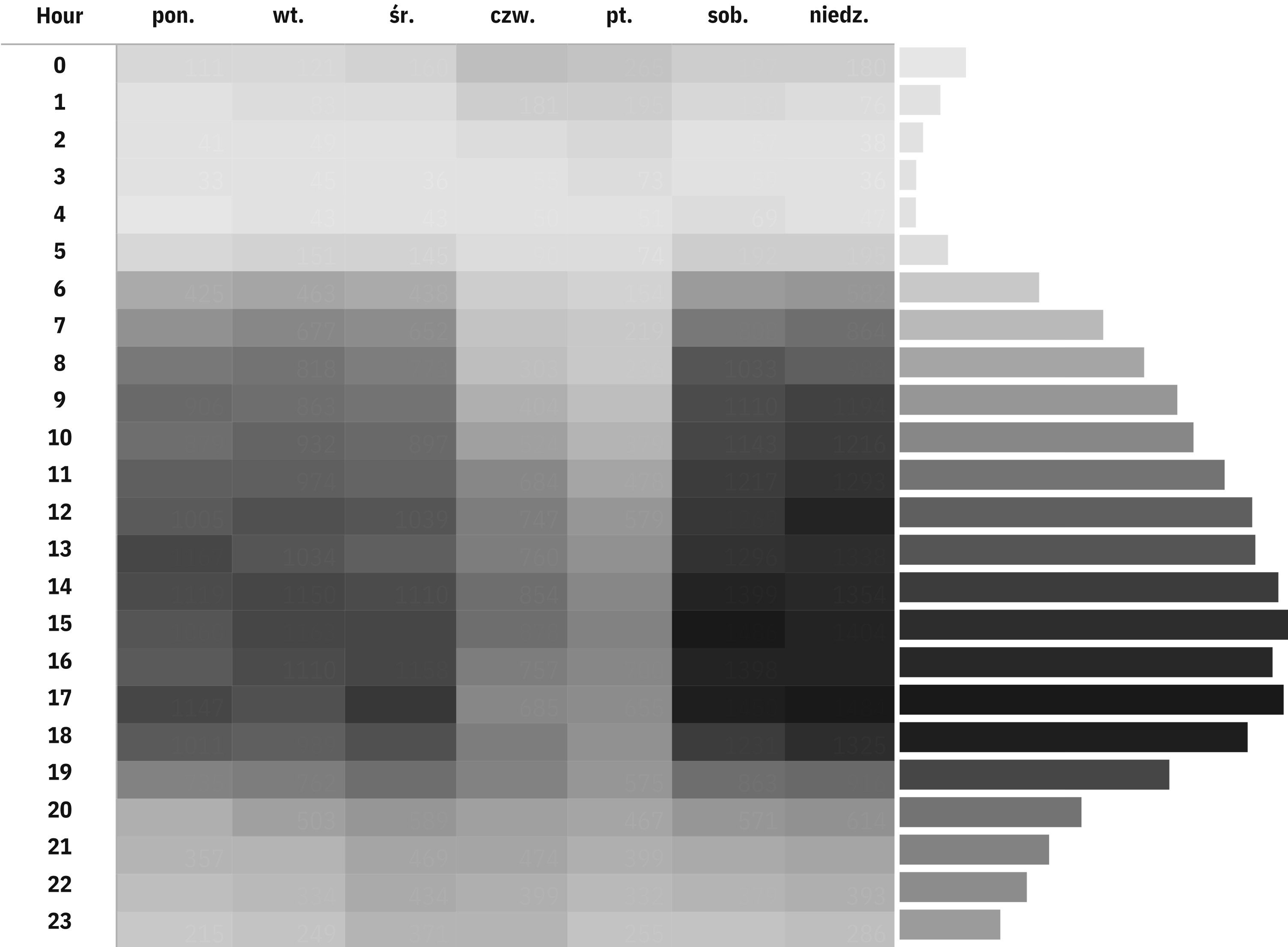
Total Bookings by Pickup Time



Total Bookings by Day Name



Total Bookings by Hour & Day





Uber Trip Analysis | Details

Overview Analysis

Time Analysis

Details



Trip ID	Pickup Hour	Pickup Date	Vehicle UberX	Payment_type	No of Passengers	Trip Distance	Booking Value	Pickup Location East Village	Total Bookings
1	00:42:50	2024-06-01	Uber Black	Uber Pay	1	5,60	\$21,5	Lincoln Square East	1,0
2	00:06:29	2024-06-01	Uber Black	Cash	1	1,72	\$8,0	Sutton Place/Turtle Bay North	1,0
3	00:08:05	2024-06-01	UberX	Cash	1	3,41	\$13,0	Prospect-Lefferts Gardens	1,0
4	00:28:20	2024-06-01	Uber Black	Cash	1	1,81	\$9,0	Garment District	1,0
5	00:38:05	2024-06-01	UberX	Cash	1	1,89	\$8,0	Central Harlem	1,0
6	00:06:00	2024-06-01	UberX	Cash	6	3,29	\$14,0	Lincoln Square East	1,0
7	00:40:41	2024-06-01	Uber Comfort	Cash	2	2,05	\$8,5	Clinton East	1,0
8	00:32:01	2024-06-01	Uber Green	Cash	2	3,54	\$12,5	Clinton East	1,0
9	00:20:27	2024-06-01	UberX	Cash	1	1,10	\$5,5	Lenox Hill East	1,0
10	00:54:40	2024-06-01	UberXL	Uber Pay	2	1,90	\$11,6	Clinton East	1,0
11	00:18:51	2024-06-01	Uber Comfort	Uber Pay	1	6,66	\$28,5	Kips Bay	1,0
12	00:17:18	2024-06-01	Uber Green	Uber Pay	2	13,12	\$36,5	JFK Airport	1,0
13	00:00:31	2024-06-01	UberXL	Cash	1	12,59	\$37,0	Clinton East	1,0
14	00:21:51	2024-06-01	UberX	Cash	1	1,10	\$5,5	Morningside Heights	1,0
15	00:29:31	2024-06-01	Uber Black	Cash	1	9,00	\$27,0	Kips Bay	1,0
16	00:46:55	2024-06-01	UberXL	Uber Pay	1	2,12	\$10,4	Midtown North	1,0
17	00:46:26	2024-06-01	Uber Comfort	Uber Pay	1	3,00	\$13,0	Greenwich Village South	1,0
18	00:14:47	2024-06-01	UberXL	Uber Pay	1	3,10	\$14,6	East Williamsburg	1,0
19	00:42:52	2024-06-01	Uber Green	Uber Pay	1	5,63	\$21,3	Clinton East	1,0
20	00:20:49	2024-06-01	Uber Comfort	Uber Pay	1	1,53	\$8,6	Fort Greene	1,0
21	00:44:00	2024-06-01	UberXL	Cash	1	1,70	\$8,5	Penn Station/Madison Sq West	1,0
22	00:04:52	2024-06-01	Uber Comfort	Uber Pay	1	5,80	\$25,5	Penn Station/Madison Sq West	1,0
23	00:50:26	2024-06-01	Uber Comfort	Uber Pay	1	2,50	\$10,5	Clinton East	1,0
24	00:03:50	2024-06-01	UberX	Uber Pay	1	4,59	\$21,2	East Village	1,0
26	00:02:46	2024-06-01	Uber Green	Cash	1	1,08	\$7,0	Clinton East	1,0
27	00:11:35	2024-06-01	UberX	Cash	1	1,90	\$7,0	Kips Bay	1,0
28	00:42:11	2024-06-01	UberXL	Uber Pay	1	8,18	\$33,2	Kips Bay	1,0
29	00:23:24	2024-06-01		Uber Pay	1	6,54	\$23,5		1,0
Suma					146478	348 933,81	\$1 553 672,8		103728,0