



Data Analyst Sample Financials

Sales Report

Selecione a data

01/09/2013

01/12/2014



10,88 Mi

Soma de Sales

107,88 Mil

Soma de Units Sold

692,36 Mil

Soma de Discounts

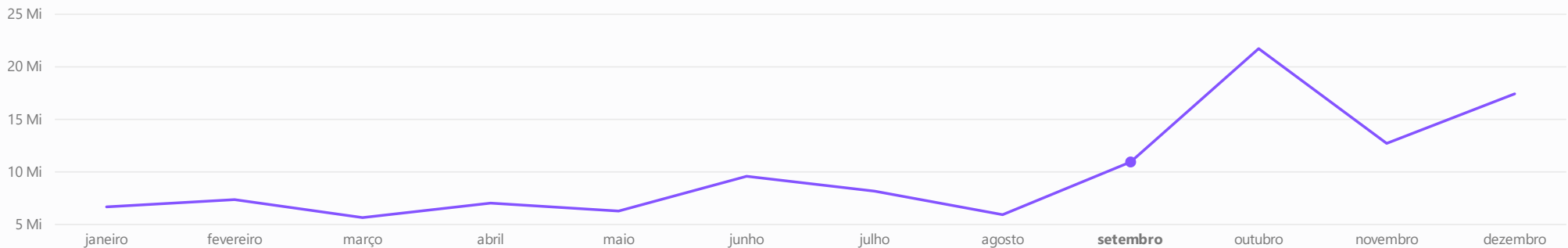
11,58 Mi

Soma de Gross Sales

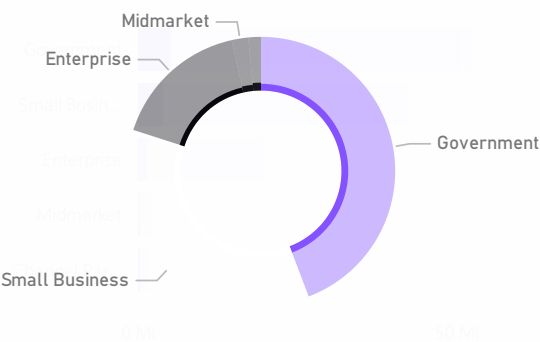
9,10 Mi

Soma de COGS

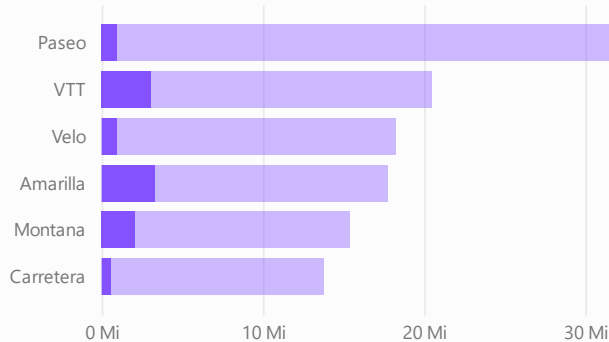
Soma de Sales por Mês




Soma de Sales por Segment



Soma de Sales por Product



Soma de Sales por Country





Data Analyst Sample Financials

Report do Lucro Detalhado

Trimestre

Qtr 1

Qtr 3

Qtr 2

Qtr 4

Ano

2013

Country

Soma de Profit
16.893.702,26

2013

3.878.464,51

2014

13.015.237,75

Canada
803.671,78

France
811.332,17

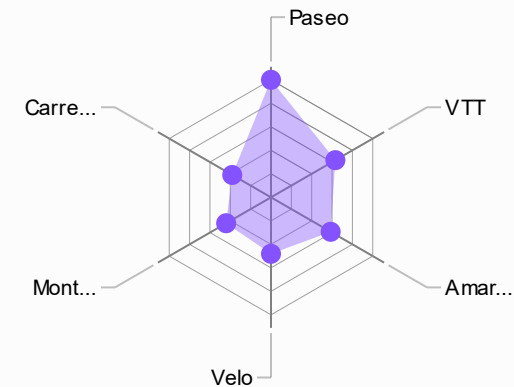
Germany
1.118.219,47

Mexico
592.670,26

United States of America
552.570,83

Soma de Profit por Product

Axis ● Soma de Profit



Soma de Profit por Segment

Government

Channel... M...

Soma de Profit por Trimestre

● Aumentar ● Diminuir ● Total

