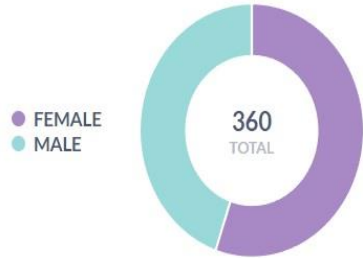
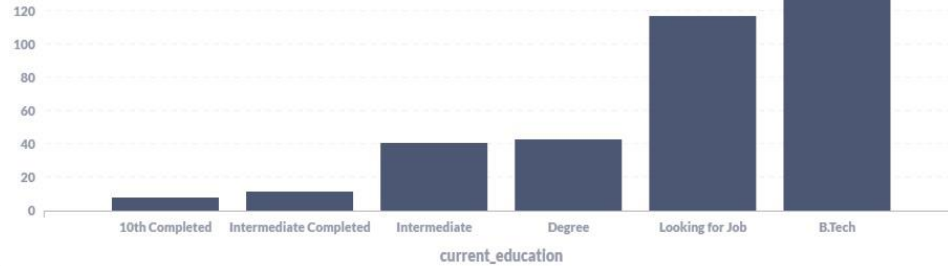


Dashboard

Distribuição de Gênero



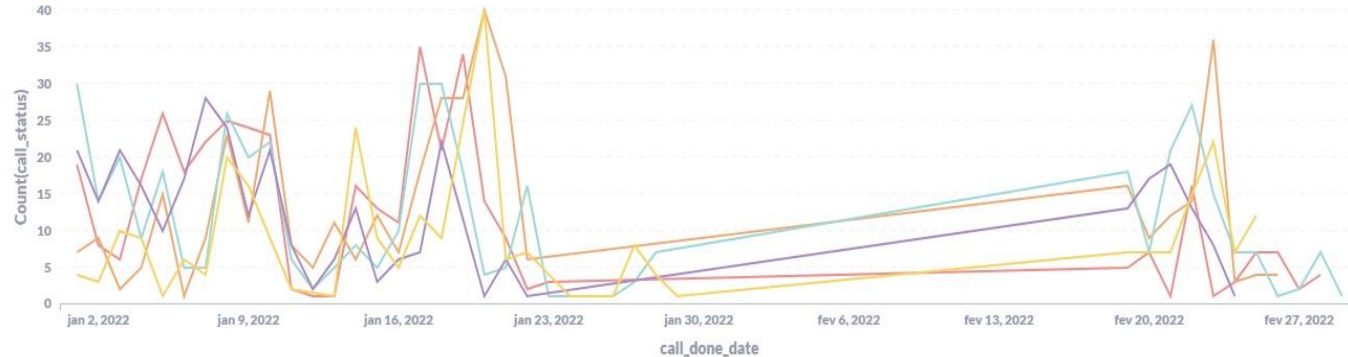
Quantidade de leads por grau de escolaridade



22
Média de Idade

Quantidade de ligações atendidas por plataforma

● email marketing ● SEO ● social media ● user referrals ● website



Médias de Watched

language	porcentagem
Telugu	0.76
Hindi	0.69
English	0.82

Gráfico 1 - (coloque o nome usado)

```
select count(gender) as Total, gender from  
leads_basic_details  
group by gender
```

Gráfico 2 - (coloque o nome usado)

```
select avg(age) as "medida de idade" from  
leads_basic_details
```

Gráfico 3 - (coloque o nome usado)

```
select current_education, count(lead_id) as  
Quantidade from leads_basic_details  
group by current_education  
order by count(lead_id) asc
```

Gráfico 4 - (coloque o nome usado)

```
select language, avg(watched_percentage)  
as porcentagem from  
leads_demo_watched_details  
where watched_percentage > 0.5  
group by language
```

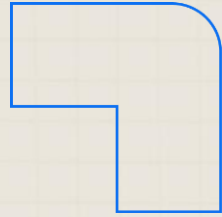



Gráfico 5 - (coloque o nome usado)

```
select lead_gen_source, Count(call_status),  
call_done_date from leads_basic_details  
left join leads_interaction_details on  
leads_basic_details.lead_id =  
leads_interaction_details.lead_id  
where call_status = "successful"  
group by call_done_date, lead_gen_source  
order by call_done_date asc
```