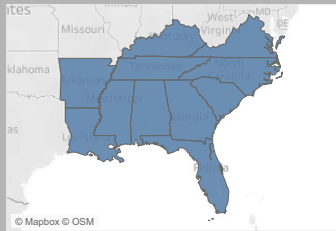


Sales Comparison by Regions

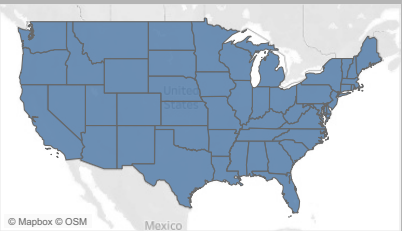
Primary Re.. South

First date of Sale : 1/6/2014
Total Customers : 512
Average Sales per Order : 476.5
Total Sales : 391,722
Total Products Sold : 1,057
Total Orders : 822

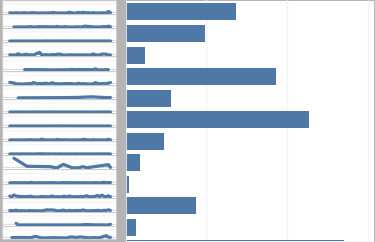


Secondary .. East

First date of Sale : 1/3/2014
Total Customers : 793
Average Sales per Order : 458.6
Total Sales : 2,297,201
Total Products Sold : 1,862
Total Orders : 5,009



Sub-Catego...	Min. Sa..	Max. S..	Sales
Accessories	2	2,250	27,277
Appliances	5	2,105	19,525
Art	1	266	4,656
Binders	1	6,355	37,030
Bookcases	62	1,629	10,899
Chairs	34	2,804	45,176
Copiers	480	3,000	9,300
Envelopes	3	311	3,346
Fasteners	2	55	503
Furnishings	3	1,197	17,307
Labels	3	492	2,353
Machines	33	22,638	53,891
Paper	3	629	14,151
Phones	8	4,368	58,304
Storage	4	1,802	35,768
Supplies	3	4,164	8,319
Tables	80	4,298	43,916



Sub-Catego..	Min. Sa..	Max. S..	Sales
Accessories	2	2,250	27,277
Appliances	5	2,105	19,525
Art	1	266	4,656
Binders	1	6,355	37,030
Bookcases	62	1,629	10,899
Chairs	34	2,804	45,176
Copiers	480	3,000	9,300
Envelopes	3	311	3,346
Fasteners	2	55	503
Furnishings	3	1,197	17,307
Labels	3	492	2,353
Machines	33	22,638	53,891
Paper	3	629	14,151
Phones	8	4,368	58,304
Storage	4	1,802	35,768
Supplies	3	4,164	8,319
Tables	80	4,298	43,916

