

# blinkit

India's Last Minute App

## Filter Panel

Outlet Location Ty... ▾

All ▾

Outlet Size ▾

All ▾

Item Type ▾

All ▾

\$1.20M

TOTAL SALES



\$141

AVG SALES



8523

NO OF ITEMS



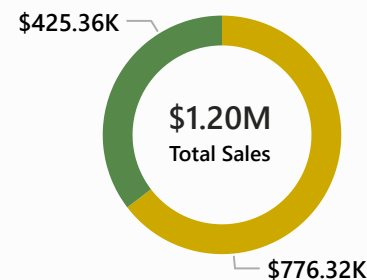
3.9

AVG RATING



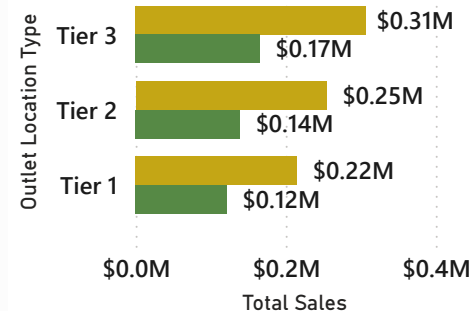
## Fat Content

● Low Fat ● Regular

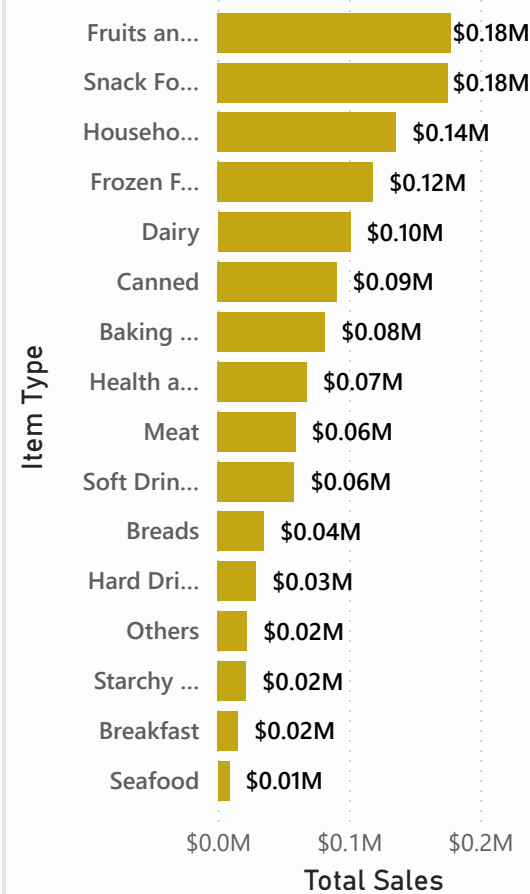


## FAT CONTENT BY OUTLET

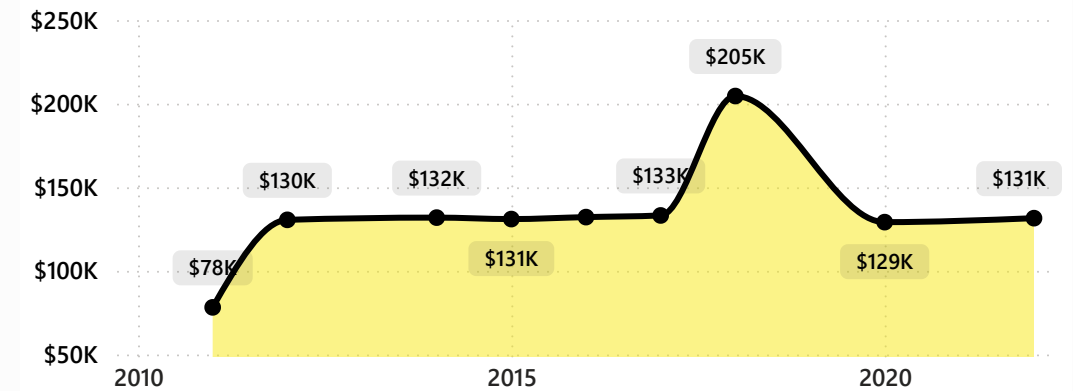
● Low Fat ● Regular



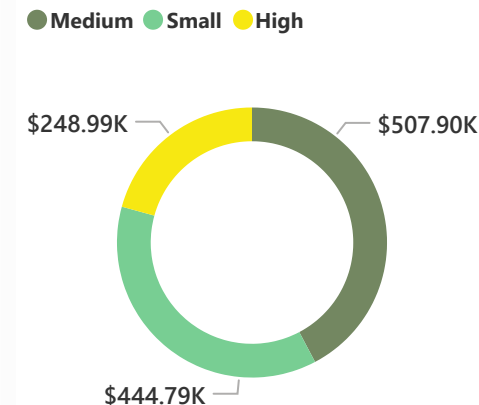
## ITEM TYPE



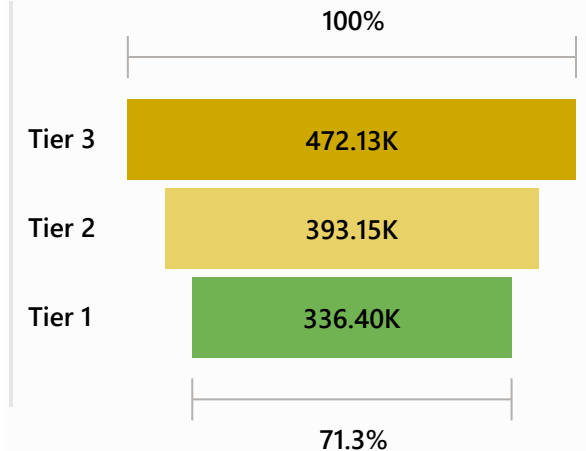
## OUTLET ESTABLISHMENT



## OUTLET SIZE



## OUTLET LOCATION



## Metrics By Outlet Type

Outlet Type	Total Sales	Avg Sales	Avg Rating	No of Items
Grocery Store	\$151.94K	\$140.3	3.9	1083
Supermarket Type1	\$787.55K	\$141.2	3.9	5577
Supermarket Type2	\$131.48K	\$141.7	3.9	928
Supermarket Type3	\$130.71K	\$139.8	3.9	935