

Total\_Revenue

3,75,524

Total\_Profit

74,268

Unique\_Customers

2551

Total\_Orders

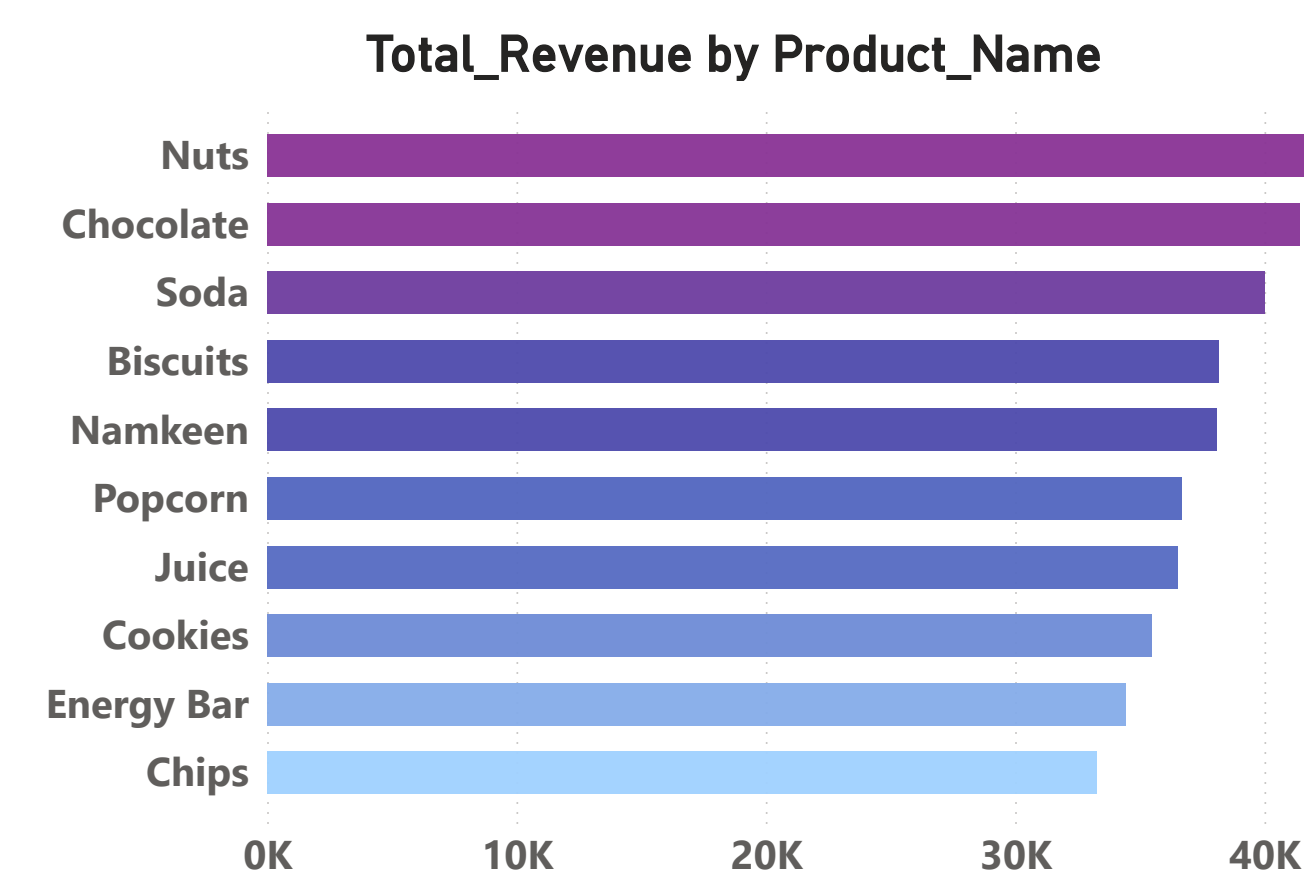
3000

Most\_Ordered\_Snack

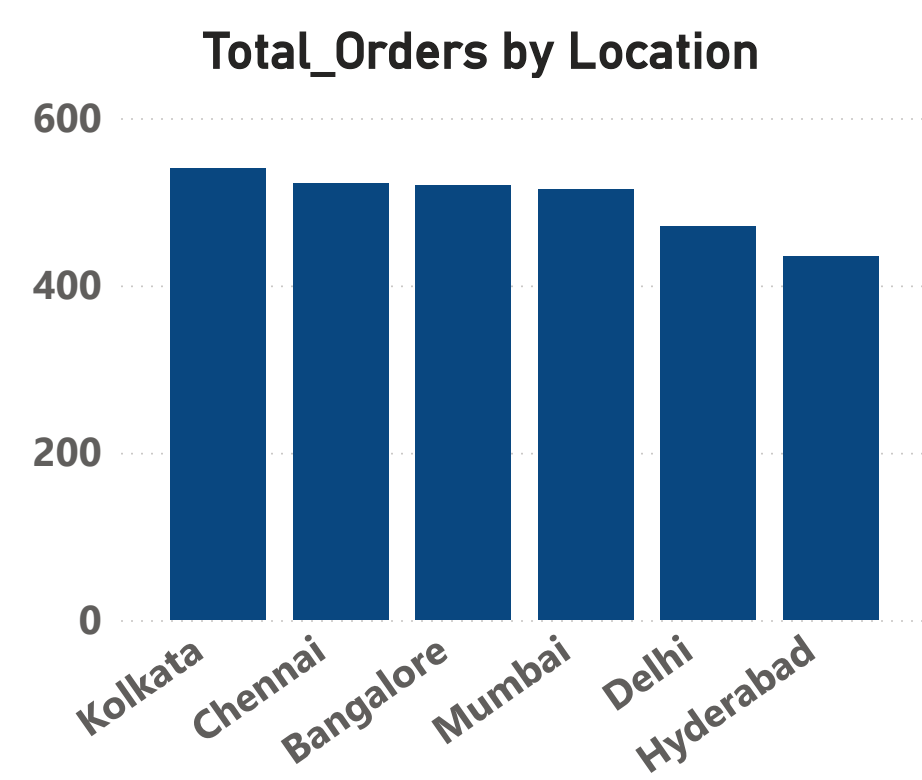
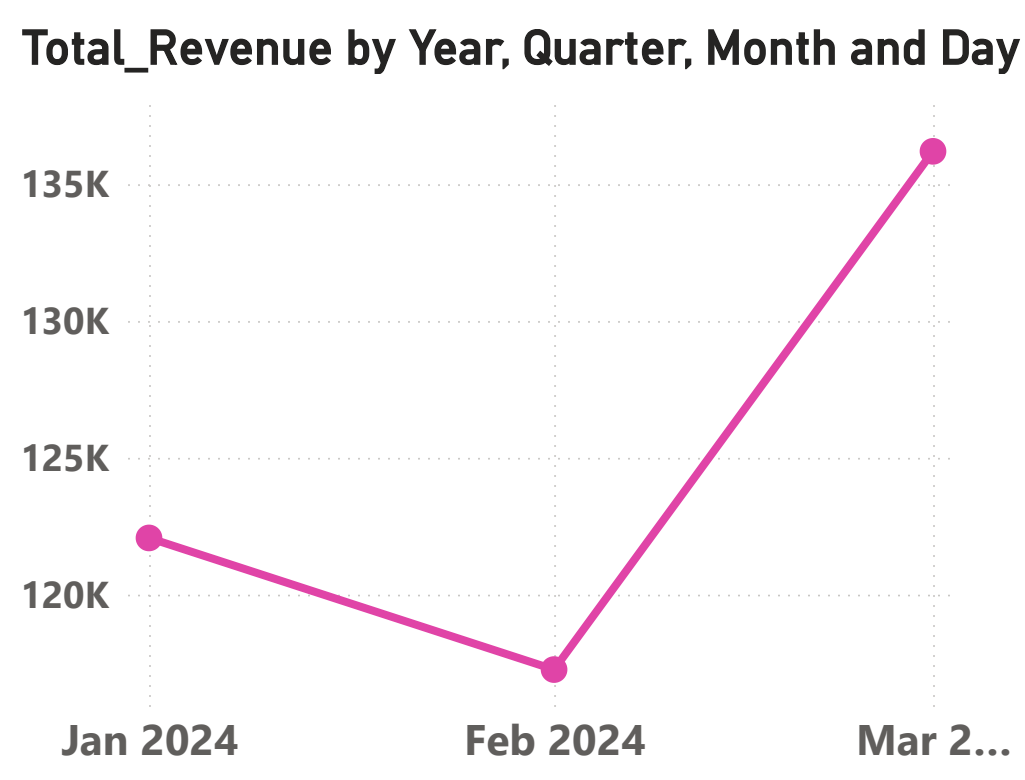
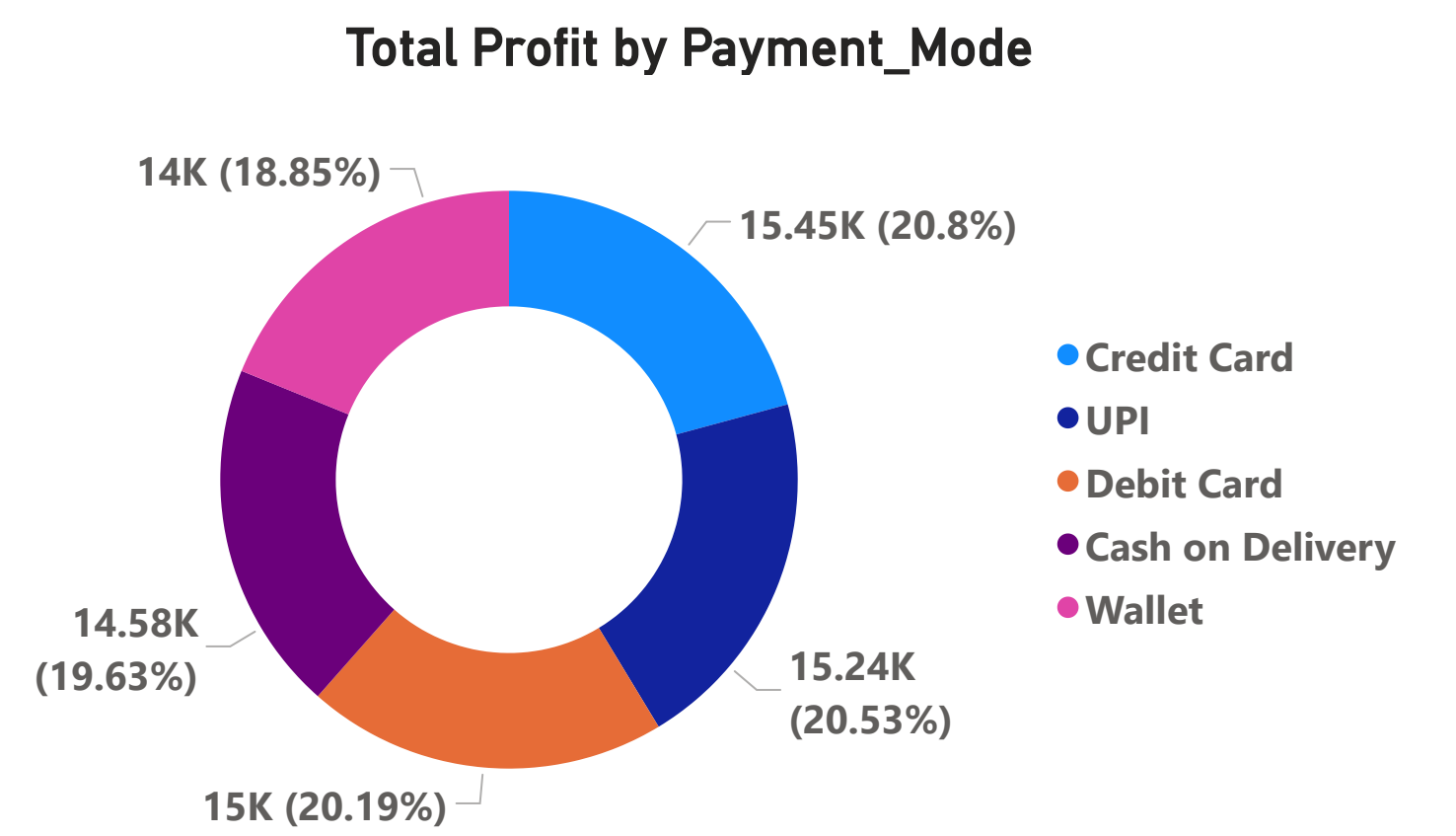
Nuts

Least\_Ordered\_Snack

Chips



Customer_Name	Total_Revenue
Customer_1641	886.38
Customer_1085	803.52
Customer_1824	670.58
Customer_306	610.41
Customer_464	609.52
Customer_697	590.40
Customer_960	536.21
Customer_1141	530.93
Customer_1559	527.79
Customer_593	527.73



Product_Name	Bangalore	Chennai	Delhi	Hyderabad	Kolkata	Mumbai	Total
Nuts	6,960.57	9,627.63	6,299.84	5,332.06	6,401.83	6,933.98	41,555.91
Chocolate	7,622.41	6,534.97	6,482.52	5,301.84	6,728.79	8,739.19	41,409.72
Soda	7,068.89	8,230.63	8,333.02	4,700.98	5,085.76	6,583.35	40,002.63
Biscuits	5,285.26	5,127.36	7,372.86	4,910.43	9,356.56	6,116.82	38,169.29
Namkeen	8,276.01	7,435.42	5,932.81	4,666.68	5,367.45	6,400.01	38,078.38
Popcorn	6,115.34	7,006.20	4,239.28	5,522.07	6,375.30	7,402.46	36,660.65
Juice	6,410.79	7,313.75	5,303.80	4,366.50	7,245.32	5,858.12	36,498.28
Cookies	7,568.37	5,222.05	5,784.45	5,720.55	5,124.18	6,038.79	35,458.39
Energy Bar	4,275.15	6,736.48	5,220.50	4,704.91	7,056.03	6,443.20	34,436.27
Chips	4,681.39	5,645.68	4,461.55	5,834.46	7,773.42	4,858.10	33,254.60
Total	64,264.18	68,880.17	59,430.63	51,060.48	66,514.64	65,374.02	3,75,524.12