

[Dashboard](#) / [Courses](#) / [2021-2022 ODD](#) / [19CS414](#) / [CIA-III EXAMINATION](#) / [CIA-III PART B AND C QUESTIONS](#)

Information

Answer All Questions

Information

6.(A)

Question **1**

Not yet answered

Marked out of 13.00

How does a job scheduler work in Android with an example?



A ▼

B

I



Information

(OR)

Information

6.(B)

Question **2**

Not yet answered

Marked out of 13.00

(i)State threads in android with examples.(8)

(ii)Discuss theUI thread in android studio.(5)

↓

A ▾

B

I

☰

☰
1
2
3

☰

☰

🔗

↺

😊

🖼️

Information













7.(A)

Question **3**

Not yet answered

Marked out of 13.00

How to Open Camera Through Intent and Display Captured Image in Android with suitable code?



Information

(OR)

Information

7.(B)

Question **4**

Not yet answered

Marked out of 13.00

Demonstrate about how to Create and Manage Notification Channels in Android Studio.

↓

A ▾

B

I

☰

☰
1
2
3

☰

☰

🔗

🔄

😊

🖼️

Information

8.(A)

Question **5**

Not yet answered

Marked out of 14.00

Demonstrate about how to create a thread in android and to create the edittext and textview widgets. When a user enters some text into edittext, it is going to wait till 5000ms and update textview.

↓

A ▾

B

I

☰

☰
1
2
3

☰

☰

🔗

🔄

😊

🖼️

Information

(OR)

Information

8.(B)

Question **6**

Not yet answered

Marked out of 14.00

(i)How to start a background thread in android.(8)

(ii)How to create a threads in android.(7)



A ▼

B

I



◀ CIA-III PART-A

Jump to...

[CIA-III PART B AND C ANSWER SCRIPT](#) ▶