

# The Covid Story

48,023,581  
Total Cases (per 1M)

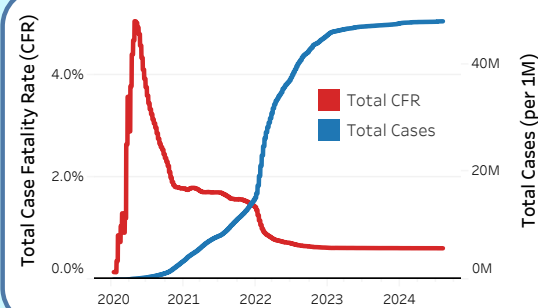
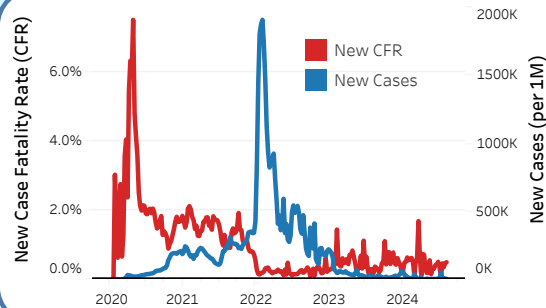
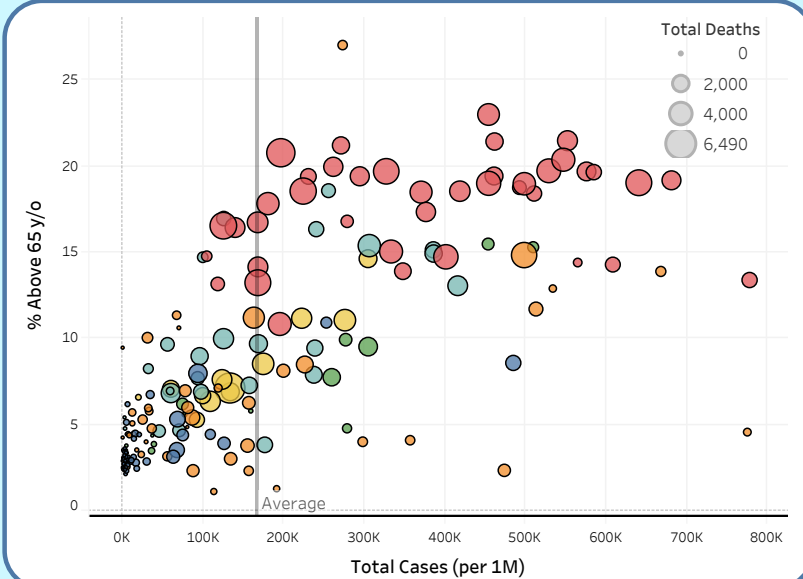
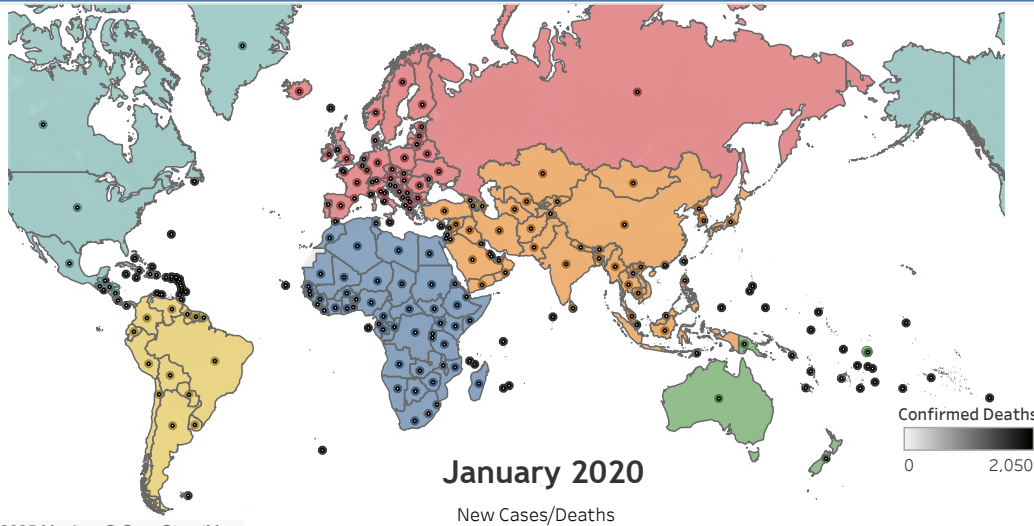
340,435,327  
Total Vaccinations (per 1M)  
(click on number)

294,514  
Total Deaths (per 1M)

0.61%  
Total Fatality Rate

Continent  
Africa  
Asia  
Europe  
North America  
Oceania

Continent  
All  
Country  
All



## Top 5 Countries with Highest Covid Cases over Time / in a Single Day

Country	Contine..	Date	HDI	% Above 65 y/o	Highest Cases (per 1M)	Highest Deaths (per 1M)
Cyprus	Europe	28/7/2024	0.887	13.416	777,237	1,619
Brunei	Asia	4/8/2024	0.838	4.591	774,435	399
San Marino	Europe	26/11/2023	Null	Null	750,727	3,740
Austria	Europe	4/8/2024	0.922	19.202	680,392	2,521
South Korea	Asia	10/9/2023	0.916	13.914	667,207	693

# The Covid Story

48,023,581

Total Cases (per 1M)  
(click on number)

340,435,327

Total Vaccinations (per 1M)

294,514

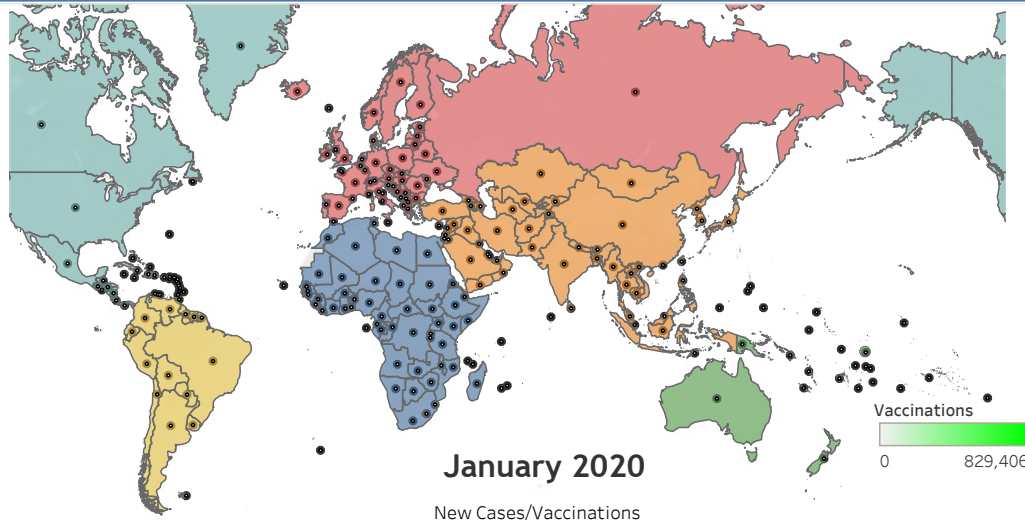
Total Deaths (per 1M)

0.61%

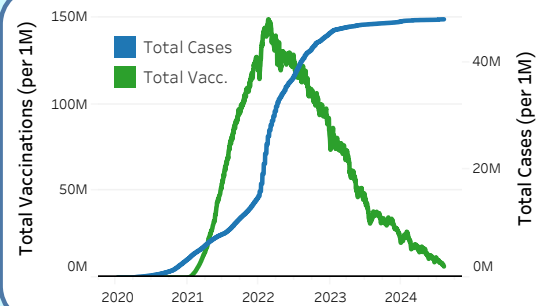
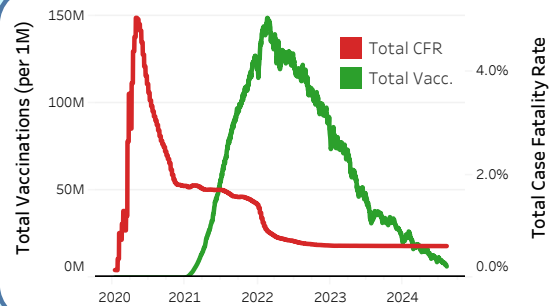
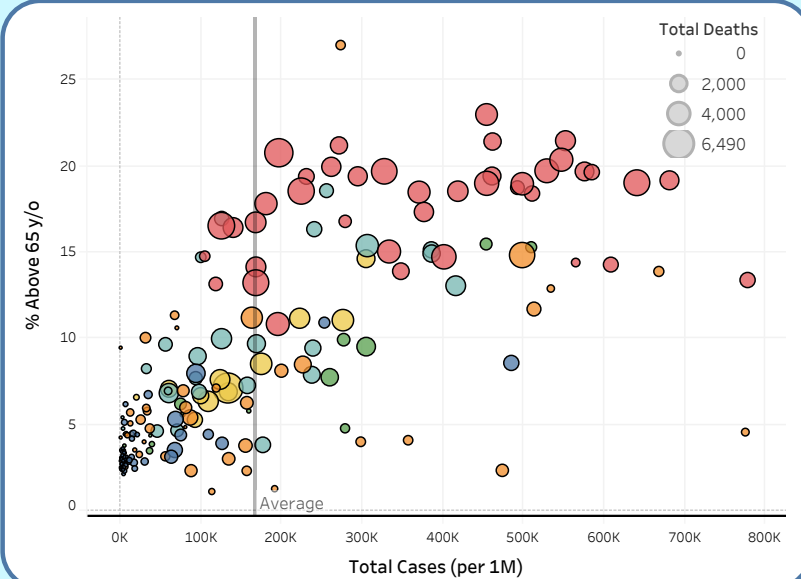
Total Fatality Rate

Continent  
Africa  
Asia  
Europe  
North America  
Oceania

Continent  
All  
Country  
All



© 2025 Mapbox © OpenStreetMap



## Top 5 Countries with Highest Covid Cases over Time / in a Single Day

Country	Contine..	Date	HDI	% Above 65 y/o	Highest Cases (per 1M)	Highest Deaths (per 1M)
Cyprus	Europe	28/7/2024	0.887	13.416	777,237	1,619
Brunei	Asia	4/8/2024	0.838	4.591	774,435	399
San Marino	Europe	26/11/2023	Null	Null	750,727	3,740
Austria	Europe	4/8/2024	0.922	19.202	680,392	2,521
South Korea	Asia	10/9/2023	0.916	13.914	667,207	693