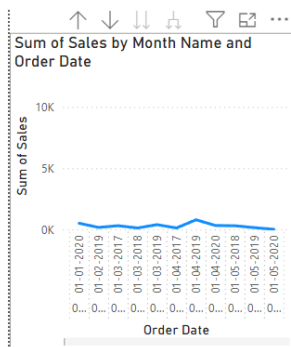
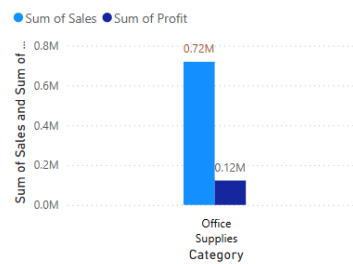


1.



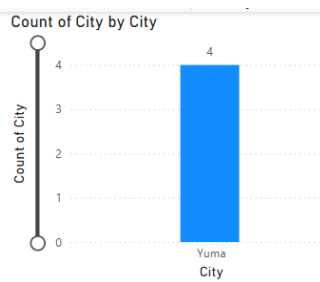
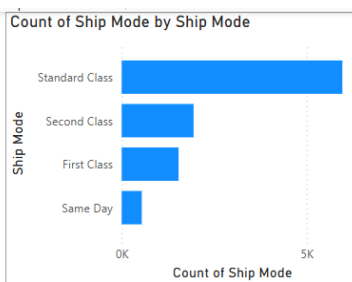
Region	Count of Profit	City
East	552	New York City
West	443	Los Angeles
West	322	San Francisco
East	312	Philadelphia
West	249	Seattle
Central	231	Houston
Central	187	Chicago
Central	104	Dallas
West	88	San Diego
South	73	Jacksonville
East	72	Columbus
Central	65	Detroit
East	54	Newark
Total		

Sum of Sales and Sum of Profit by Category



Category

- Furniture
- Office Suppli...
- Technology



Count of Ship Mode and Sum of Profit by Ship Mode

