

Project Flash Card

Planning / Brainstorming

What the user should be able to do?

- Create New Flash cards
 - The flash cards should support both text & pictures
 - The creation of a new 'flash card' should create a new folder to contain the flash card data
- Using the flash cards they have created
- Modifying Exist flash cards
 - Adding new cards
 - Deleting cards
 - Deleting entire flash card folder

Forms Needed

• Main Menu

- Options to:

- + Create new flash cards
- + Open Existing flash card's
- + Modify Existing flash card's

• Creating Flash Cards

- Asks where Folder should be created
- + And what it should be named

- creating cards

- deleting cards

- changing cards

• Modifying Existing Cards

- Ask what file to open

- create cards

- delete cards

- change cards

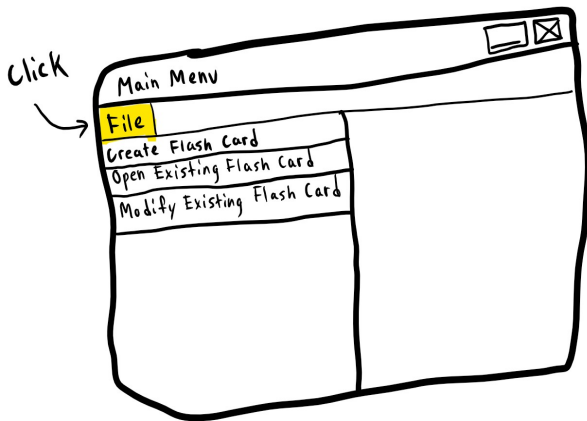
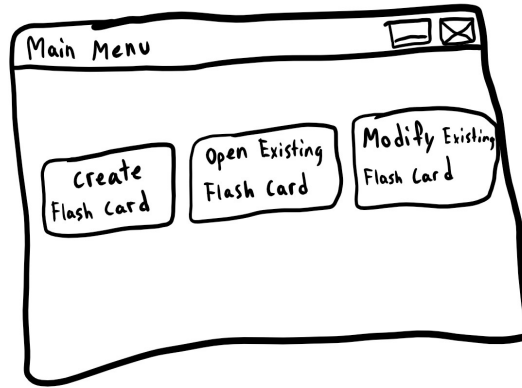
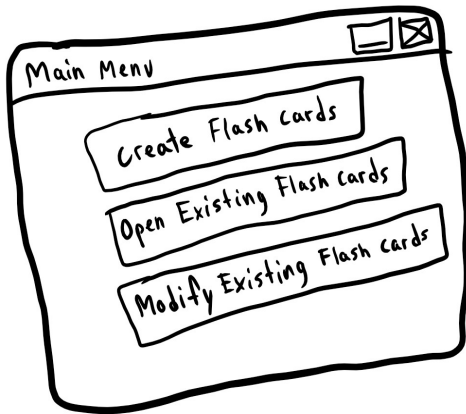
Same
functions

Going to use the
same form

• Using flash cards

- Asks which flash card file to open
- Hides answer to question
- Option to move forwards and backwards through cards

Main Menu Interface Ideas



Create/Modify Flash card Interface Ideas

The diagram illustrates a 'Flash Card Builder' application window. It features a title bar with standard window controls. Below the title bar, the text 'Current cards:' is displayed above a table with two columns: 'Question' and 'Answer'. The table contains three rows of placeholder wavy lines. To the right of the table, a red bracket and the text 'Question must be unique' point to the 'Question' column. Below the table, there are two input fields labeled 'Question:' and 'Answer:', both highlighted in blue. A red arrow points from the 'Question must be unique' text to the 'Question:' input field. At the bottom of the window, there are four buttons: 'Add', 'Change', 'Delete', and 'Save Flash card'. A red arrow points from the 'Add' button to the 'Question:' input field. The entire interface is enclosed in a hand-drawn black border.

Flash Card Builder

Current cards:

Question	Answer
~~~~~	~~~~~
~~~~~	~~~~~
~~~~~	~~~~~

Question: [ ]


Answer: [ ]

Add Change Delete

Save Flash card Delete Flash card

Selected will be put in text fields

Question must be unique



Hand-drawn sketch of a form titled "Add". It contains two input fields labeled "Question:" and "Answer:". Below the fields are two buttons labeled "Add" and "Cancel".

Current Cards:

Question

Yellow header, blue body

Blue header, white body

Blue header, white body

Add Modify Remove

# Using Flash Cards Interface Ideas

