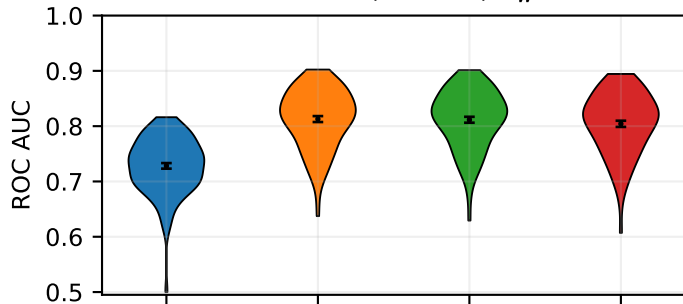
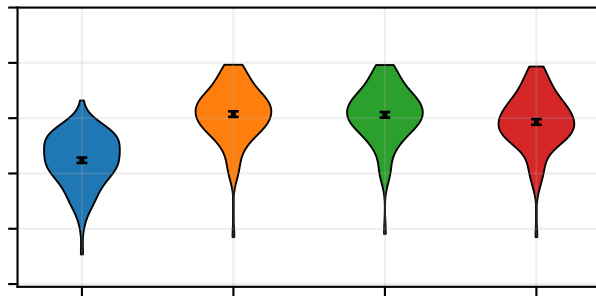
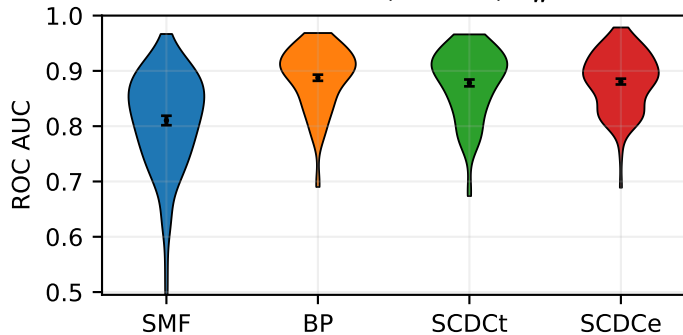


Office network, $T = 12$, $\tau_w = 24h$ Office network, $T = 24$, $\tau_w = 12h$ School network, $T = 18$, $\tau_w = 6h$ School network, $T = 36$, $\tau_w = 3h$ 