




Penghantar




Fuse Cut Out




Lightning Arrester




Lightning Arrester Ekspulsi




Lightning Arrester Katup




Isolator




Isolator Jenis Pin




Isolator Jenis Post




Isolator Jenis cincin




Isolator Jenis Gantung




Gardu Distribusi




Kabel




Gardu Portal




Gardu Cantol




Gardu Kios




Transformator Distribusi




Transformator 1 phasa




Transformator 3 phasa







**Transformator
Konvensional**




**Transformator
CSP**






Tiang kayu



Tiang Baja



Tiang Beton

