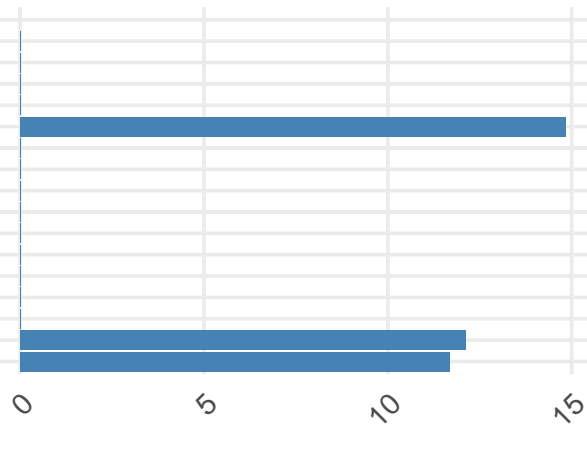
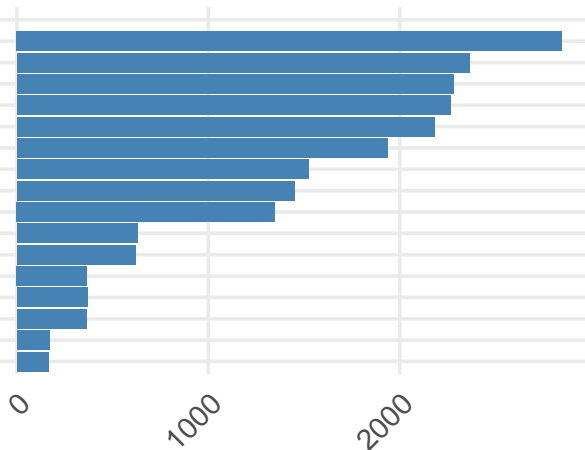


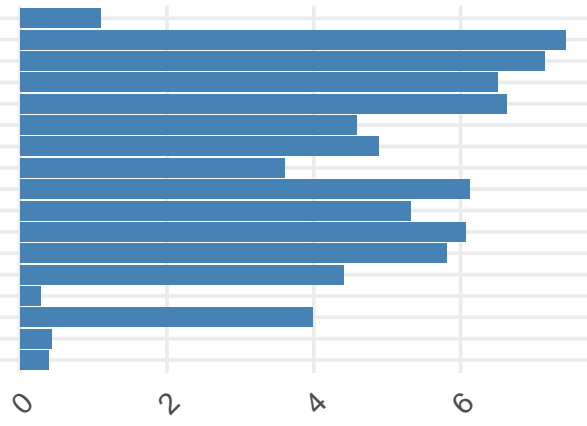
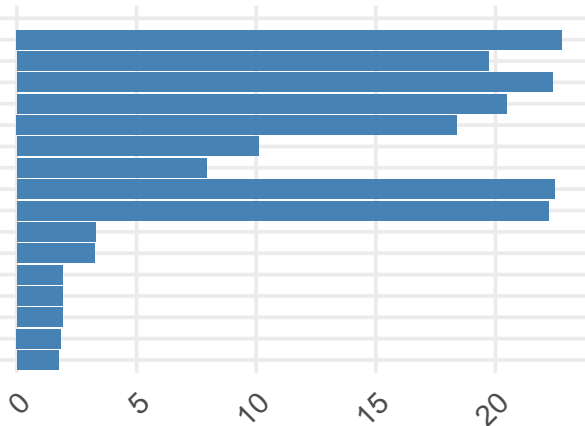
Pipeline Resource Usage by Type



DR	-DOP	-M
S3	-GeG	-M
S2	-GeG	-M
S1	-GeG	-M
S4	-GeG	-M
S5	-GeG	-M
S6	-GeG	-M
S7	-GeG	-M
S8	-NGC	-M
S9	-GeG	-M
S6	-GeG	-M
MDx1	-NGC	-M
MDx1	-NGC	-S
MDx2	-NGC	-M
SC	-NGC	-M
MDx2	-NGC	-S
PB1	-GeG	-M
PB2	-GeG	-M



	DR	-DOP-	M
Z	S3	-GeG-	M
F	S2	-GeG-	M
N	S1	-GeG-	M
Z	C4	-GeG-	M
Z	C3	-GeG-	M
Z	C2	-GeG-	M
Z	C1	-GeG-	M
Z	C8	-GeG-	M
Z	C7	-GeG-	M
Z	C6	-GeG-	M
Z	C5	-NGC-	M
Z	C9	-GeG-	M
F	S7	-GeG-	M
F	S6	-GeG-	M
M	Dx1	-NGC-	M
M	Dx1	-NGC-	S
M	Dx2	-NGC-	M
M	SC	-NGC-	M
M	PB1	-NGC-	S
M	PB2	-GeG-	M



Hours