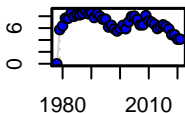
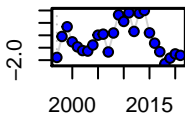


log catch data

Catch

Time

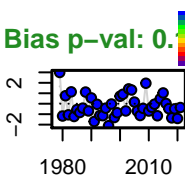
log index 1 data

Index 1

Time

Catch OSA residual

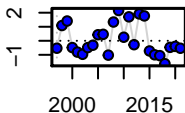
Bias p-val: 0.822



Time

Index 1 OSA residual

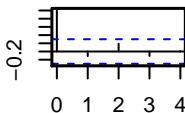
Bias p-val: 0.7452



Time

Catch ACF

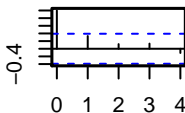
LBox p-val: 0.4632



Lag

Index 1 ACF


LBox p-val: 0.2732



Lag

Sample Quantiles


Shapiro p-val: 0.043



Theoretical Quantiles

Sample Quantiles

Shapiro p-val: 0.019



Theoretical Quantiles