

Standard EB 78

EU27 

Number of interviews:
26.622

Fieldwork:
03/11-18/11/2012

DE 

Number of interviews:
1.562

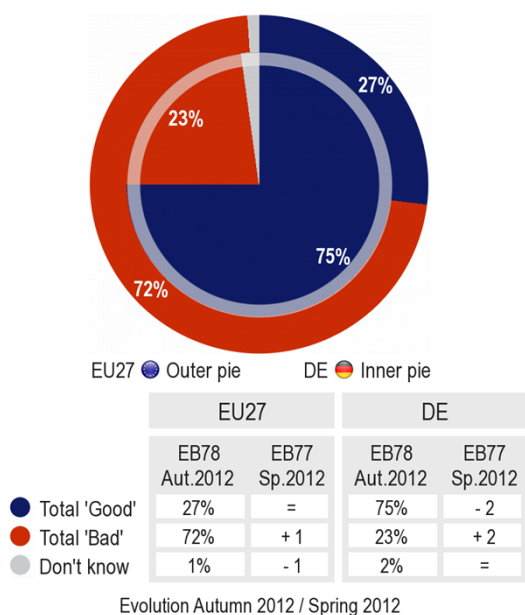
Fieldwork:
03/11-18/11/2012

Methodology: face-to-face

1. Life in the European Union

QA3a.1. How would you judge the current situation in each of the following?


The situation of the (NATIONALITY) economy



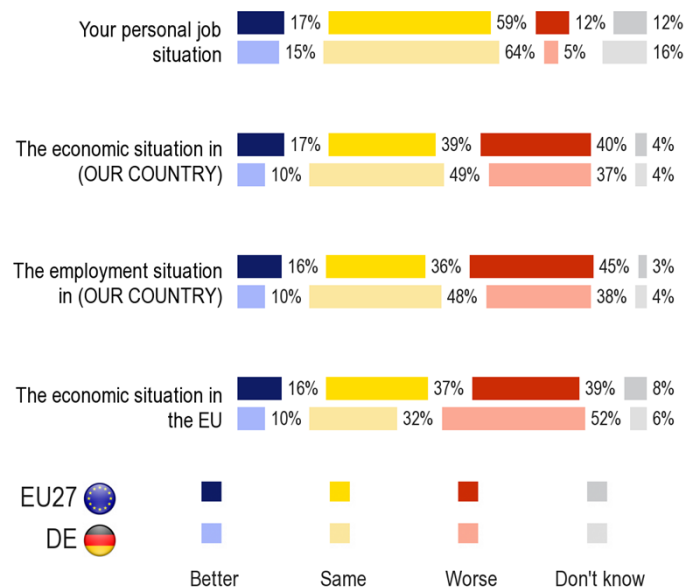
QA3a. How would you judge the current situation in each of the following?

The financial situation of your household

Your personal job situation



QA4a. What are your expectations for the next twelve months: will the next twelve months be better, worse or the same, when it comes to...?



Evolution Autumn 2012 / Spring 2012

QA4a.2. What are your expectations for the next twelve months: will the next twelve months be better, worse or the same, when it comes to...?

The economic situation in (OUR COUNTRY)

	EU27		DE	
	EB78	EB78 - EB77	EB78	EB78 - EB77
Better	17%	- 2	10%	- 6
Same	39%	- 1	49%	- 5
Worse	40%	+ 3	37%	+ 9
Don't know	4%	=	4%	+ 2

THE KEY INDICATORS RESULTS FOR GERMANY



Standard EB 78

EU27 

Number of interviews:
26.622

Fieldwork:
03/11-18/11/2012

DE 

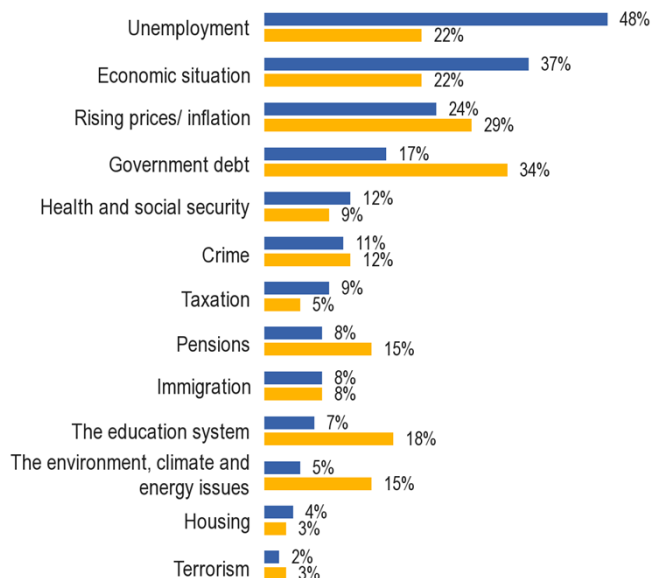
Number of interviews:
1.562

Fieldwork:
03/11-18/11/2012

Methodology: face-to-face

1. Life in the European Union

QA5a. What do you think are the two most important issues facing (OUR COUNTRY) at the moment?



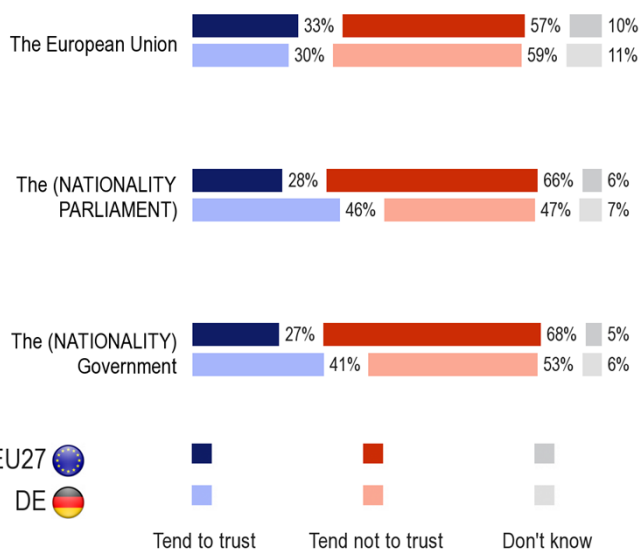
 EU27
 DE

QA6a. And personally, what are the two most important issues you are facing at the moment?



 EU27
 DE

QA11. I would like to ask you a question about how much trust you have in certain institutions. For each of the following institutions, please tell me if you tend to trust it or tend not to trust it.



Evolution Autumn 2012 / Spring 2012

QA11.8. I would like to ask you a question about how much trust you have in certain institutions. For each of the following institutions, please tell me if you tend to trust it or tend not to trust it.

The European Union

	EU27		DE	
	EB78	EB78 - EB77	EB78	EB78 - EB77
Tend to trust	33%	+ 2	30%	=
Tend not to trust	57%	- 3	59%	- 2
Don't know	10%	+ 1	11%	+ 2

THE KEY INDICATORS RESULTS FOR GERMANY



Standard EB 78



Number of interviews:
26.622

Number of interviews:
1.562

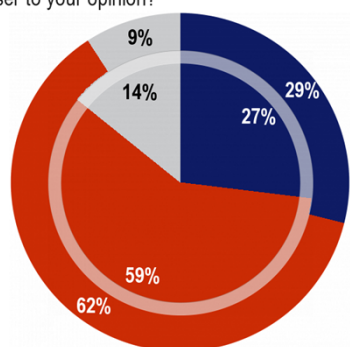
Fieldwork:
03/11-18/11/2012

Fieldwork:
03/11-18/11/2012

Methodology: face-to-face

2. The Europeans and the crisis

QC1. Some analysts say that the impact of the economic crisis on the job market has already reached its peak and things will recover little by little. Others, on the contrary, say that the worst is still to come. Which of the two statements is closer to your opinion?



EU27 ● Outer pie DE ● Inner pie

- The impact of the crisis on jobs has already reached its peak
- The worst is still to come
- Don't know

EU27		DE	
EB78	EB77	EB78	EB77
Aut.2012	Sp.2012	Aut.2012	Sp.2012
29%	- 1	27%	- 5
62%	+ 2	59%	+ 5
9%	- 1	14%	=

Evolution Autumn 2012 / Spring 2012

QC1. Some analysts say that the impact of the economic crisis on the job market has already reached its peak and things will recover little by little. Others, on the contrary, say that the worst is still to come. Which of the two statements is closer to your opinion?

The impact of the crisis on jobs has already reached its peak



TOTAL	EU27	DE
	29%	27%



Age

Age	EU27	DE
15-24	34%	29%
25-39	31%	30%
40-54	29%	28%
55 +	26%	24%

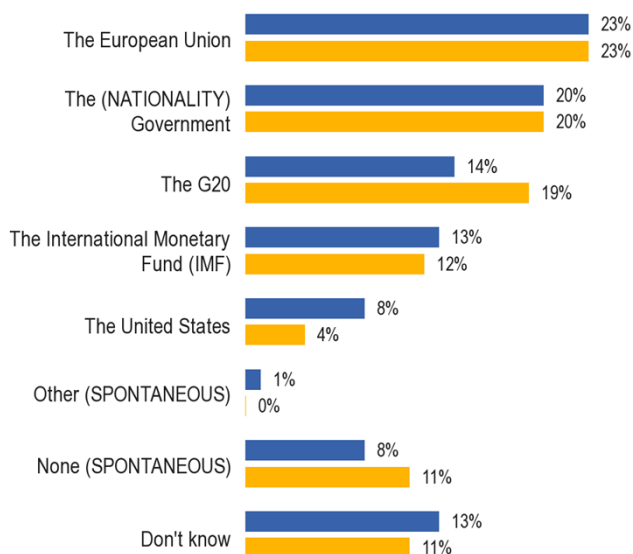


Education (End of)

Education (End of)	EU27	DE
15-	23%	21%
16-19	29%	27%
20+	32%	27%
Still studying	39%	38%

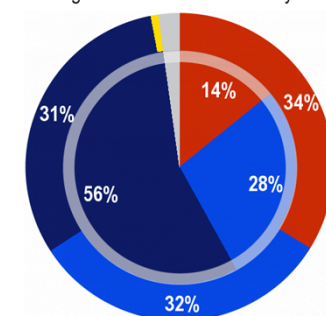
Socio-demographic breakdown

QC3a. In your opinion, which of the following is best able to take effective actions against the effects of the financial and economic crisis?



EU27 ● DE ●

QC2. Which of the following statements best reflects your household situation?



EU27 ● Outer pie DE ● Inner pie

- Your current situation does not allow you to make any plan for the future. You live day by day
- You know what you will be doing in the next six months
- You have a long-term perspective of what your household will be in the next 1 or 2 years
- Other
- Don't know

EU27		DE	
EB78	EB77	EB78	EB77
Aut.2012	Sp.2012	Aut.2012	Sp.2012
14%	- 1	34%	- 2
28%	=	32%	- 5
56%	+ 2	31%	+ 6
1%	- 1	0%	=
2%	=	2%	+ 1

Evolution Autumn 2012 / Spring 2012

THE KEY INDICATORS RESULTS FOR GERMANY



Standard EB 78

EU27 

Number of interviews:
26.622

Fieldwork:
03/11-18/11/2012

DE 

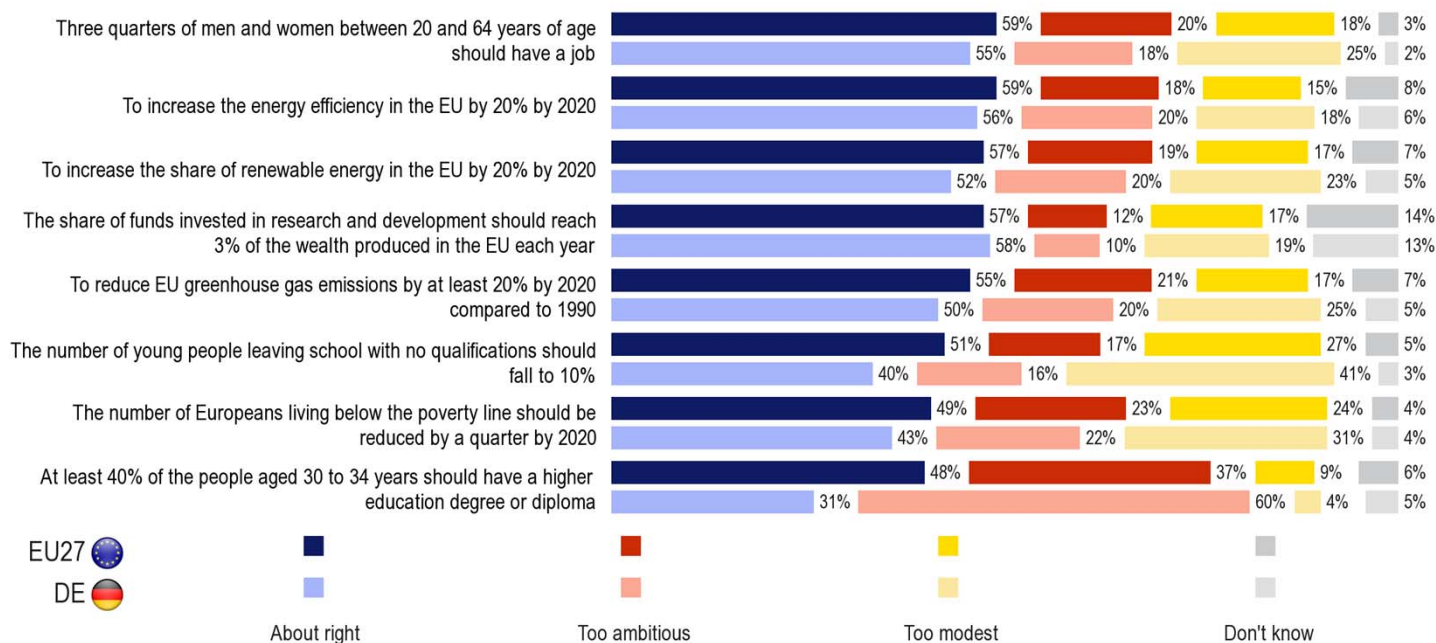
Number of interviews:
1.562

Fieldwork:
03/11-18/11/2012

Methodology: face-to-face

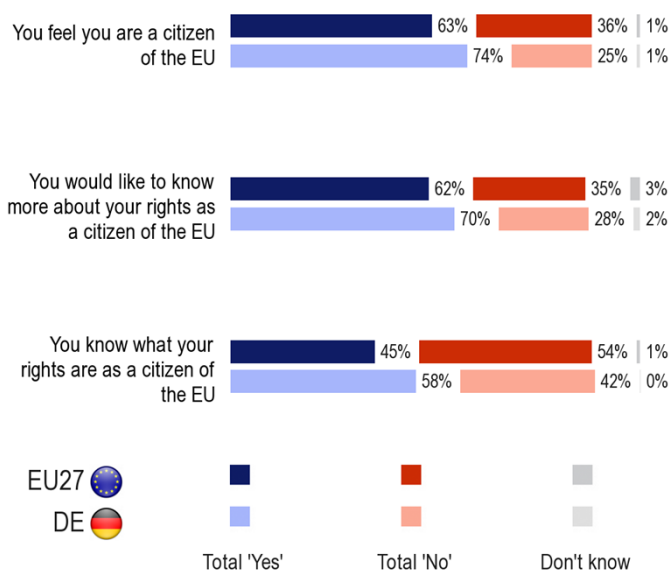
3. Europe 2020

QB2. Thinking about each of the following objectives to be reached by 2020 in the EU, would you say that it is too ambitious, about right or too modest?

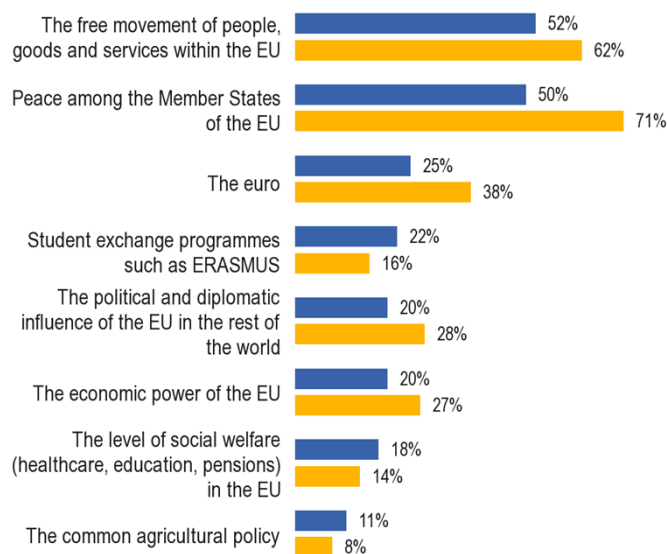


4. EU citizenship

QD2. For each of the following statements, please tell me to what extent it corresponds or not to your own opinion.



QD4T. Which of the following do you think is the most positive result of the EU? Firstly? And then?



THE KEY INDICATORS RESULTS FOR GERMANY

