

登入思科網路學院程序

- 登入學院方式有二：

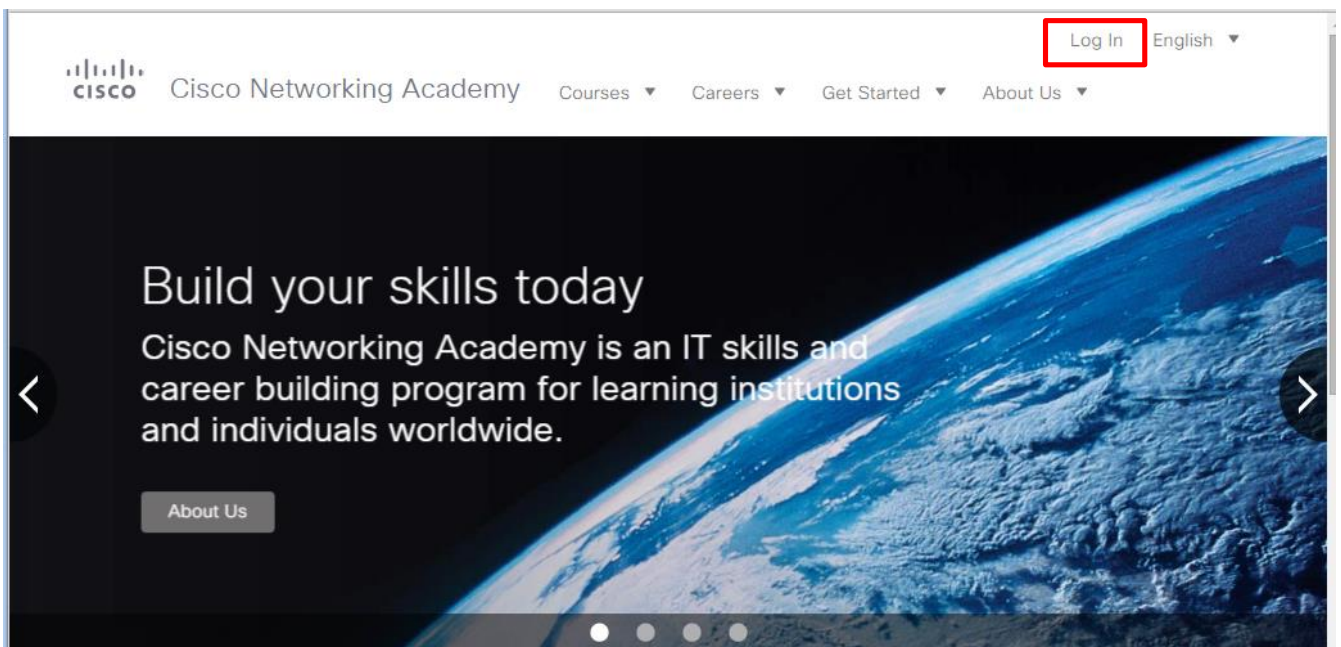
- 一、 使用 Seat Token 登入：請由第 1 步驟開始。

- 二、 預先建立帳號：請由第 4 步驟開始。

- 思科學院登入步驟：

1. 取得 Seat Token 後，請開啟思科學院網頁，後點選右上角「Log In」

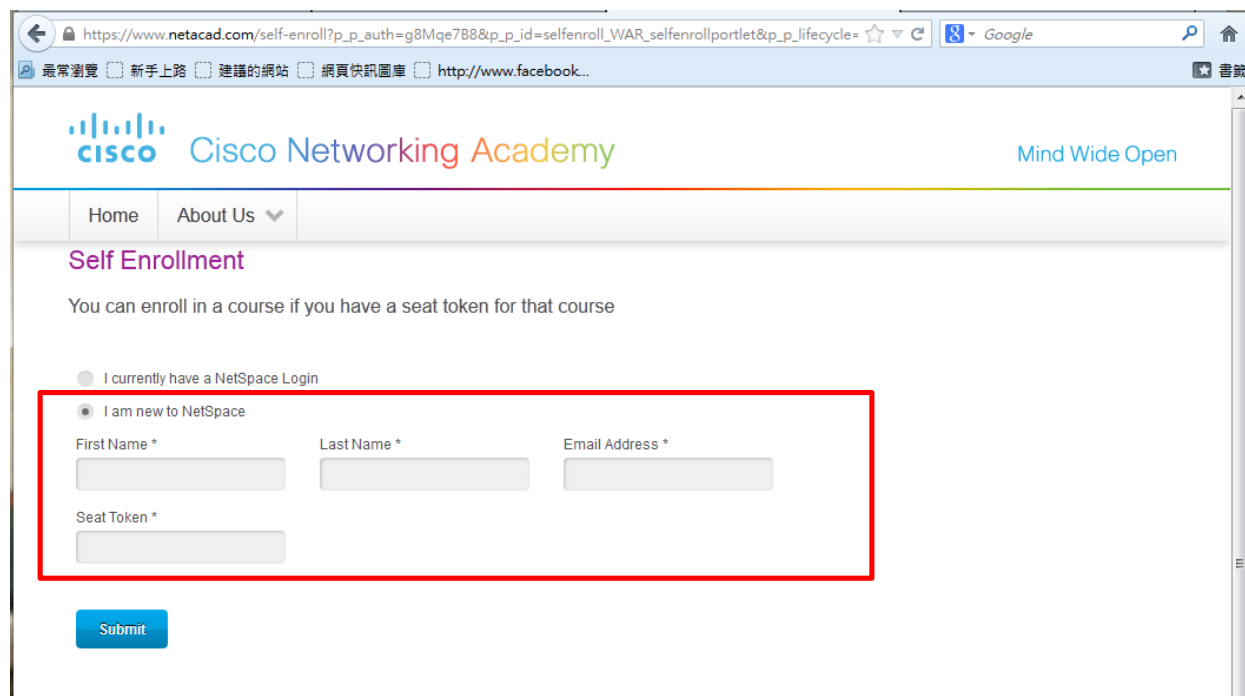
<https://www.netacad.com/>



2. 後請點擊「Redeem Seat Token」

The image shows the 'Cisco Networking Academy Log In' dialog box. It has a title bar with a close button. Inside, there are two input fields: '屏幕显示名称' (Screen Display Name) and '密码' (Password). Below these fields are two buttons: 'Cancel' and 'Log In'. At the bottom of the dialog, there are three links: 'Forgot Password', 'Forgot Screen Name', and 'Redeem Seat Token'. The 'Redeem Seat Token' link is highlighted with a red rectangle.

3. 點選「I am new to NetSpace」後，輸入個人相關資訊(您的 First Name 與 Last Name 將會合併為您的登入名稱)與 Seat Token(請勿使用到他人的 Token)，完成後系統會送出登入的名稱與密碼至您所輸入的電子信箱。



https://www.netacad.com/self-enroll?p_p_auth=g8Mqe7B88&p_p_id=selfenroll_WAR_selfenrollportlet&p_p_lifecycle=

Home About Us ▾

Self Enrollment

You can enroll in a course if you have a seat token for that course

☐ I currently have a NetSpace Login

☒ I am new to NetSpace

First Name * Last Name * Email Address *

Seat Token *

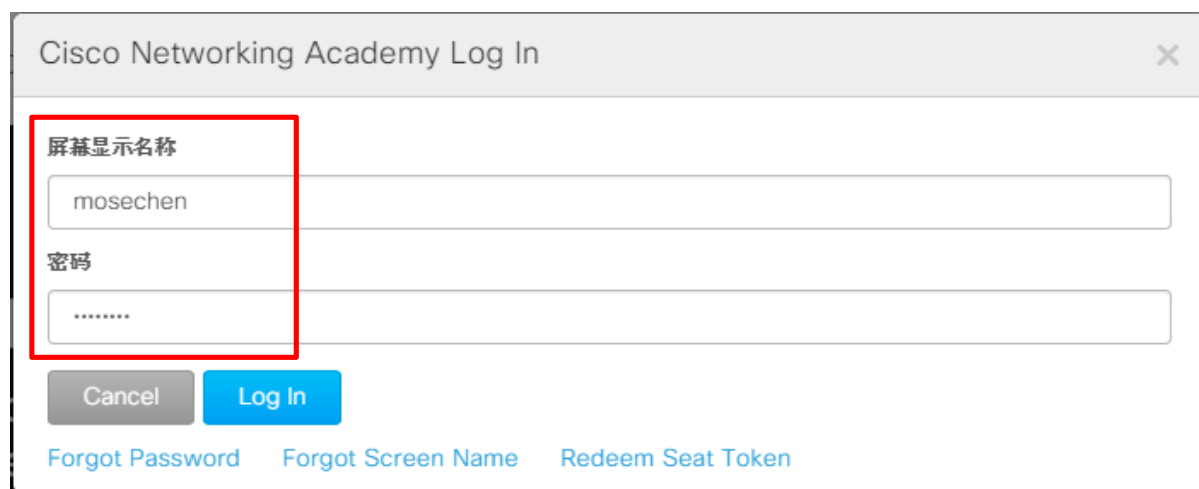
Submit

4. 請開啟電子信箱查看學院發送的信件，其中會包含登入名稱與臨時密碼。



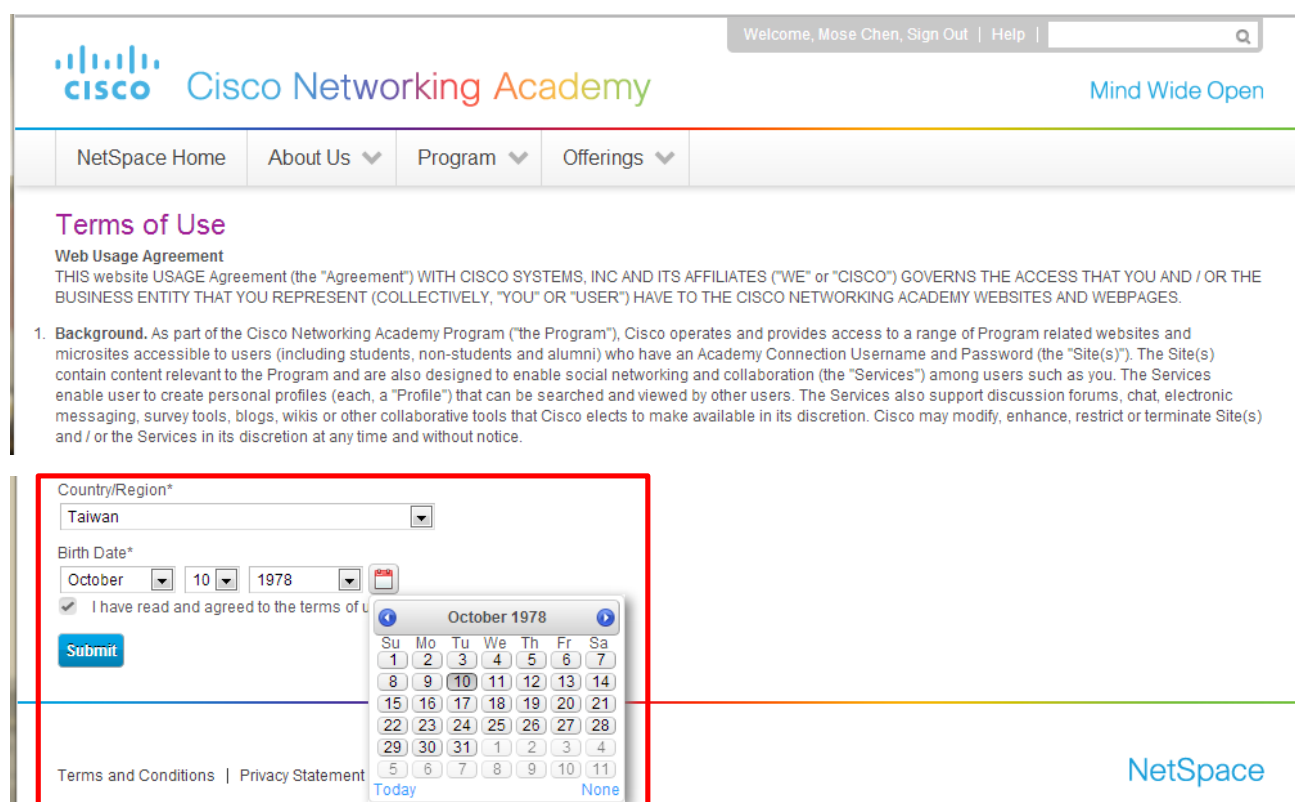
5. 重新開啟思科學院網頁，並使用個人帳號與密碼進行登入。

<https://www.netacad.com/>



The image shows the Cisco Networking Academy Log In form. A red box highlights the 'Screen Name' (屏幕顯示名稱) and 'Password' (密碼) fields. The 'Screen Name' field contains the text 'mosechen'. The 'Password' field is masked with asterisks. Below the fields are 'Cancel' and 'Log In' buttons. At the bottom, there are links for 'Forgot Password', 'Forgot Screen Name', and 'Redeem Seat Token'.

6. 登入後請先選取地區，與輸入個人生日(注意:不須是正確，但須滿 18 歲，輸入後無法修改，請特別留意)，請 Submit。



The image shows the Cisco Networking Academy user profile setup form. A red box highlights the 'Country/Region*' dropdown menu (set to 'Taiwan'), the 'Birth Date*' fields (set to 'October', '10', '1978'), and the 'Submit' button. A calendar pop-up is visible for the birth date selection, showing 'October 1978' with the 10th selected. The form also includes a checkbox for 'I have read and agreed to the terms of use' and links for 'Terms and Conditions' and 'Privacy Statement'.

7. 請修改登入的密碼(須符合下列規則)，請 save。

- 密碼必須包含一個小寫字母 (例如 abc)，大寫字母 (如 ABC)，和一個數字 (如 123)
- 密碼必須至少八 (8) 個字元
- 以前用過的密碼，不得再使用

Password Rules:

- Passwords must include a lowercase (e.g. abc), an uppercase(e.g. ABC), and a number (e.g. 123)
- Passwords must be at least eight (8) characters
- Previous passwords may not be used

Password

Enter Again

Save

8. 請逐項輸入個人資料，save 後即可進入學院的課程頁面。

This is your User Profile. You can return here anytime to change your preferences by clicking on your name in the help corner at the top of the page. Please make sure all required fields (identified with *) are completed before proceeding.

User ID
003546366
Academy Connection ID
23727026

Change

Prefix

First Name *

Last Name *

Title

Email Address *

Update my notification preferences email address in the classroom

Screen Name *

Country/Region *

Closest State *

Closest City *

Language

First Name (Native Language)

Last Name (Native Language)

Region/State/Province (Native Language)

City Name (Native Language)

Phone Number

Country/Region Code

Gender *

Notification Preferences

Change Classroom Notifications

☒ Subscribe to NetAcad Program emails

☒ Participate in Recognition Program

☐ Subscribe to partner emails

☒ Ask me to provide program feedback

☐ Do you want to be able to receive communication from other users?

☐ Allow other users to search for me

The Cisco Networking Academy Program is interested in better understanding students' goals for taking courses. Please choose the one option below that best describes your goal or motivation for taking Cisco Networking Academy courses: *

To explore a career in IT or Networking

Time Zone

(UTC +08:00) Taipei

Birthdate

October

10

1978

The Cisco Networking Academy Program would like to understand how much experience students have in IT or networking fields before taking Cisco Networking Academy courses. Please indicate how much practical experience you have in the IT or networking field, gained either from working or engaging in other activities *

Less than one year

Change Password

[Change Password](#)

Link To Your Academy Connection Account

If you have an existing Academy Connection account, please click below to link this account to it. This will ensure a smooth continuation of your data. This process will only take a few minutes.

[Link to existing Academy Connection Account](#)

Certificates And Letters

This area displays all your classes. When you meet the associated eligibility criteria, you will be able to open these files.

Certificates of Completion (1)

Course Name	Certificate
NA102-1-1	Get Certificate

Letters of Merit (1)

Certification Exam Discounts and Vouchers

[Certifications and Discounts FAQs](#)

Pending (0)

Available (0)

Expired or Cancelled (0)

Save

9. 請點選「學習」項目中的課程，該項目下會列出您所參加的所有課程。

Cisco Networking Academy

Welcome, Mos Che, 注销 | 帮助 | Search Site...

Mind Wide Open

NetSpace Home
About Us
Program
供应品

Welcome to NetSpace

学习

访问您正在学习的课程

NA102-1-1
CCNA Exploration 1: Network Fundamentals
Digital Education Institute, Institute for Information Industry

操作
[View Course History](#)

My Tasks

您从 Canvas 获取的任务将显示于此。

Academy Locator

Locate academies and the courses they offer.

[Use the Locator](#)

Did You Know?

Networking Academy supports ICT entrepreneurship through partnerships with microfinance organizations and business incubators around the world.

10. 點選課程主頁的「啟動課程」可開啟線上學習教材。

NetSpace Home 收件箱 设置 登出 帮助

Mind Wide Open

课程 ▾ 评分 日历

SESE65-ITE

SESE65-ITE

编辑

IT Essentials 5.0

啟動課程

Before launching course see 學生資源.

课程状态

取消发布 已发布

选择主页

查看课程流

课程设置清单

新通告

查看课程分析

即将到来 查看日历

下周没有任何内容

Terms and Conditions | Privacy Statement | Cookie Policy | Trademarks

Canvas By Instructure NetSpace

11. 選擇請動章節課程。

NetSpace Home 收件箱 设置 登出 帮助

Mind Wide Open

课程 ▾ 评分 日历

SESE65-ITE

SESE65-ITE > 單元

查看进度 + 單元

IT Essentials 介紹

啟動 ITE 簡介

第1章：個人電腦簡介

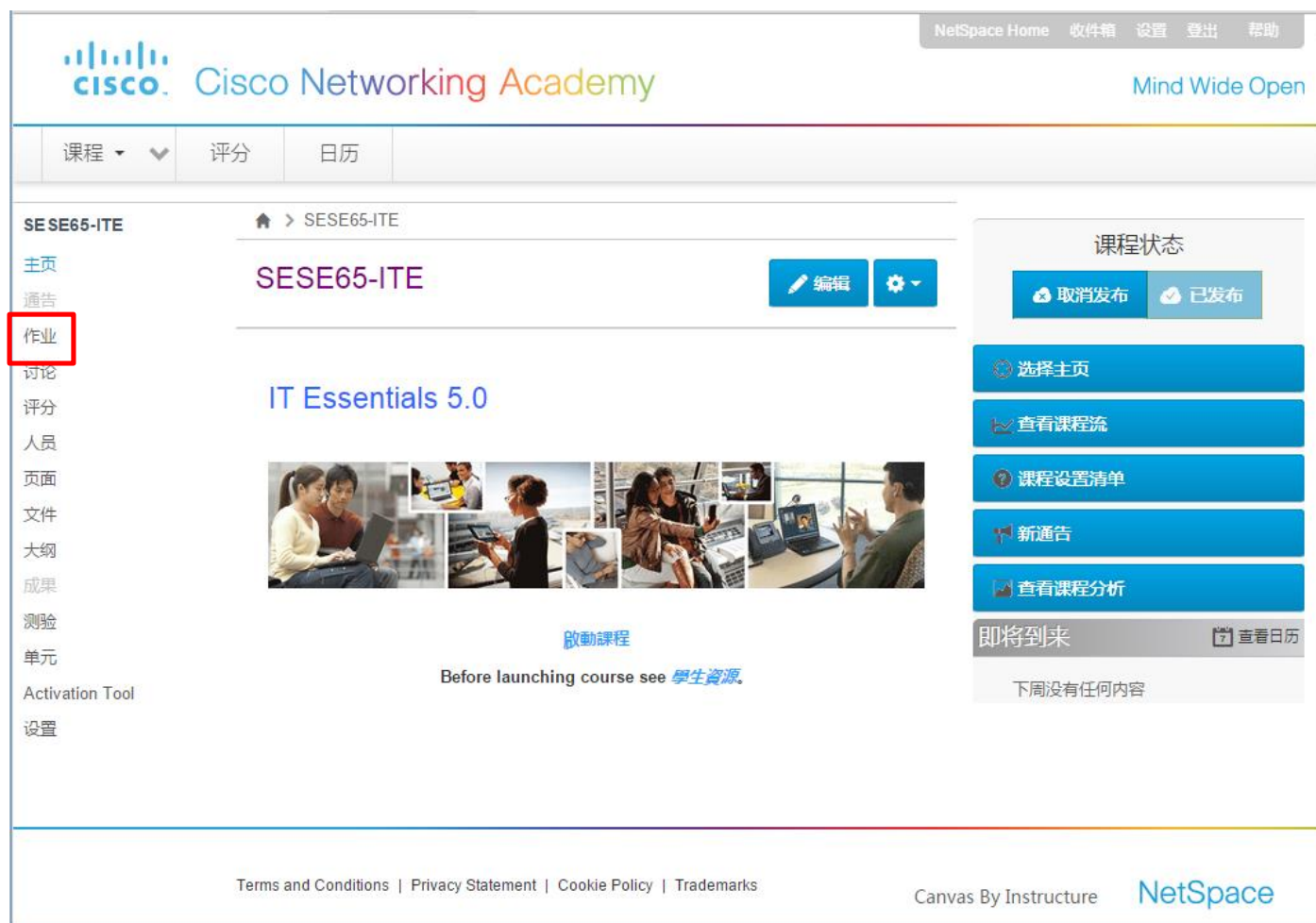
啟動第1章

ITE 5.0 第1章測驗

ITE 5.0 第1章考試

100分

12. 點選左側「作業」項目可進行測驗。



NetSpace Home 收件箱 设置 登出 帮助

Mind Wide Open

课程 ▾ 评分 日历

SESE65-ITE

SESE65-ITE

编辑

IT Essentials 5.0

啟動課程

Before launching course see [學生資源](#).

课程状态

取消发布 已发布

选择主页

查看课程流

课程设置清单

新通告

查看课程分析

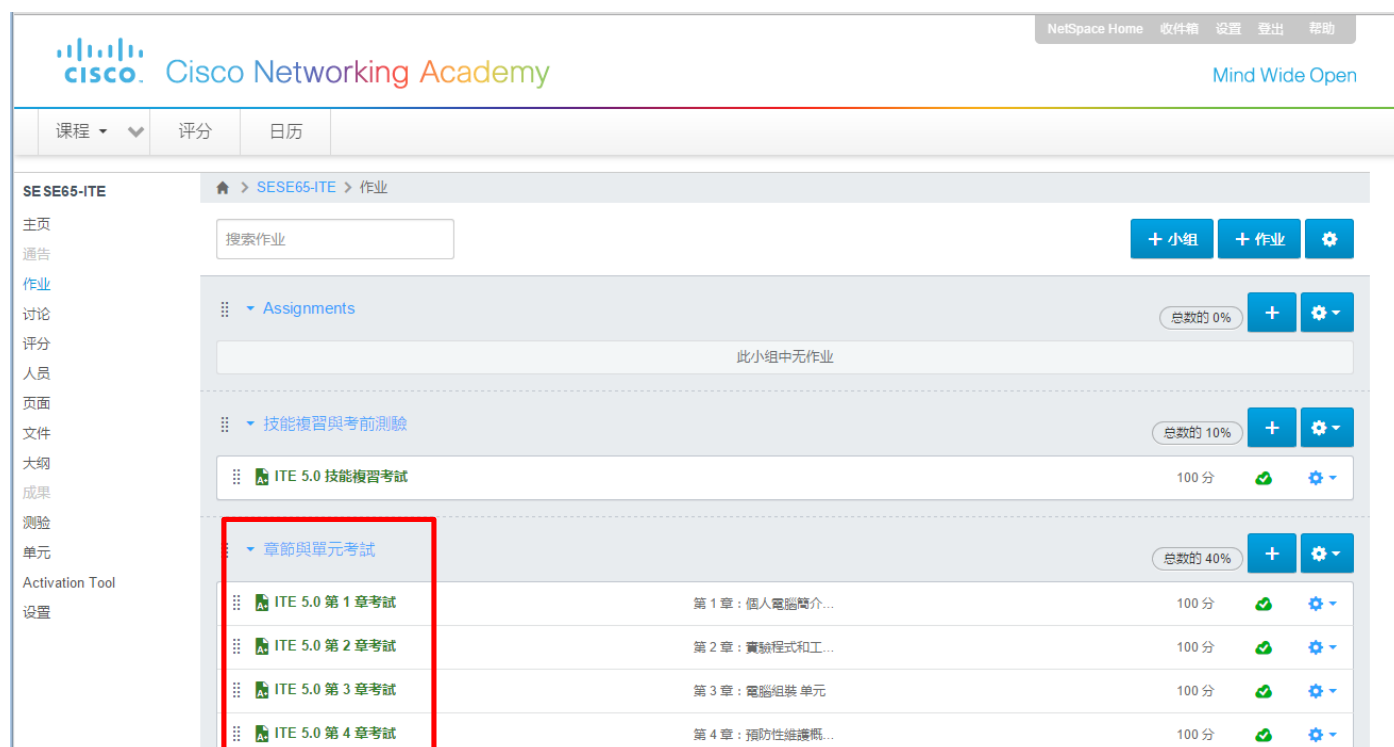
即将到来 查看日历

下周没有任何内容

Terms and Conditions | Privacy Statement | Cookie Policy | Trademarks

Canvas By Instructure NetSpace

13. 可選擇特定章節考試。



NetSpace Home 收件箱 设置 登出 帮助

Mind Wide Open

课程 ▾ 评分 日历

SESE65-ITE

SESE65-ITE > 作业

搜索作业

+ 小组 + 作业

Assignments

总数的 0%

此小组中无作业

技能複習與考前測驗

总数的 10%

ITE 5.0 技能複習考試

100 分

章節與單元考試

总数的 40%

测试名称	描述	分数	状态
ITE 5.0 第 1 章考試	第 1 章：個人電腦簡介...	100 分	完成
ITE 5.0 第 2 章考試	第 2 章：實驗程式和工...	100 分	完成
ITE 5.0 第 3 章考試	第 3 章：電腦組裝 单元	100 分	完成
ITE 5.0 第 4 章考試	第 4 章：預防性維護概...	100 分	完成

