

FILTER PANAL

Outlet Location Type
All

Outlet Size
All

Item Type
All

\$1.20M
TOTAL SALES



\$141
AVG SALES



8523
NO OF ITEMS

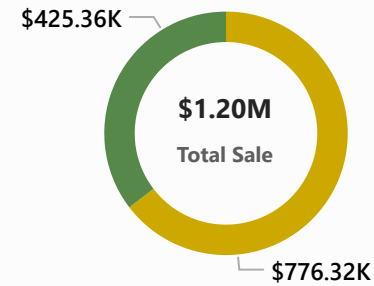


3.9
AVG RATEING



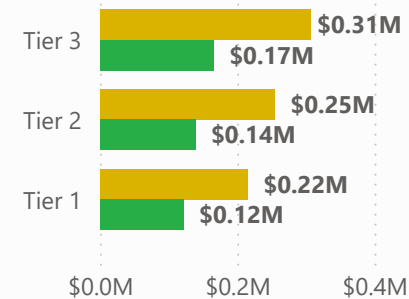
FAT CONTENT

Low Fat Regular



FAT BY OUTLET

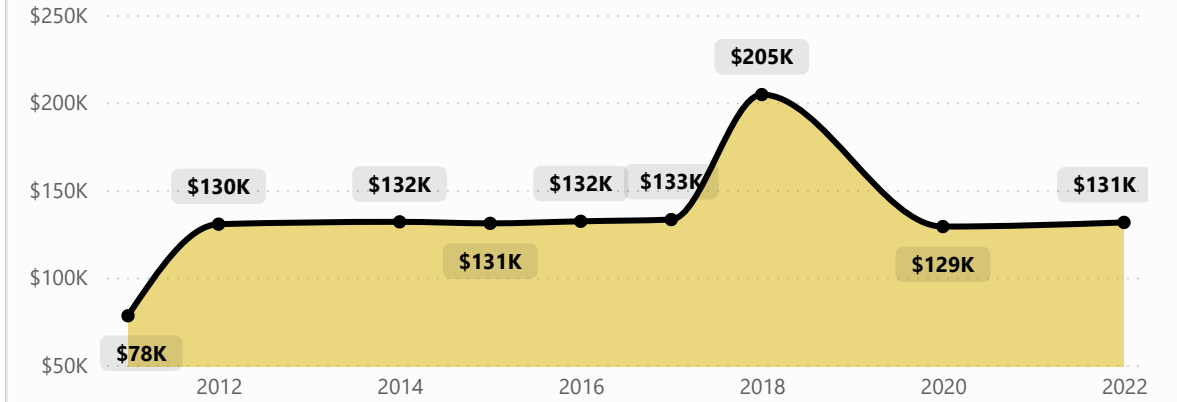
Low Fat Regular



ITEM TYPE

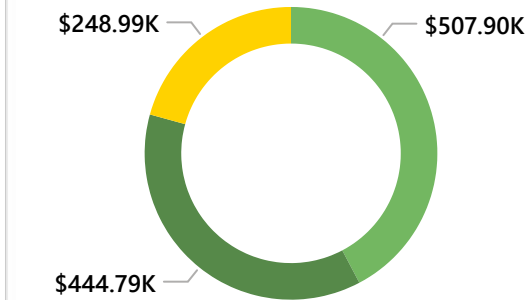


OUTLET ESTABLISHMENT

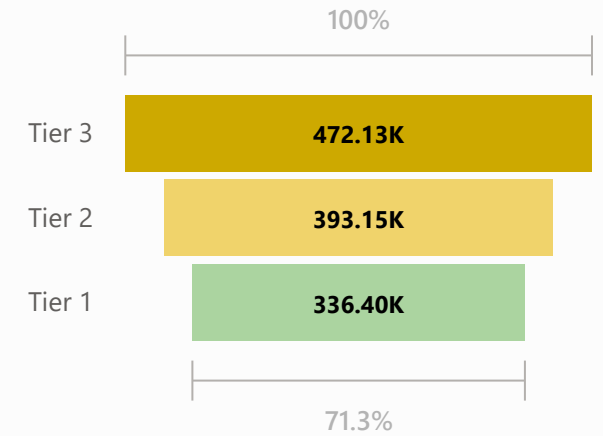


OUTLET SIZE

Medium Small High



OUTLET LOCATION



OUTLET TYPE

Outlet Type	Total Sale	No of Items	Avg Sales	Avg Rateing	Item Visibility
Supermarket Type3	\$130.71K	935	\$140	4	54.80
Supermarket Type2	\$131.48K	928	\$142	4	56.62
Grocery Store	\$151.94K	1083	\$140	4	113.57
Supermarket Type1	\$787.55K	5577	\$141	4	338.65