

Results of the Simulation Completed at: 30/01/2023 12:30:55

Overall Response Time Summary

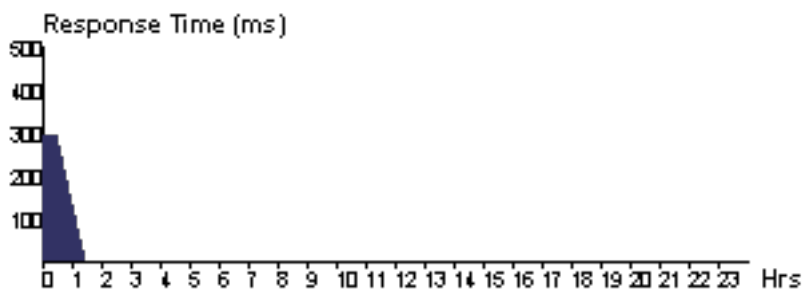
	Avg (ms)	Min (ms)	Max (ms)
Overall response time:	271.96	37.36	602.61
Data Center processing time:	0.35	0.00	0.86

Response Time by Region

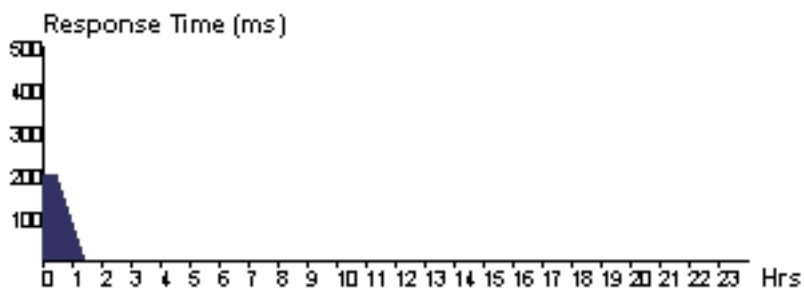
Userbase	Avg (ms)	Min (ms)	Max (ms)
UB1-1013	299.54	243.14	361.61
UB2-1013	201.21	167.14	250.14
UB3-1013	50.18	37.36	62.11
UB4	500.61	372.62	602.61

User Base Hourly Response Times

UB1-1013

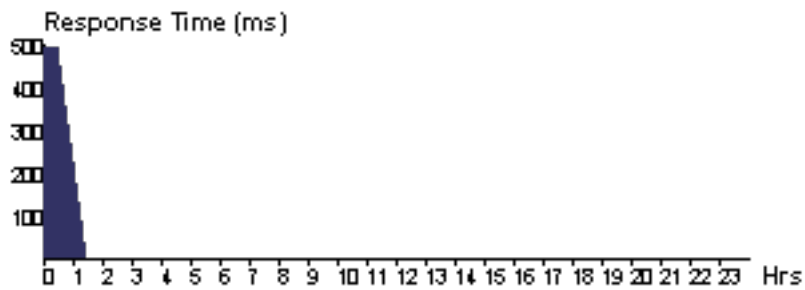
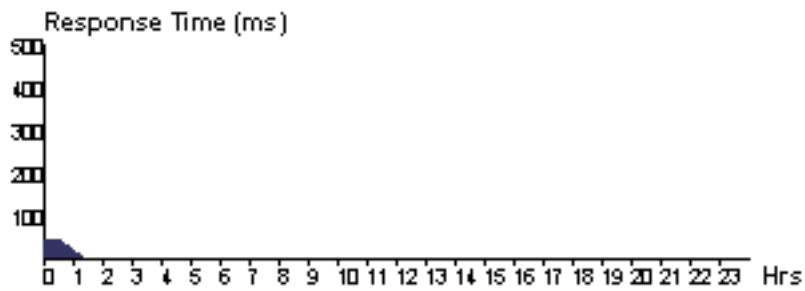


UB2-1013



UB3-1013

UB4



Data Center Request Servicing Times

Data Center	Avg (ms)	Min (ms)	Max (ms)
DC1-1013	0.29	0.02	0.61
DC2-1013	0.00	0.00	0.00
DC3-1013	0.32	0.02	0.64
DC4-1013	0.00	0.00	0.00
DC5	0.46	0.04	0.86

Data Center Hourly Average Processing Times

DC1-1013

DC2-1013

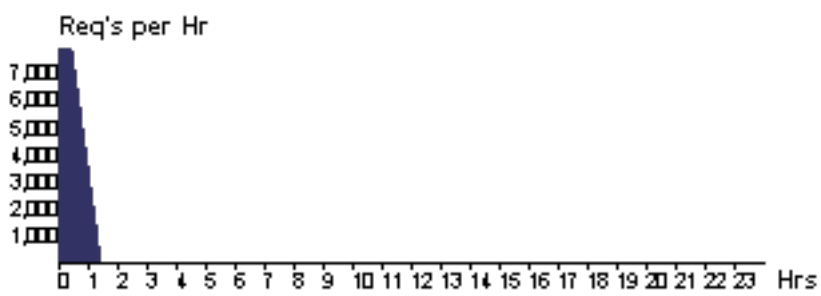
DC3-1013

DC4-1013

DC5

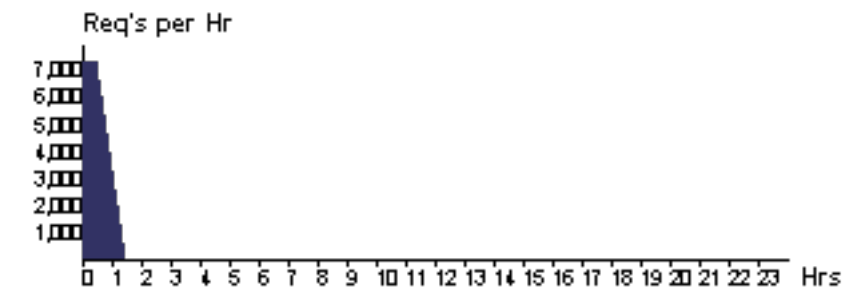
Data Center Hourly Loading

DC1-1013



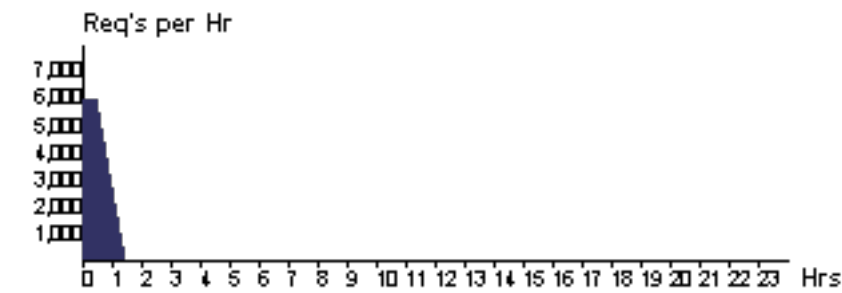
DC2-1013

DC3-1013



DC4-1013

DC5



Cost

Total Virtual Machine Cost (\$):	2.31
Total Data Transfer Cost (\$):	0.22
Grand Total: (\$)	2.53

Data Center	VM Cost \$	Data Transfer Cost \$	Total \$
DC3-1013	0.50	0.08	0.58
DC4-1013	0.40	0.00	0.40
DC5	0.50	0.06	0.56
DC1-1013	0.50	0.08	0.58
DC2-1013	0.40	0.00	0.40