



## CREDIT CARD TRANSACTION REPORT

Revenue  
55.32M

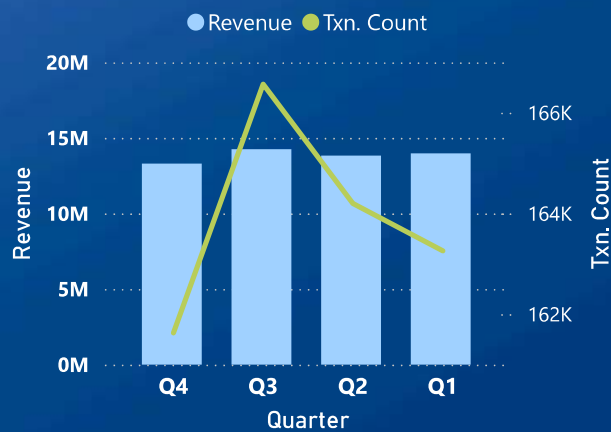
Interest  
7.84M

Txn. Amt.  
45M

Annual\_Fee  
3M

Txn. Count  
656K

Quarter-wise Analysis



Card_Type	Revenue	Interest_Earned	Annual_Fees	Acq_Cost
Diners Club	1.14M	0.16M	0.02M	6.6K
Infinia	2.45M	0.37M	0.06M	17.5K
Regular	46.14M	6.50M	2.69M	888.0K
Signature	5.59M	0.81M	0.19M	60.9K
Total	55.32M	7.84M	2.95M	972.9K

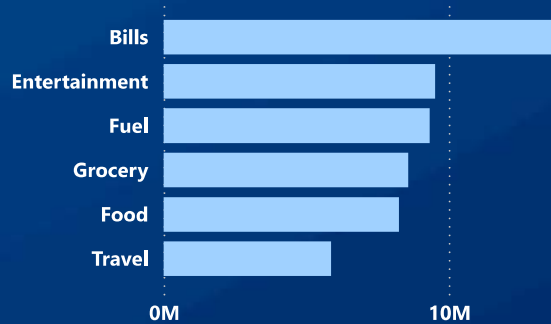
Avg\_CSS



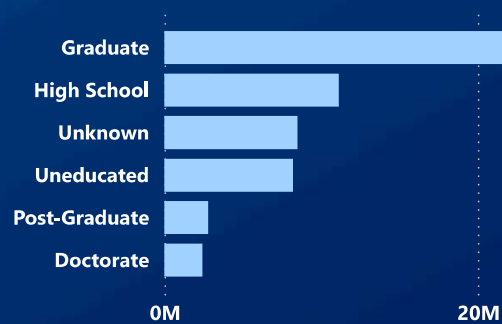
Avg\_Utilization\_Ratio



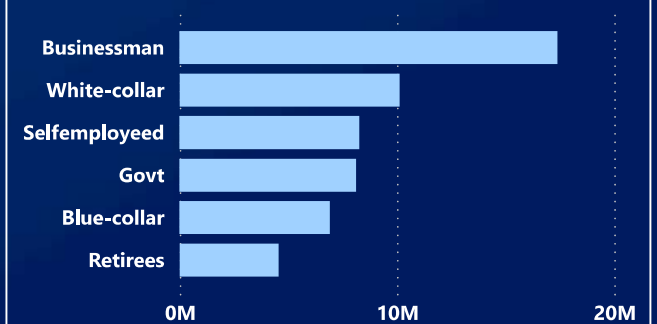
Revenue by Exp Type



Revenue by Education



Revenue by Customer Job



Week\_Start\_Date

All

Diners Club Infinia Regular Signature

Q1 Q2 Q3 Q4

F M Low Med High

Revenue by Use Chip

