

Credit Card Customer Report

Total Revenue

55.3M

Total Interest

7.8M

Income

576M

CSS

3.19

Q4

Q3

Q2

Q1

Week Start Date

All

Silver

Blue

Gold

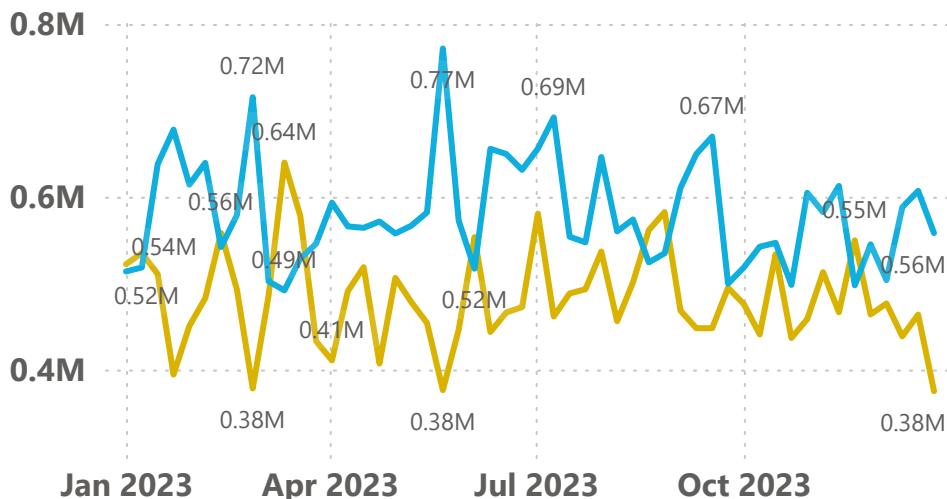
Platinum

Swipe


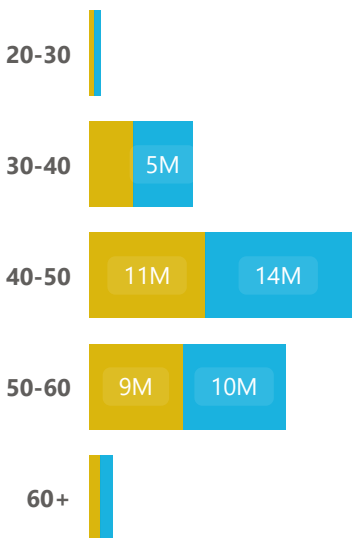
Online

Chip

Revenue VS Gender

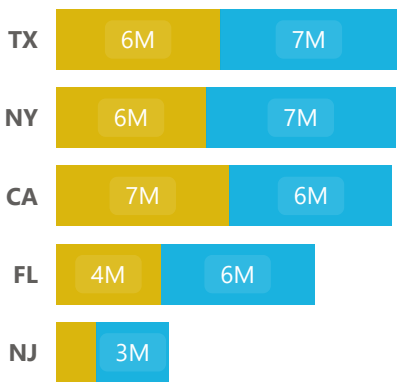


Revenue by Age Group

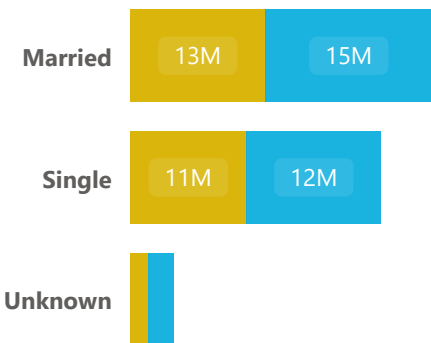


Customer_Job	Sum of Revenue	Sum of Total_Trans_Amt	Sum of Income
Blue-collar	69,04,278.57	54,88,838	7,22,62,158
Businessman	1,73,87,832.31	1,42,85,412	18,69,59,919
Govt	81,11,701.37	65,07,875	8,87,73,989
Retirees	45,35,184.24	36,23,120	4,86,75,030
Selfemployed	82,61,757.81	63,95,026	7,53,13,288
White-collar	1,01,14,655.93	82,21,742	10,39,30,055
Total	5,53,15,410.23	4,45,22,013	57,59,14,439

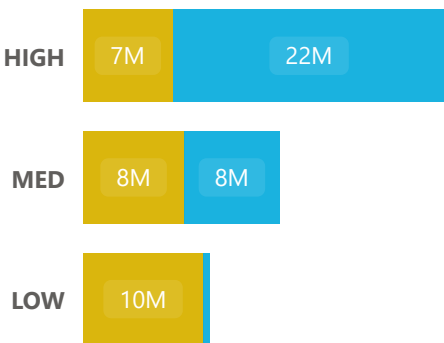
TOP 5 States



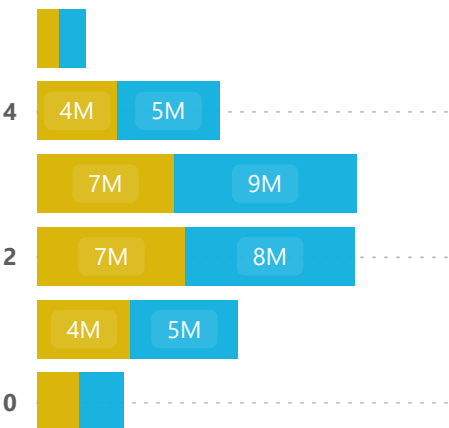
Revenue by Marital status



Revenue by Income Group



Revenue by Dependent



Revenue by Education

