

# Credit Card Transaction Report

Revenue  
55M

Tnxs Amount  
45M

Intt. Earned  
8M

Trans Vol.  
655.7K

Week\_Start\_Date

All



Q4

Q3

Q2

Q1

Med

Low

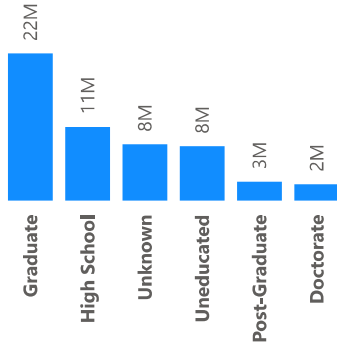
High

Card Category	Revenue	Total Trans Amt	Interest Earned
Platinum	1135608	953314	161629
Gold	2454072	2024078	373784
Silver	5586332	4586746	812081
Blue	46139398	36957875	6495888
Total	55315410	44522013	7843382

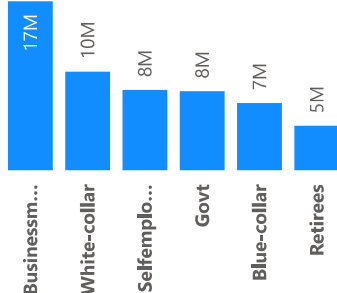
Revenue and Total Transaction Count



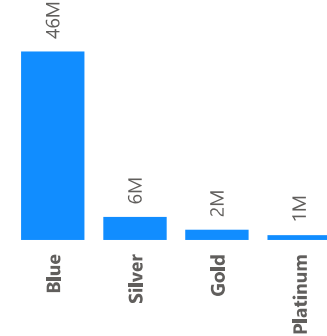
Revenue by Education Type



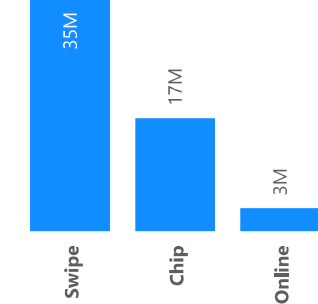
Revenue by Job Type



Revenue by Card Type



Revenue by Use Chip



Revenue by Expenditure Type

