



# Sales Dashboard

Category

Furniture

Office Supplies

Technology

Year

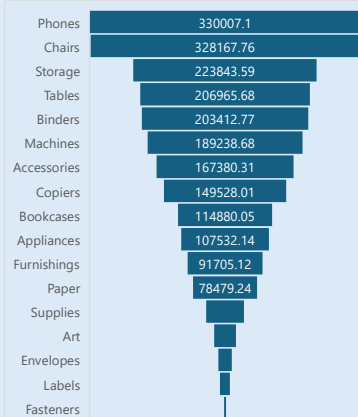
2014

2015

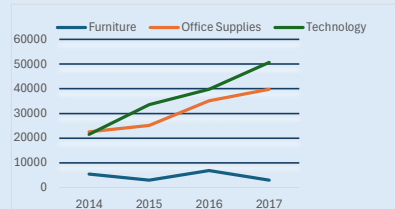
2016

2017

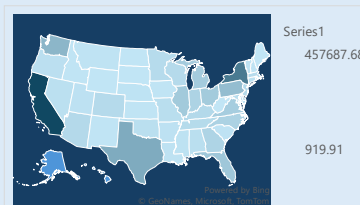
## Sales By Category



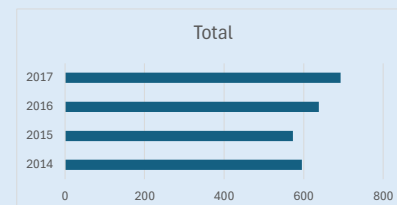
## Profit Gain Over Time



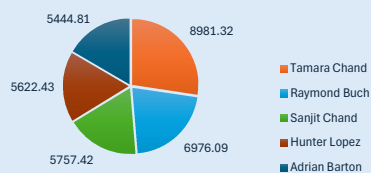
## Sales By State



## Customer Count



## Top 5 Customers



## Monthly Sales

