

Tracing problem 1

Welcome to the Graphical shapes program

1: rectangle

2: square

3: equilateral triangle

4: right angled triangle

5: rhombus

6: exit

Choose the shape you want to draw or exit: 9

Invalid try again!

Choose the shape you want to draw or exit: 1

What is your board type? #


Enter rectangle length: 6

Enter rectangle width: 4

1)Continue

2)Exit

_1



```
#####  
#           #  
#           #  
#           #  
#           #  
#           #  
#           #  
#####
```

Choose the shape you want to draw or exit: 2

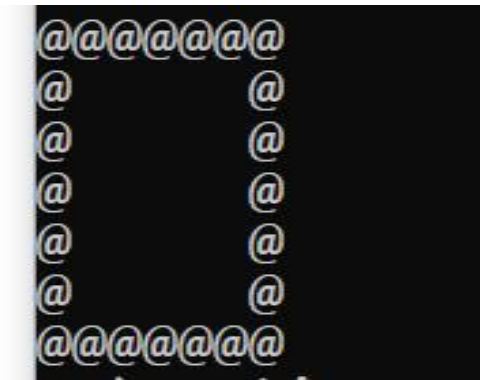
What is your board type? @

Enter square length: 5

1)Continue

2)Exit

_1



Choose the shape you want to draw or exit: 3

What is your board type? ^

Enter triangle base: 5

1)Continue

2)Exit

_1




Choose the shape you want to draw or exit: 4

What is your board type? *

Enter triangle base: 10

Enter triangle hight: 5



1)Continue

2)Exit

_1

Choose the shape you want to draw or exit: 5

What is your board type? &

Enter rhombus length: 4

1)Continue

2)Exit

_2

Thank you for using our program

