

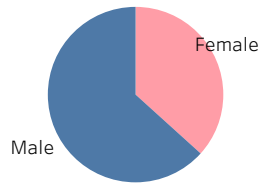


Attrition Rate

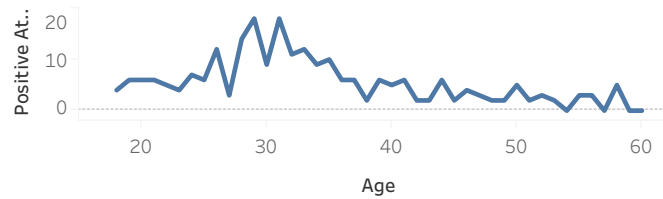
Number of Attrition	Number of Employees	Attrition Percent
237	1,470	16.12%

Personal Parameters Affecting Attrition

Gender



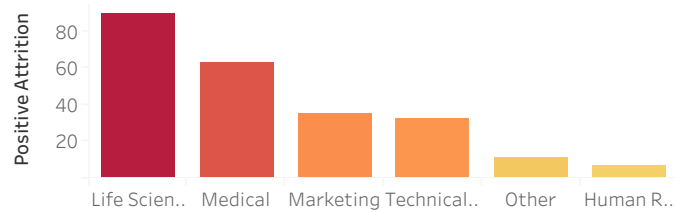
Age



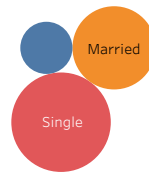
Work Life Balance



Education Field



Marital Status



Distance from Home

