




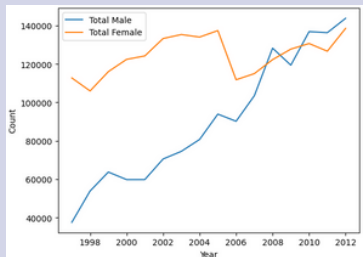
INFORGRAPHICS

Departures for foreign employment through private sources & through agencies - 1997 to 2012



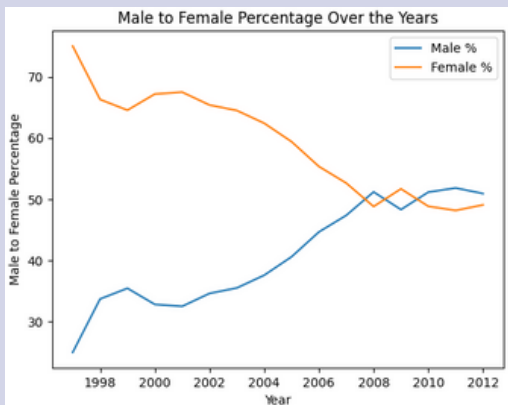
Male Female

From 1997 to 2012 42.1% **male** and 57.9% **female** have departed for foreign employment



Year on Year Male Female Departures

There is an increasing trend of male departures



Male to Female Percentage Over the Years

With time male to female departure ratio has become almost the same 1998 --> Male=24.9%, Female= 75.1% 2012-->Male= 50.9%, Female=49.1%



Private Sources Vs. Agencies



67.5%

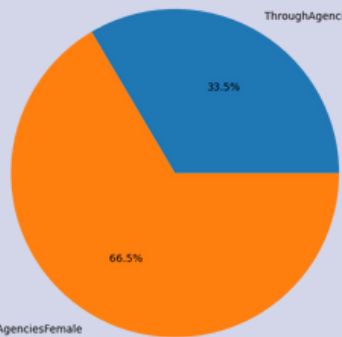
of departures have happened through agencies throughout the years

There is an

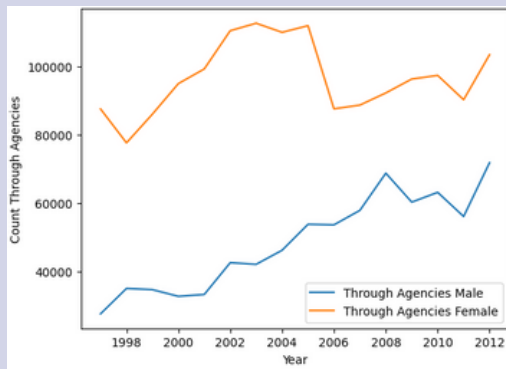
INCREASING TREND

of departures through both private sources and agencies from 1997 to 2012

Through Agencies Male vs Through Agencies Female

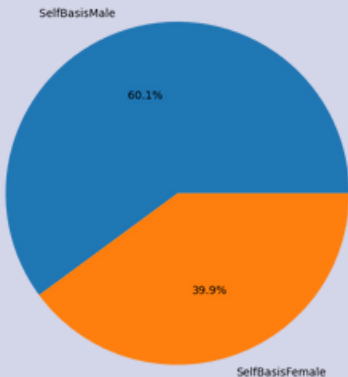


Most of the Females have departed through agencies

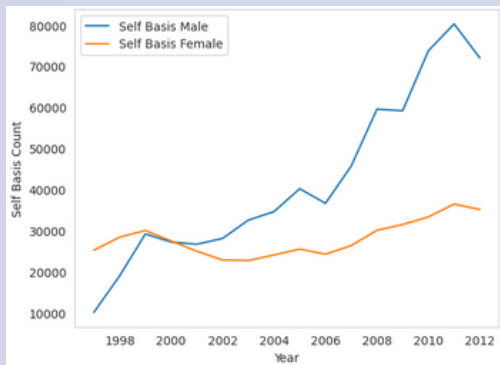


There has been a drop in females departing to foreign employment through agencies in 2006

Self Basis Male vs Self Basis Female



Most of the Males have departed through private sources



There is an increasing trend of males departing through private sources