

Credit Card transaction report

55M

Sum of Revenue

45M

Total Transaction Amt

8M

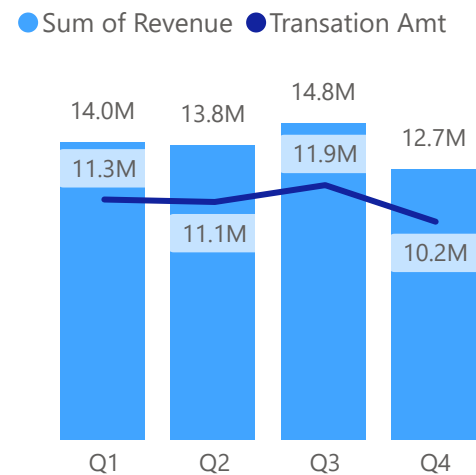
Total Interest Earned

656K

Total Transactions

Card_Category	Sum of Revenue	Sum of Total_Trans_Amt	Sum of Interest_Earned
Blue	46,139,397.74	36957875	6,495,887.74
Gold	2,454,072.16	2024078	373,784.16
Platinum	1,135,608.05	953314	161,629.05
Silver	5,586,332.28	4586746	812,081.28
Total	55,315,410.23	44522013	7,843,382.23

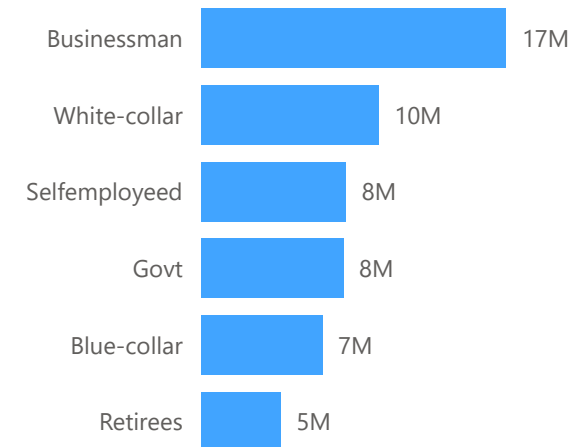
Sum of Revenue and Transation Amt by Qtr



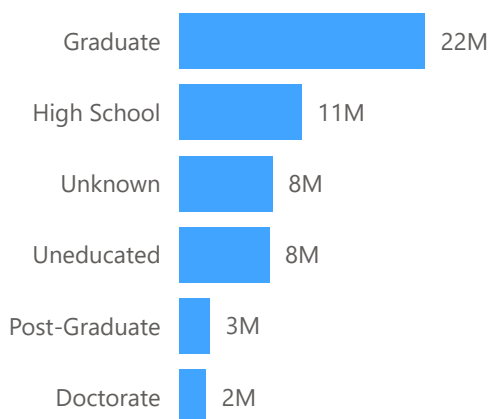
Sort by

Date Income Gender Card Type

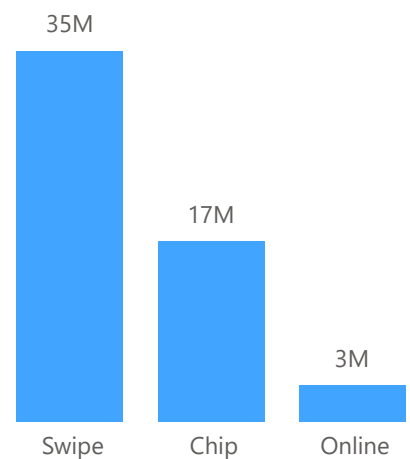
Sum of Revenue by Customer_Job



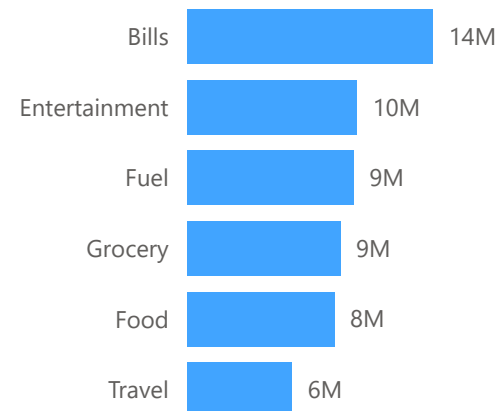
Revenue by education level



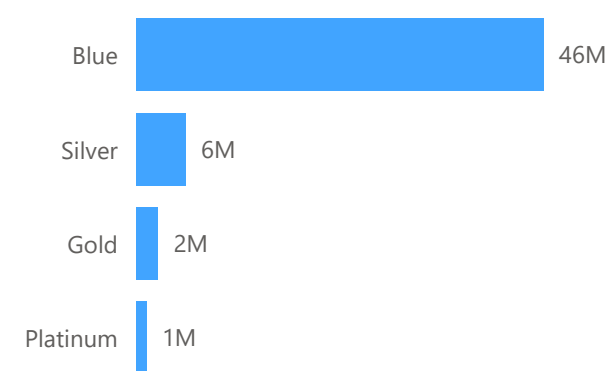
Revenue by usage



Revenue by Expense type



Sum of Revenue by Card_Category



Credit Card customer report

55M

Sum of Revenue

45M

Total Transaction Amt

8M

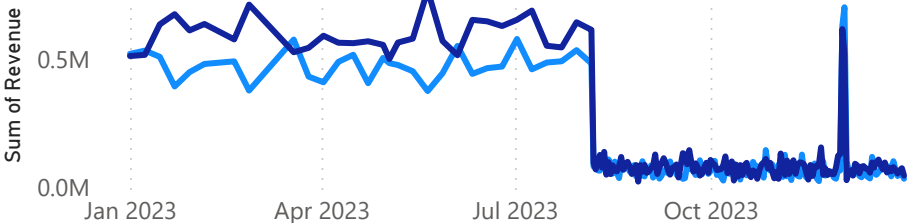
Total Interest Earned

3.2

Satisfaction_Score

Sum of Revenue by Year, Month, Day and Gender

Gender ● F ● M



Customer_Job	Sum of Income	Sum of Interest_Earned	Sum of Revenue
Blue-collar	72262158	952,800.57	6,904,278.57
Businessman	186959919	2,539,390.31	17,387,832.31
Govt	88773989	1,160,016.37	8,111,701.37
Retirees	48675030	630,359.24	4,535,184.24
Selfemployeed	75313288	1,119,741.81	8,261,757.81
White-collar	103930055	1,441,073.93	10,114,655.93
Total	575914439	7,843,382.23	55,315,410.23

Date

Gender

Card Category

All

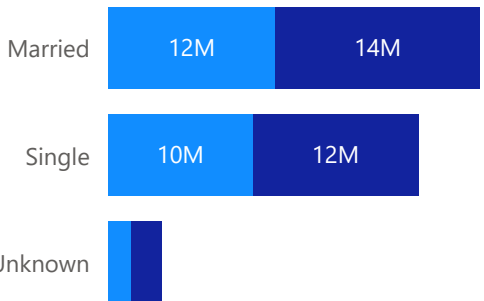
F

M

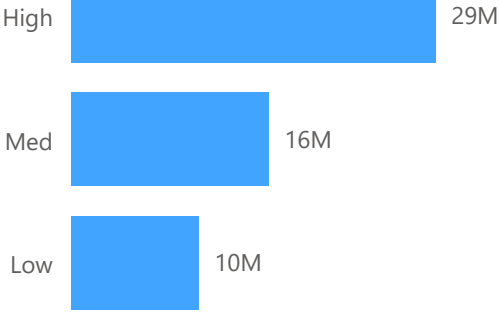
All

Revenue based on marital status

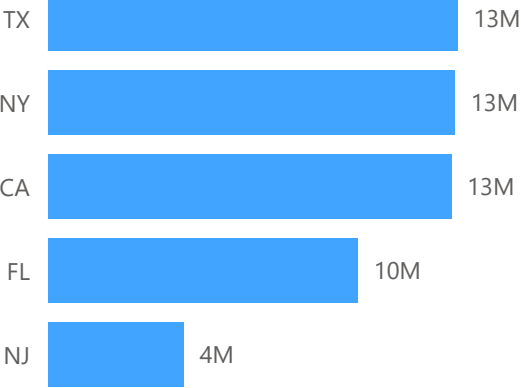
Gender ● F ● M



Revenue by Income



Revenue by state



Revenue by age group

Gender ● F ● M

