

# HR Analytics Project - Mayuri Patil

**Dashboard**

**Attrition by Travel**

**Q&A**



# HR Analytics Dashboard

Department

Human Resources

Research & Development

Sales

1470

Sum of Employee...

237

Attrition Count

16.12%

Attrition Rate

37

Average of Age

6.50K

Average Salary

7

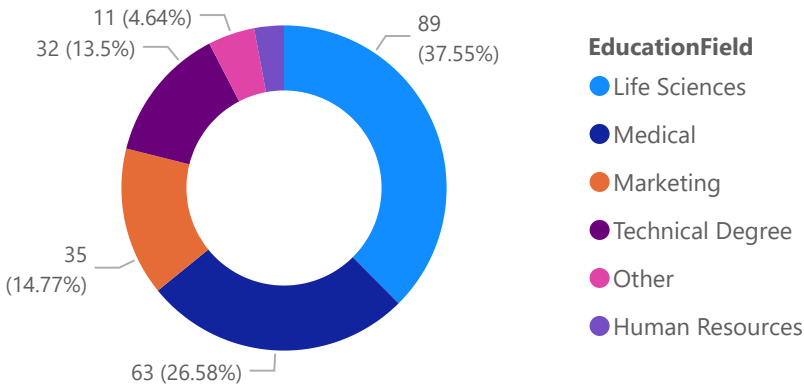
Average years

Attrition count by Gender

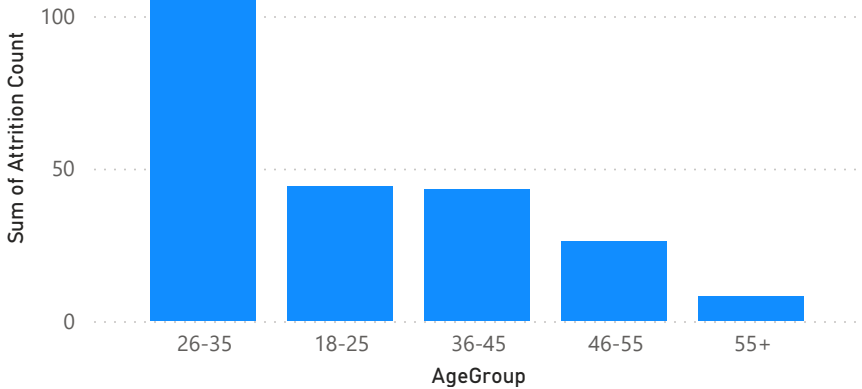
Male

Female

Sum of Attrition Count by EducationField

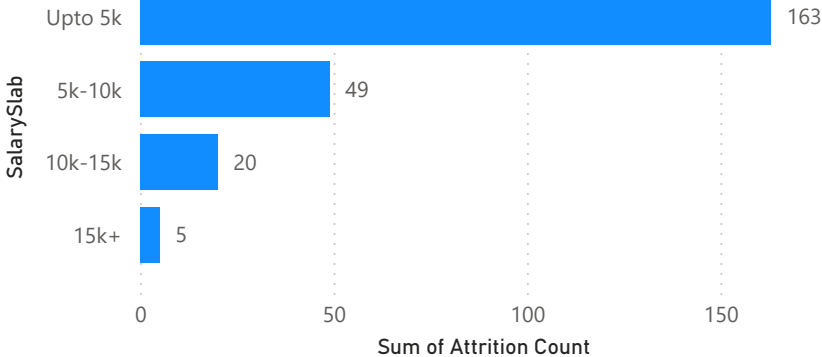


Sum of Attrition Count by AgeGroup

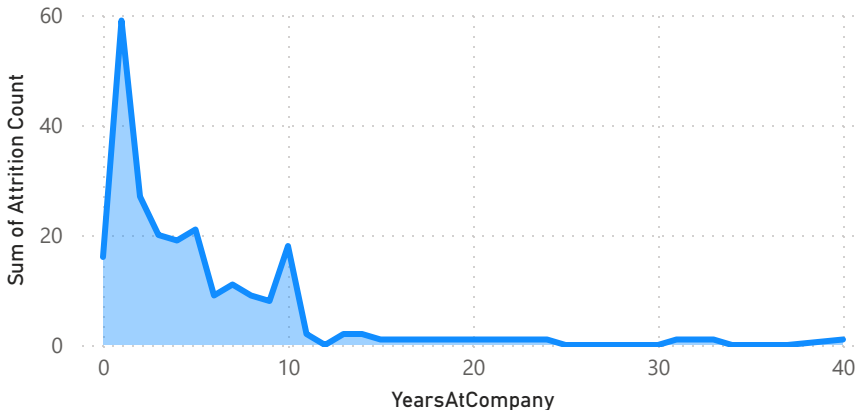


JobRole	1	2	3	4	Total
Healthcare Representative	2	2	1	4	9
Human Resources	5	2	3	2	12
Laboratory Technician	20	8	21	13	62
Manager	1	2	1	1	5
Manufacturing Director	2	2	4	2	10
Research Director	0	1	1	0	2
Research Scientist	13	10	15	9	47
Sales Executive	16	9	18	14	57
Sales Representative	7	10	9	7	33
Total	66	46	73	52	237

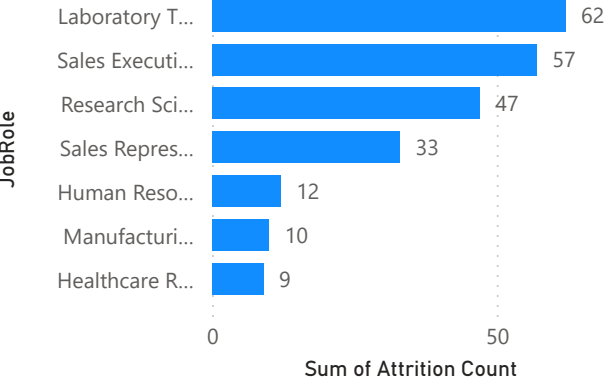
Attrition by Salary



Attrition by Year



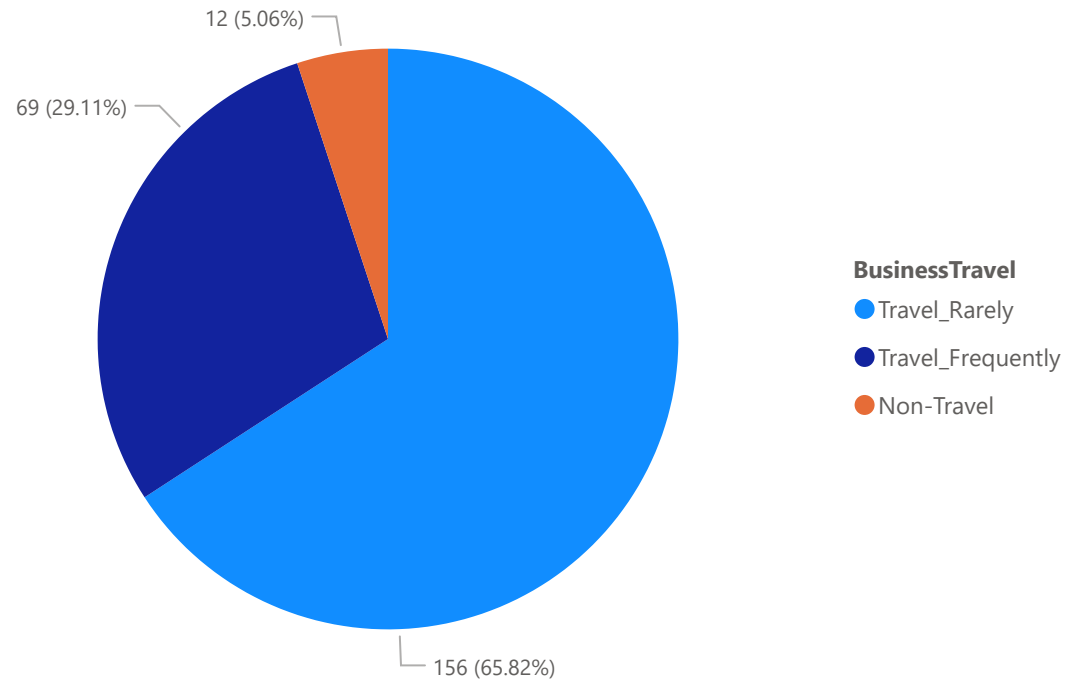
Attrition by JobRole





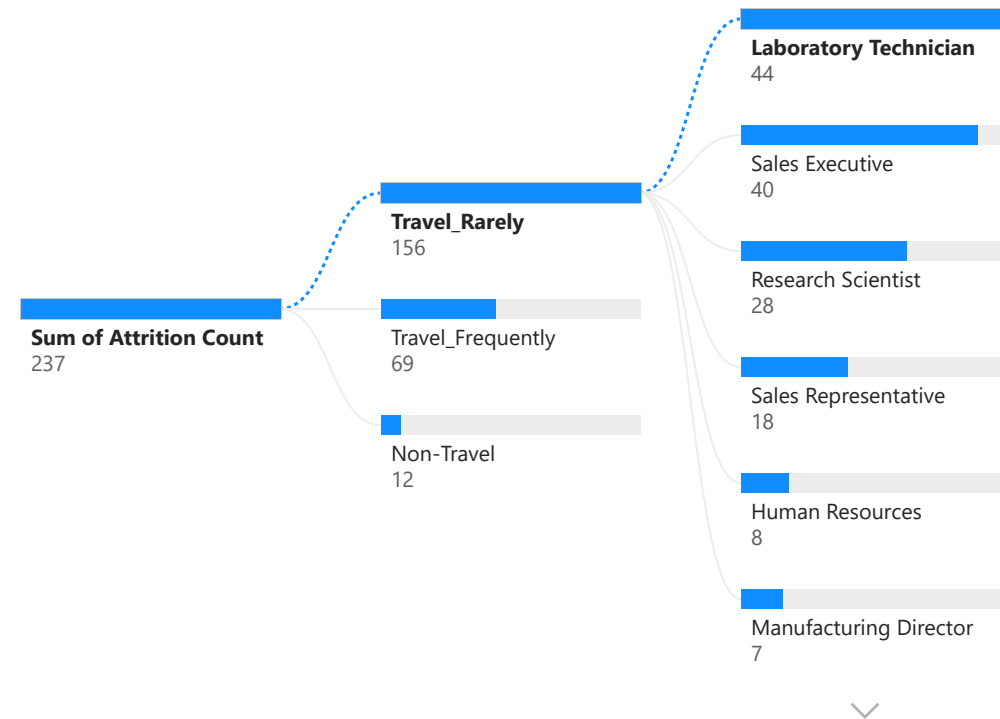
# HR Attrition by Travel

Sum of Attrition Count by BusinessTravel



BusinessTravel ×  
Travel\_Rarely

JobRole ×





# Q&A

Help Q&A understand people better by adding synonyms.

Add synonyms now



YearsAtCompany, Attrtrion count by department,



Showing results for Department, year at company, and total attrition count



**Department** Human Resources Research & Development Sales

