



Credit Card Transaction Report

Revenue

55M

Count

656K

Amount

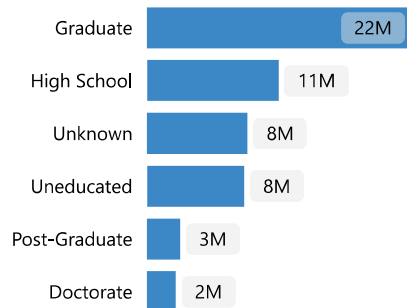
45M

Interest

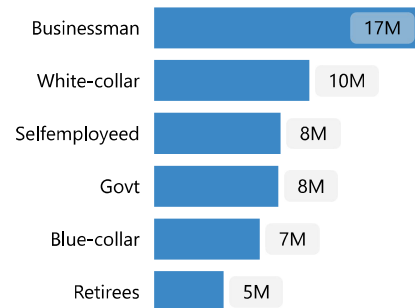
7.8M

Card_Category	Sum of Revenue	Sum of Total_Trans_Amt	Sum of Interest_Earned
Blue	46139398	36957875	6495888
Gold	2454072	2024078	373784
Platinum	1135608	953314	161629
Silver	5586332	4586746	812081
Total	55315410	44522013	7843382

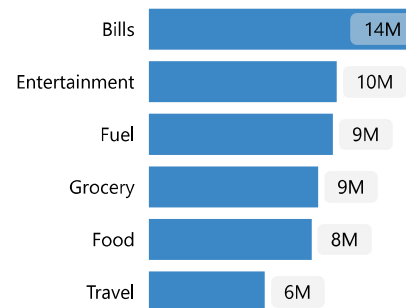
Revenue by Education



Revenue by Customer Job

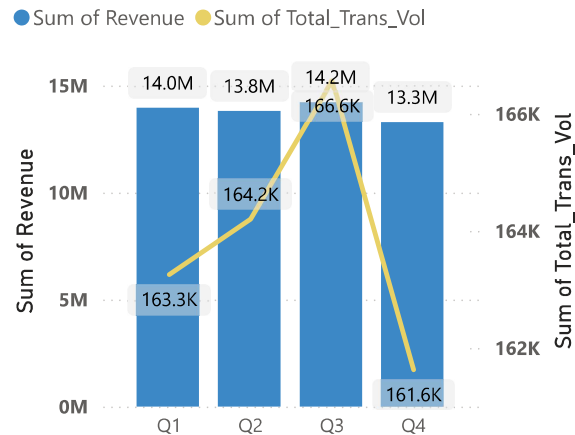


Revenue by Exp Type



60+ 30-40 40-50 50-60 20-30

Revenue and Total Transa Count by Qtr



Week_Start_Date

All

F

M

Middle

Low

High

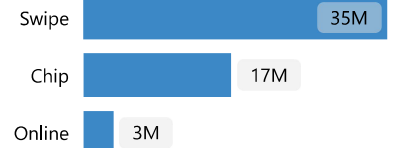
Q4

Q3

Q2

Q1

Revenue by Chip Usage



Revenue by Card Category

