



Tata Opening Price

5.44M

Tata Closing Price

5.44M

Hight Price

5.49M

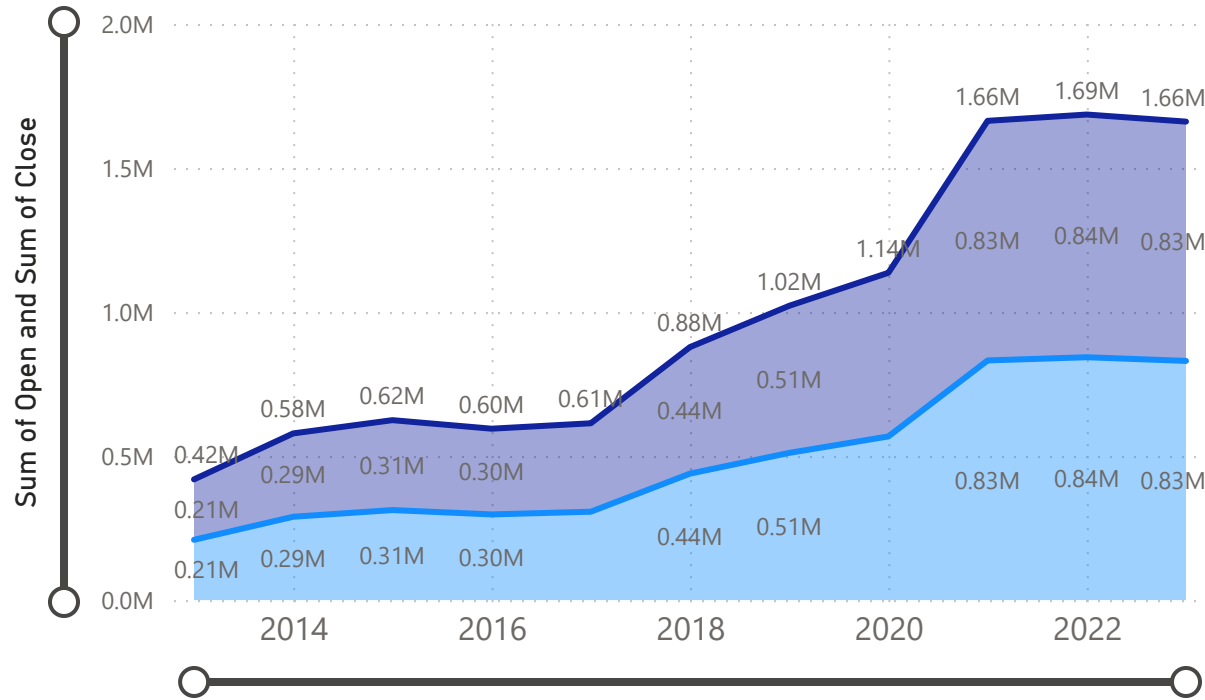
Low Price

5.38M

TCS Market Summary

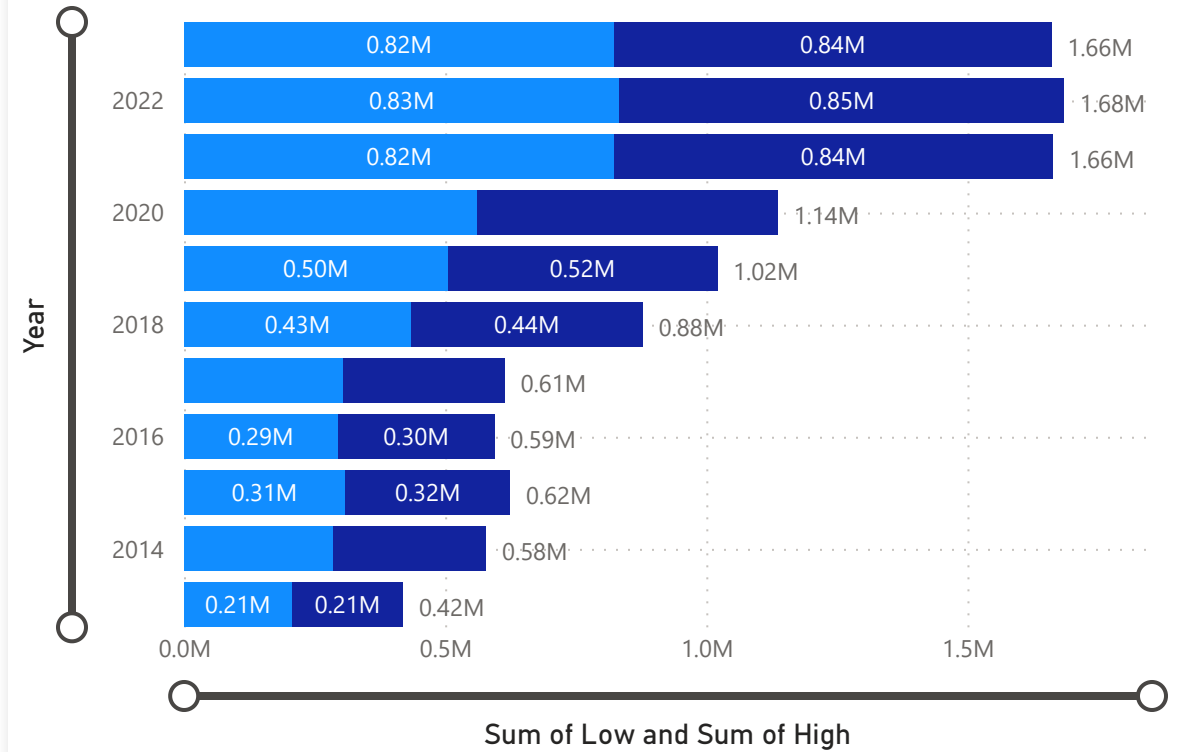
Open and Close Price

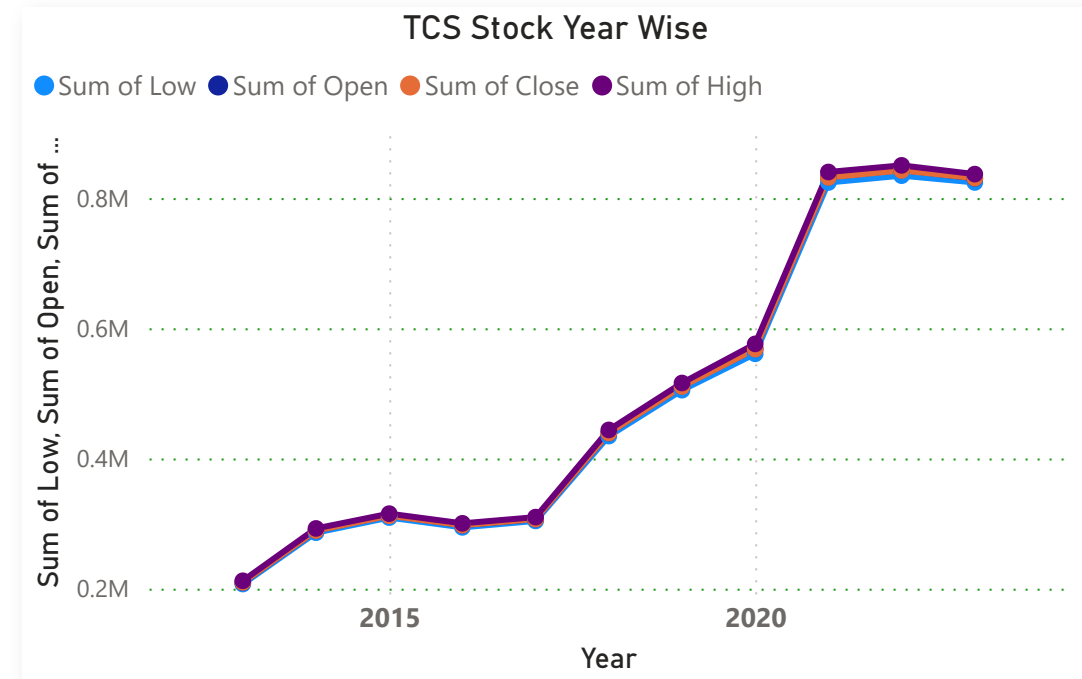
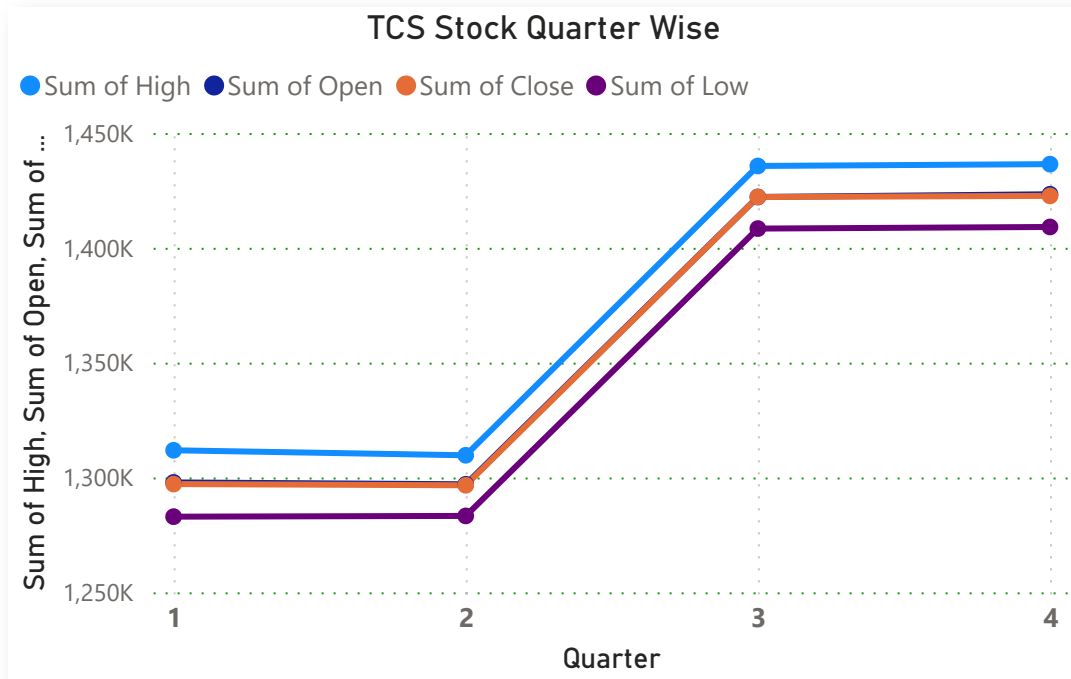
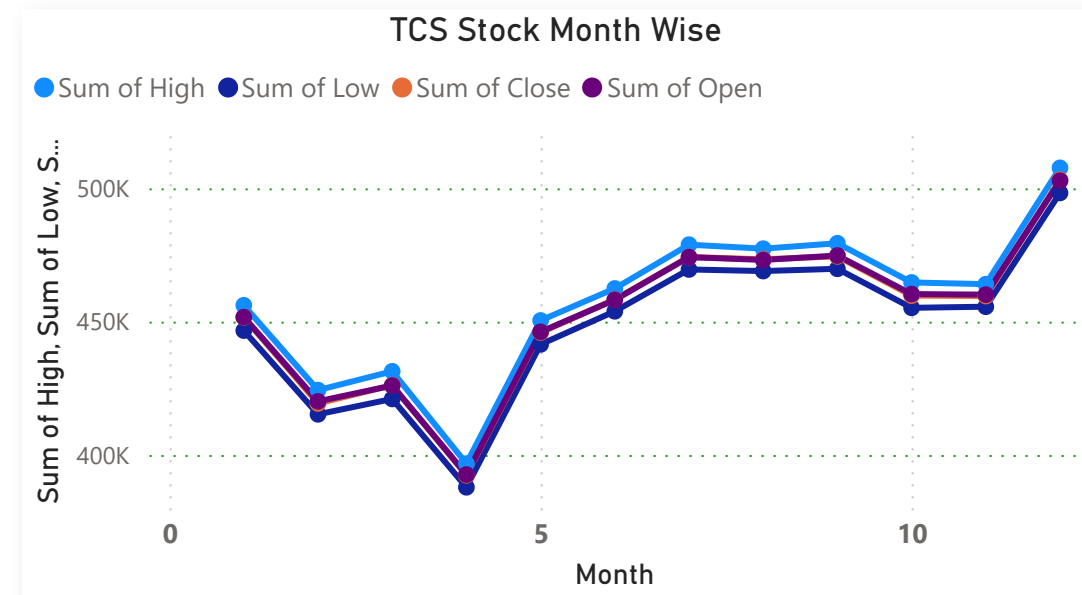
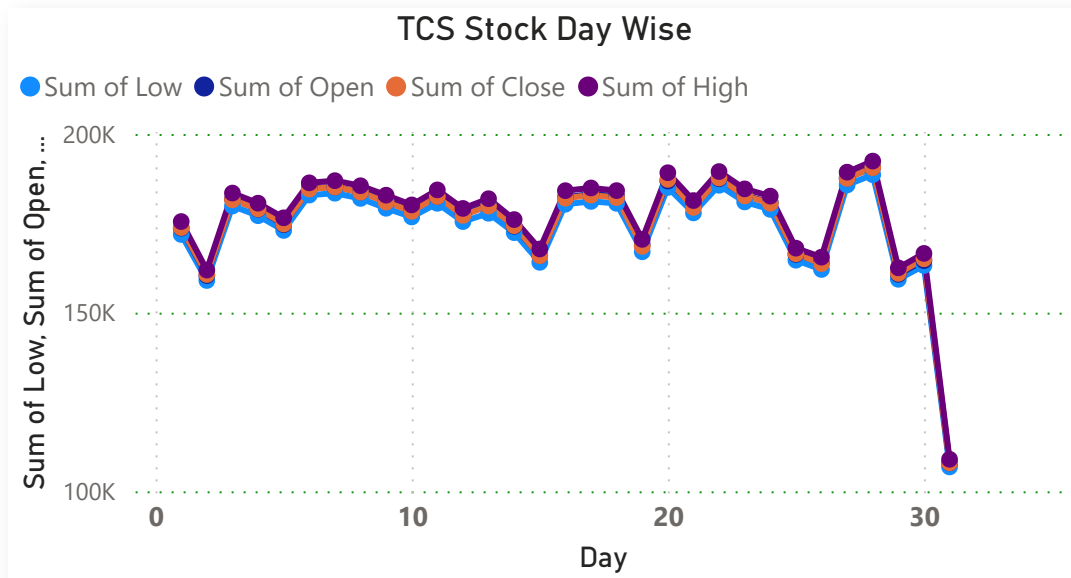
● Sum of Open ● Sum of Close



Sum of Low and Sum of High by Year

● Sum of Low ● Sum of High





Year	Quarter	Month	Day	Sum of Open	Sum of High	Sum of Low	Sum of Close
2022	Qtr 1	January	18	4,033.95	4,041.70	3,980.00	3,990.60
2022	Qtr 1	January	17	3,992.70	4,043.00	3,962.30	4,019.15
2022	Qtr 1	January	19	4,012.00	4,012.00	3,910.50	3,914.65
2021	Qtr 4	October	8	3,925.00	3,989.90	3,900.00	3,935.65
2021	Qtr 3	September	16	3,930.00	3,981.75	3,892.10	3,903.30
2021	Qtr 3	September	15	3,882.10	3,980.00	3,866.00	3,954.55
2022	Qtr 1	January	10	3,978.00	3,978.00	3,861.00	3,879.85
2022	Qtr 1	January	14	3,877.85	3,977.00	3,860.05	3,968.15
2022	Qtr 1	January	13	3,918.00	3,923.00	3,857.00	3,897.90
2022	Qtr 1	January	11	3,856.00	3,925.00	3,856.00	3,915.90
2021	Qtr 3	September	24	3,890.00	3,944.40	3,855.00	3,871.30
2021	Qtr 3	September	22	3,862.50	3,896.85	3,852.45	3,862.15
2022	Qtr 1	January	12	3,925.00	3,929.00	3,836.55	3,859.90
2021	Qtr 3	September	23	3,870.00	3,879.00	3,835.00	3,869.25
2023	Qtr 4	December	18	3,858.10	3,929.00	3,830.15	3,859.20
2021	Qtr 3	September	14	3,849.95	3,896.50	3,825.00	3,885.90
2021	Qtr 3	September	21	3,858.00	3,871.55	3,821.65	3,862.95
2021	Qtr 4	October	7	3,830.00	3,899.00	3,820.05	3,892.90
2022	Qtr 1	February	3	3,851.00	3,882.50	3,816.05	3,824.60
2021	Qtr 3	September	6	3,849.70	3,877.60	3,814.00	3,852.00
2022	Qtr 1	January	5	3,865.00	3,870.00	3,812.40	3,860.95
Total				5,440,377.22	5,493,605.04	5,383,684.91	5,438,486.52