









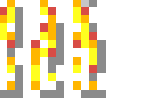



TFPF processing important paths

Symbols explanation

	Barrel/vessel		Chemical reactor		Lab electrolyser
	Ore washer		Fluidized bed reactor		Electrolytic bath
	Bronze tub		Evaporator		Muffle furnace
	Firepit/forge		Chemically resistant oven		
	Standard furnace				

