

credit card transaction report

total revenue

55M

Total Transaction

45M

Transaction count

656K

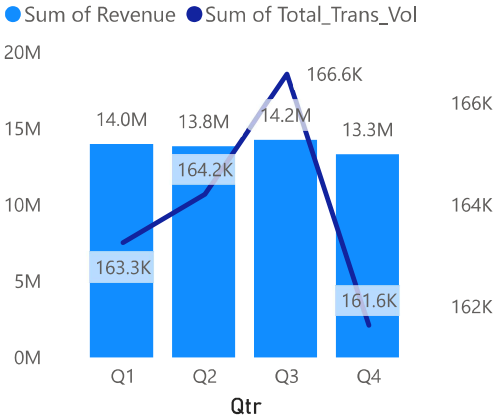
Total Interest

7.84M

Card_Category	Sum of Revenue	Sum of Total_Trans_Amt	Sum of Interest_Earned
Blue	46139398	36957875	64,95,887.74
Gold	2454072	2024078	3,73,784.16
Platinum	1135608	953314	1,61,629.05
Silver	5586332	4586746	8,12,081.28
Total	55315410	44522013	78,43,382.23



QTR Revenue Transaction count



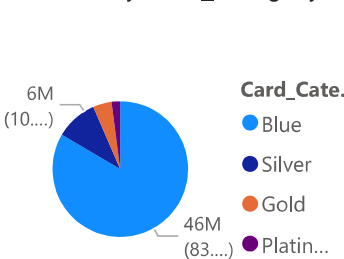
Week_Start_Date

All

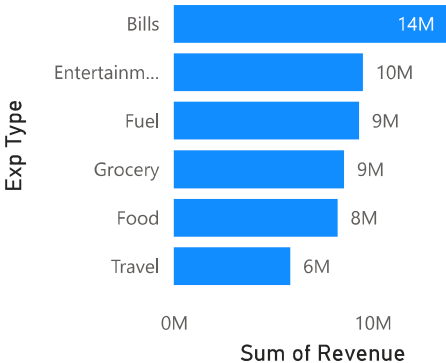
Count of Client_Num by Gender



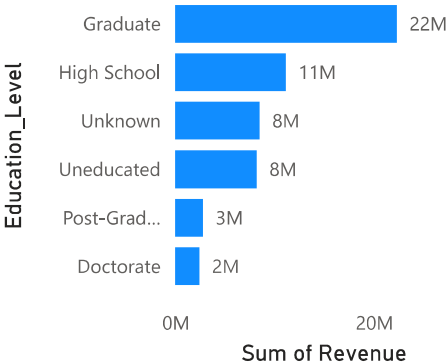
Revenue by Card_Category



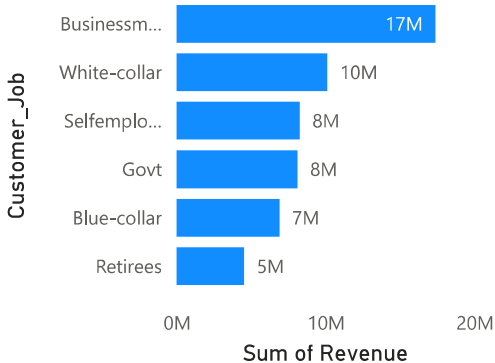
Revenue by Expenditure Type



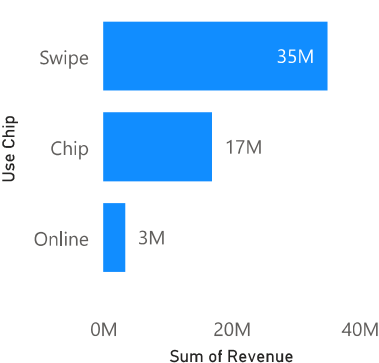
Revenue by Education



Revenue by Customer_Job



Revenue by Use Chip



Credit Card Customer Report



Week_Start_Date

All

total revenue

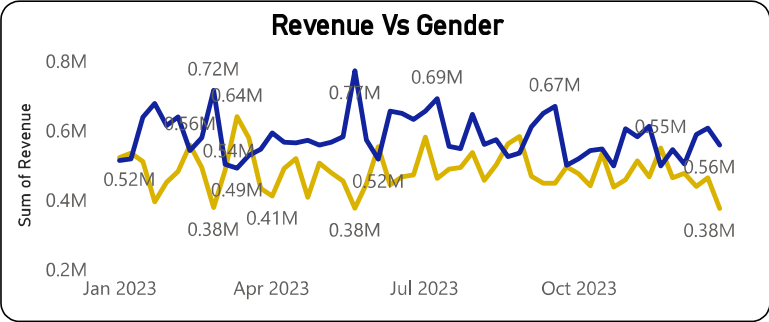
55M

Total Interest

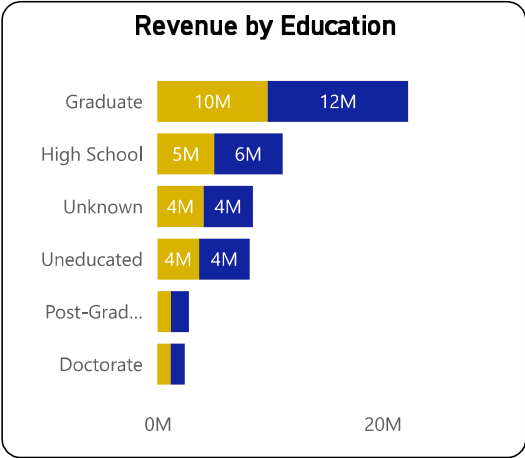
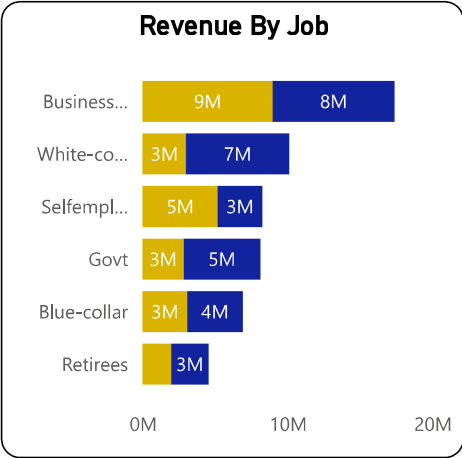
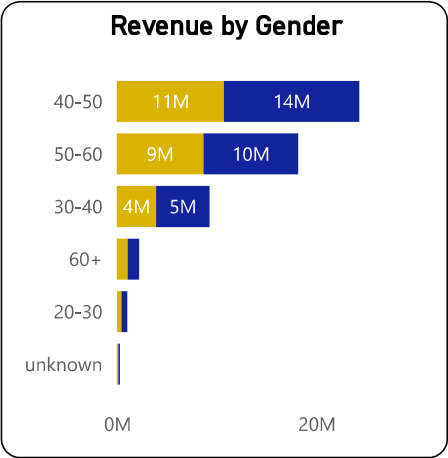
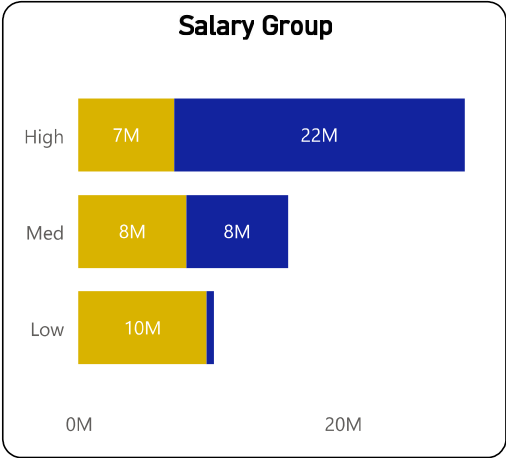
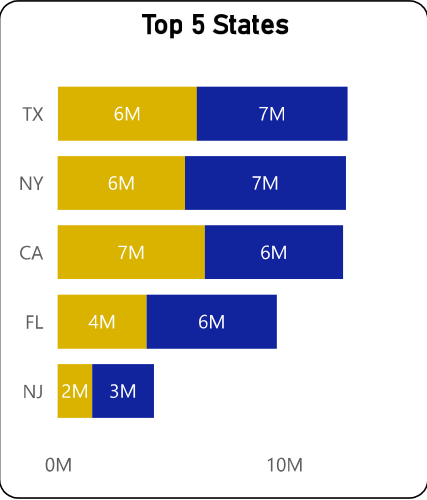
7.84M

CSS

32K



Customer_Job	Sum of Revenue	Sum of Total_Trans_Amt	Sum of Total_Trans_Cnt
Businessman	17387832	14285412	186
White-collar	10114656	8221742	103
Selfemployeed	8261758	6395026	75
Govt	8111701	6507875	88
Blue-collar	6904279	5488838	72
Retirees	4535184	3623120	48
Total	55315410	44522013	575



credit card transaction report

total revenue

55M

Total Transaction

45M

Transaction count

656K

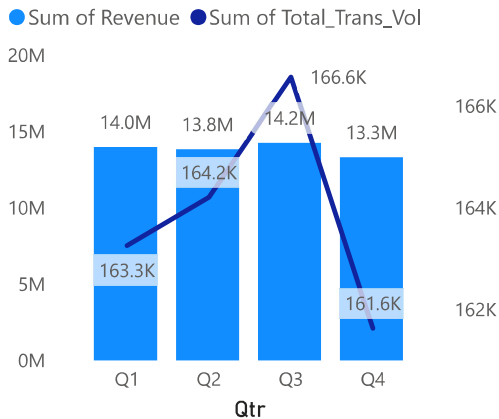
Total Interest

7.84M

Card_Category	Sum of Revenue	Sum of Total_Trans_Amt	Sum of Interest_Earned
Blue	46139398	36957875	64,95,887.74
Gold	2454072	2024078	3,73,784.16
Platinum	1135608	953314	1,61,629.05
Silver	5586332	4586746	8,12,081.28
Total	55315410	44522013	78,43,382.23



QTR Revenue Transaction count



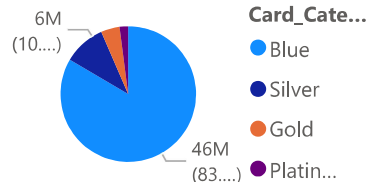
Week_Start_Date

All

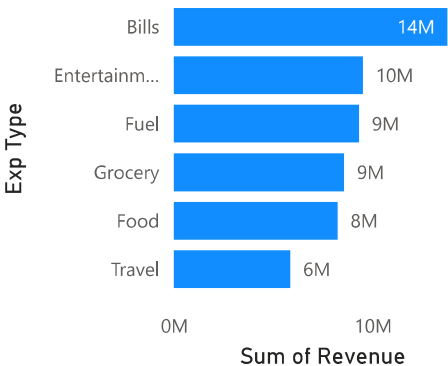
Count of Client_Num by Gender



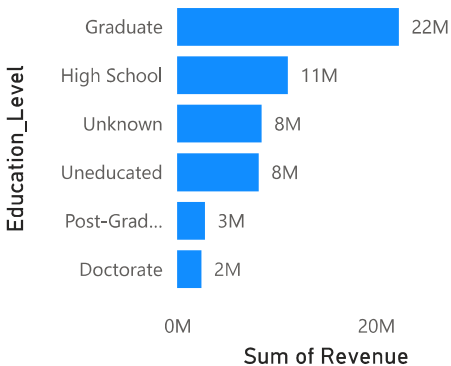
Revenue by Card_Category



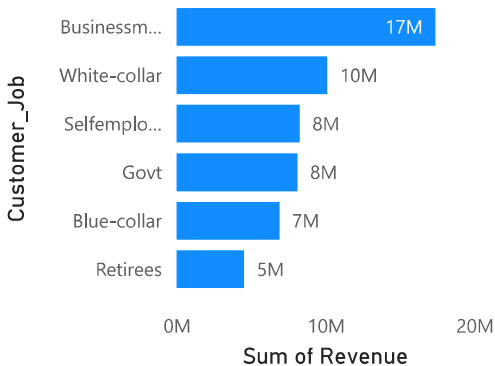
Revenue by Expenditure Type



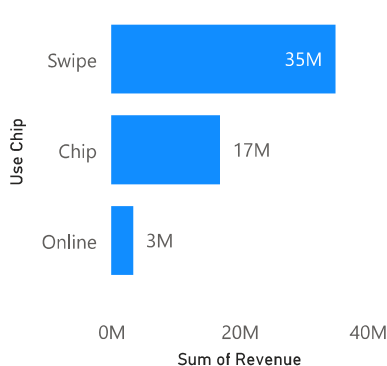
Revenue by Education



Revenue by Customer_Job



Revenue by Use Chip



Credit Card Customer Report



Week_Start_Date

All

total revenue

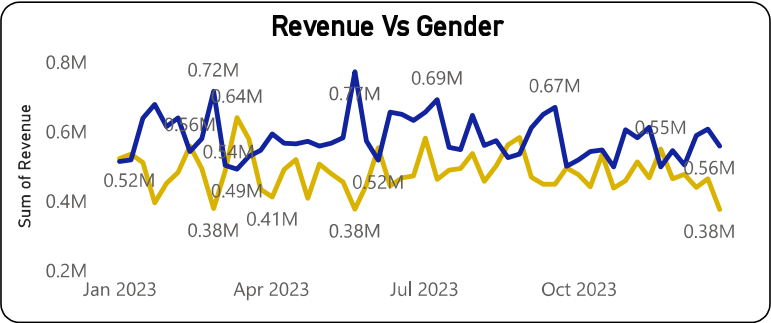
55M

Total Interest

7.84M

CSS

32K



Customer_Job	Sum of Revenue	Sum of Total_Trans_Amt	Sum of Total_Trans_Cnt
Businessman	17387832	14285412	186
White-collar	10114656	8221742	103
Selfemployeed	8261758	6395026	75
Govt	8111701	6507875	88
Blue-collar	6904279	5488838	72
Retirees	4535184	3623120	48
Total	55315410	44522013	575

