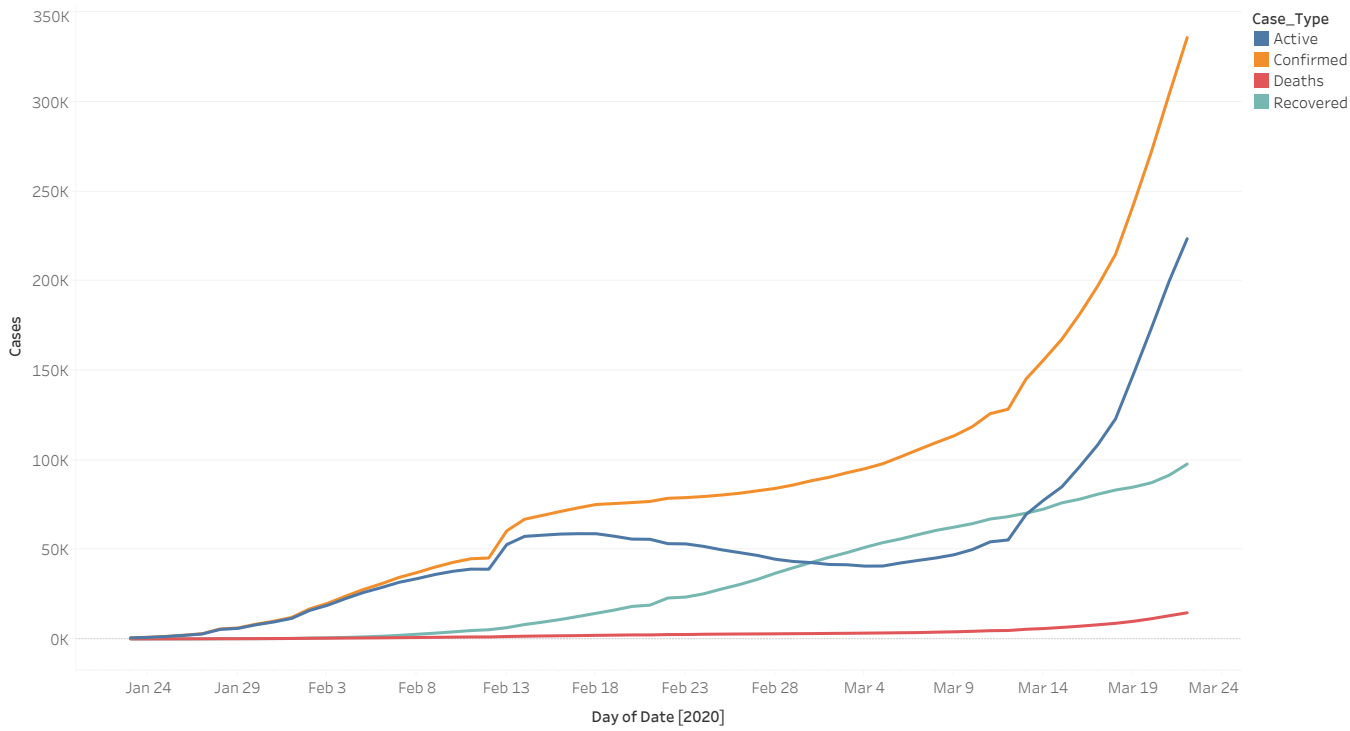
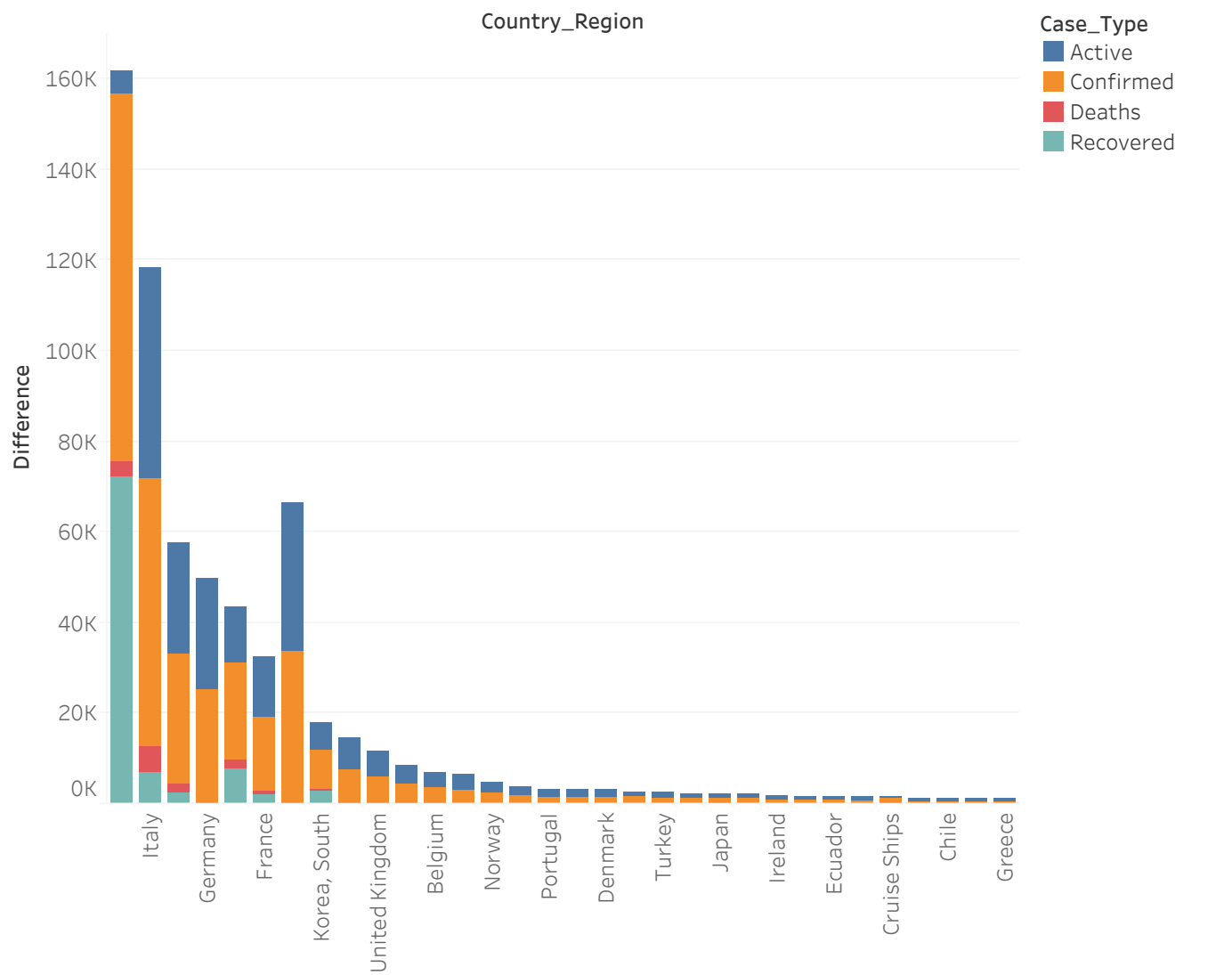


Overview



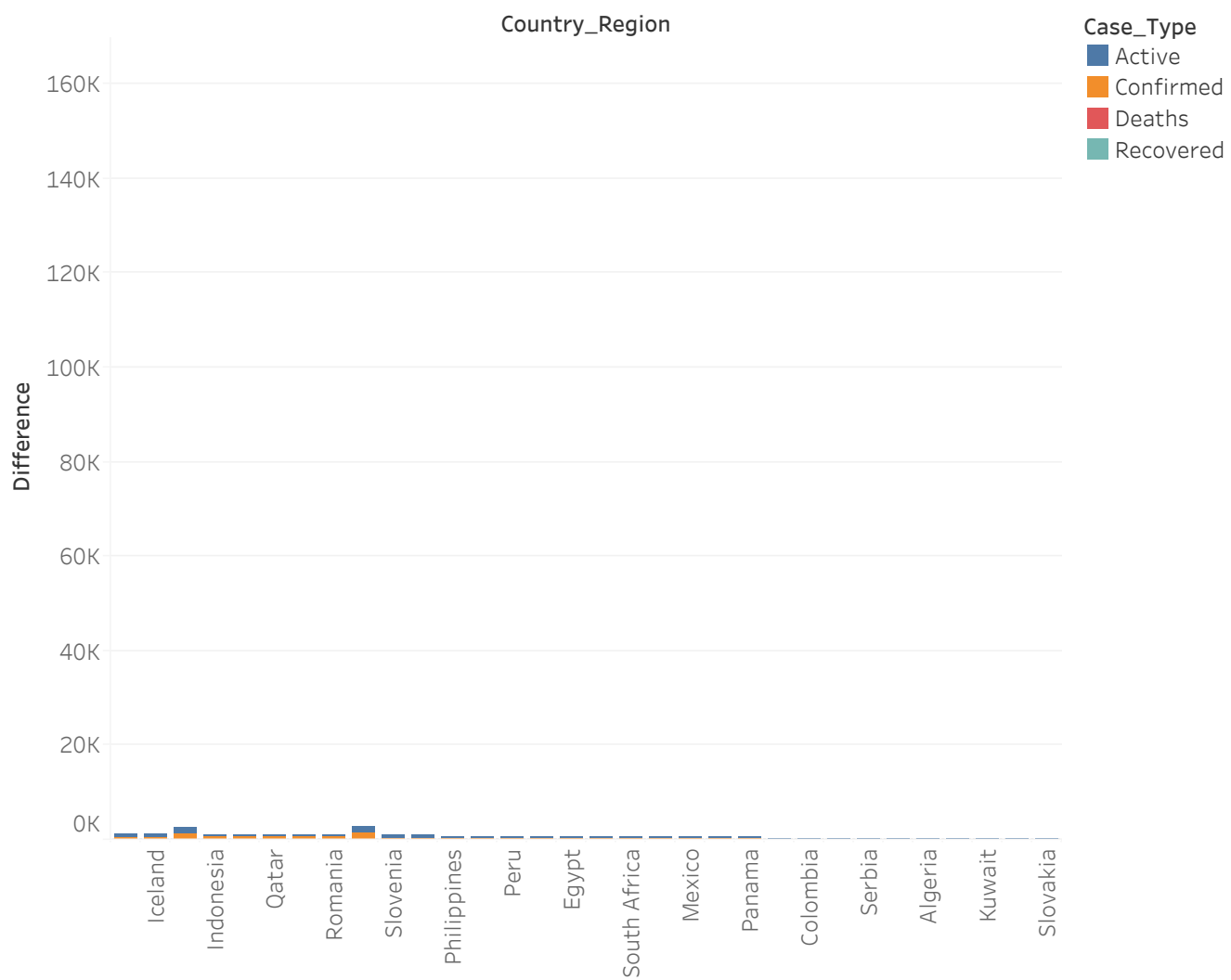
The trend of sum of Cases for Date Day. Colour shows details about Case_Type. Details are shown for Case_Type.

Country Vs Cases



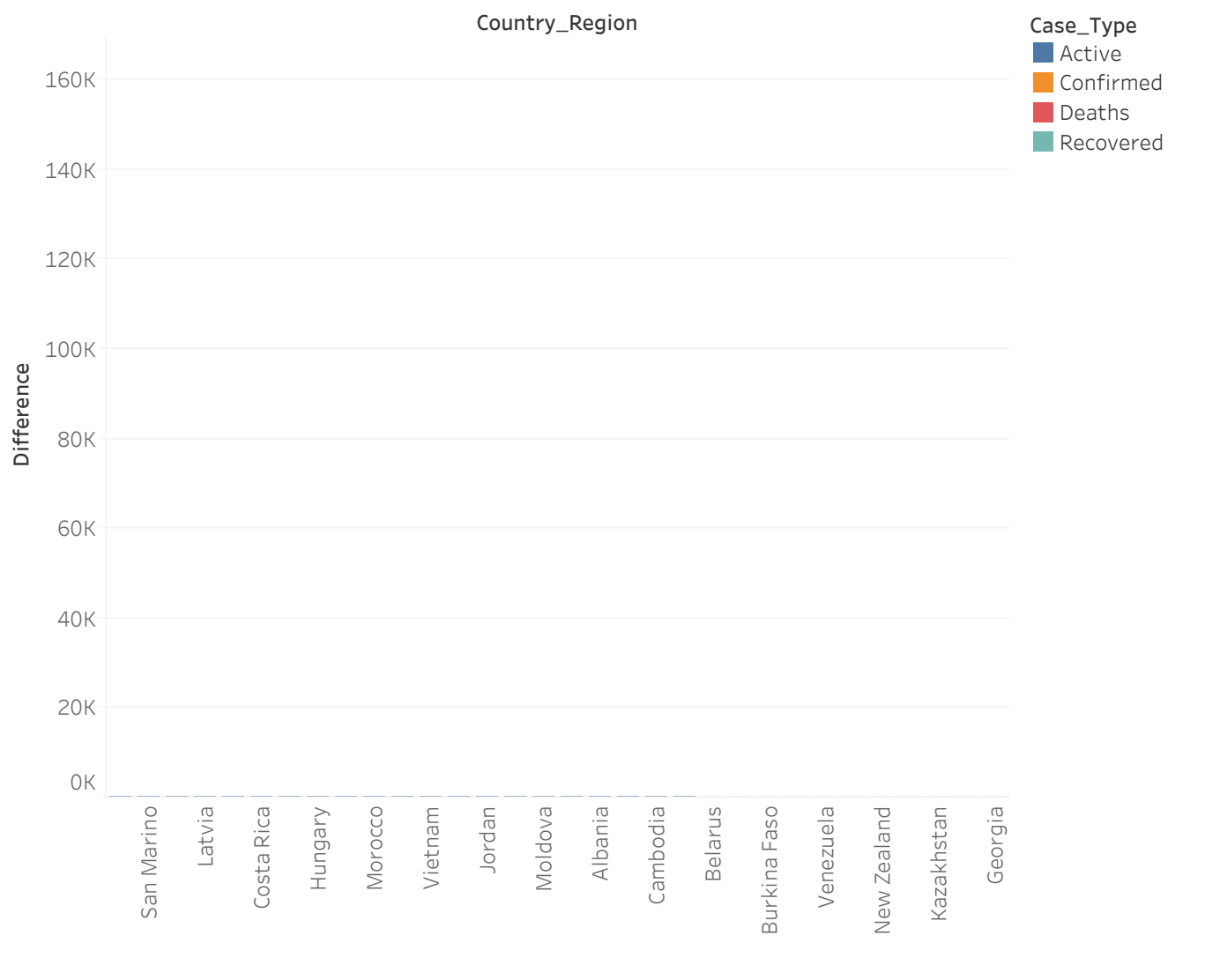
Sum of Difference for each Country_Region. Colour shows details about Case_Type.

Country Vs Cases



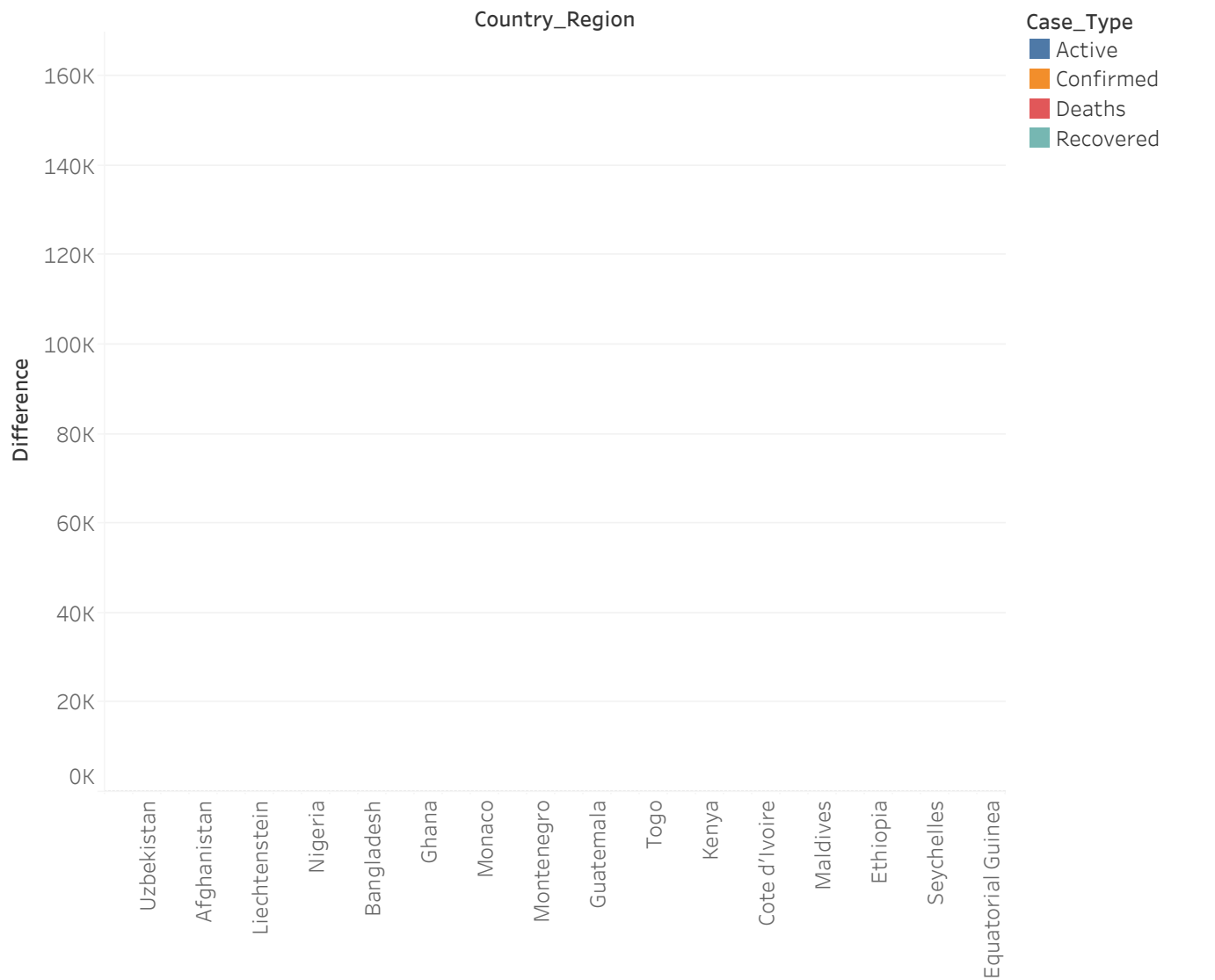
Sum of Difference for each Country_Region. Colour shows details about Case_Type.

Country Vs Cases



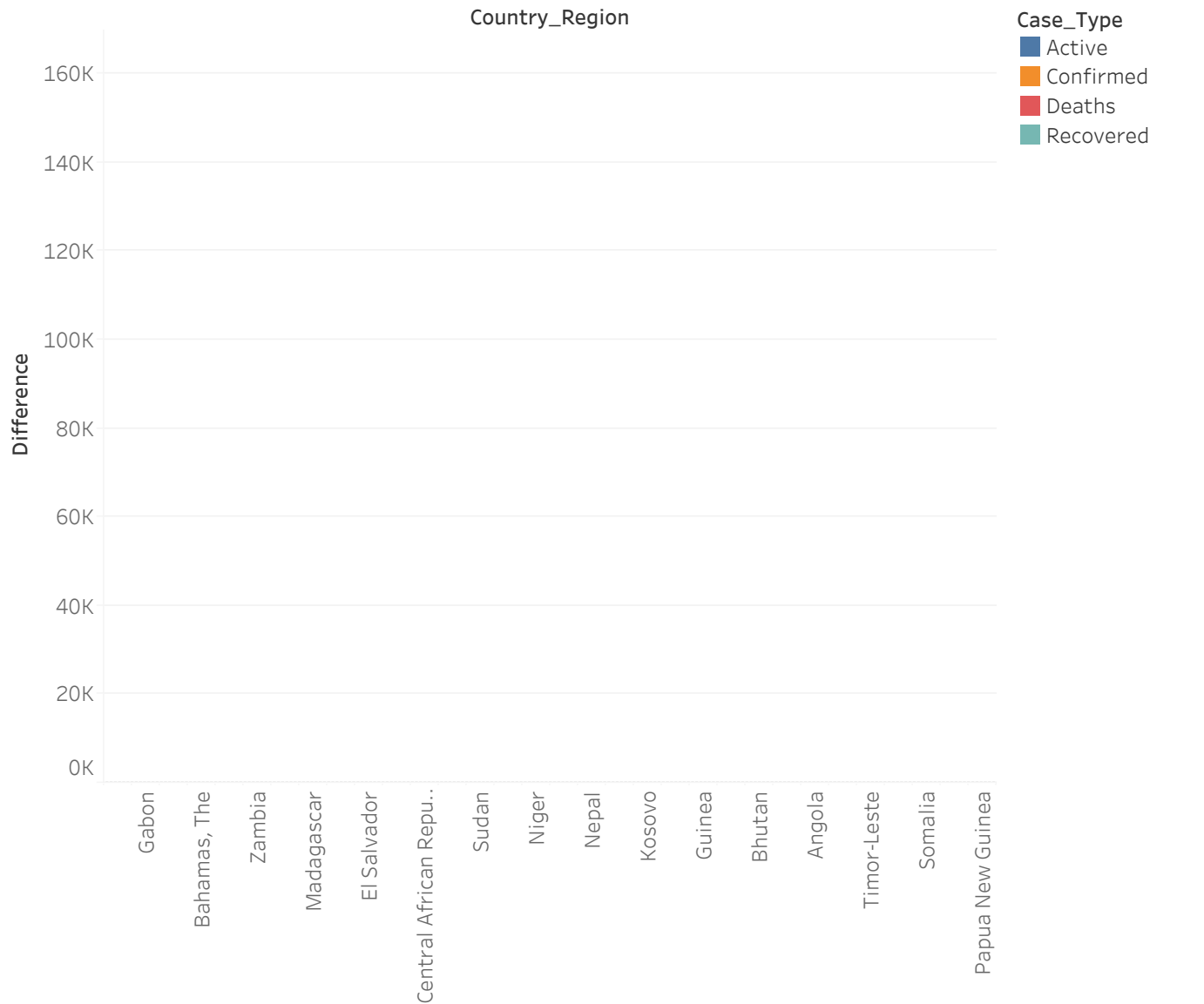
Sum of Difference for each Country_Region. Colour shows details about Case_Type.

Country Vs Cases



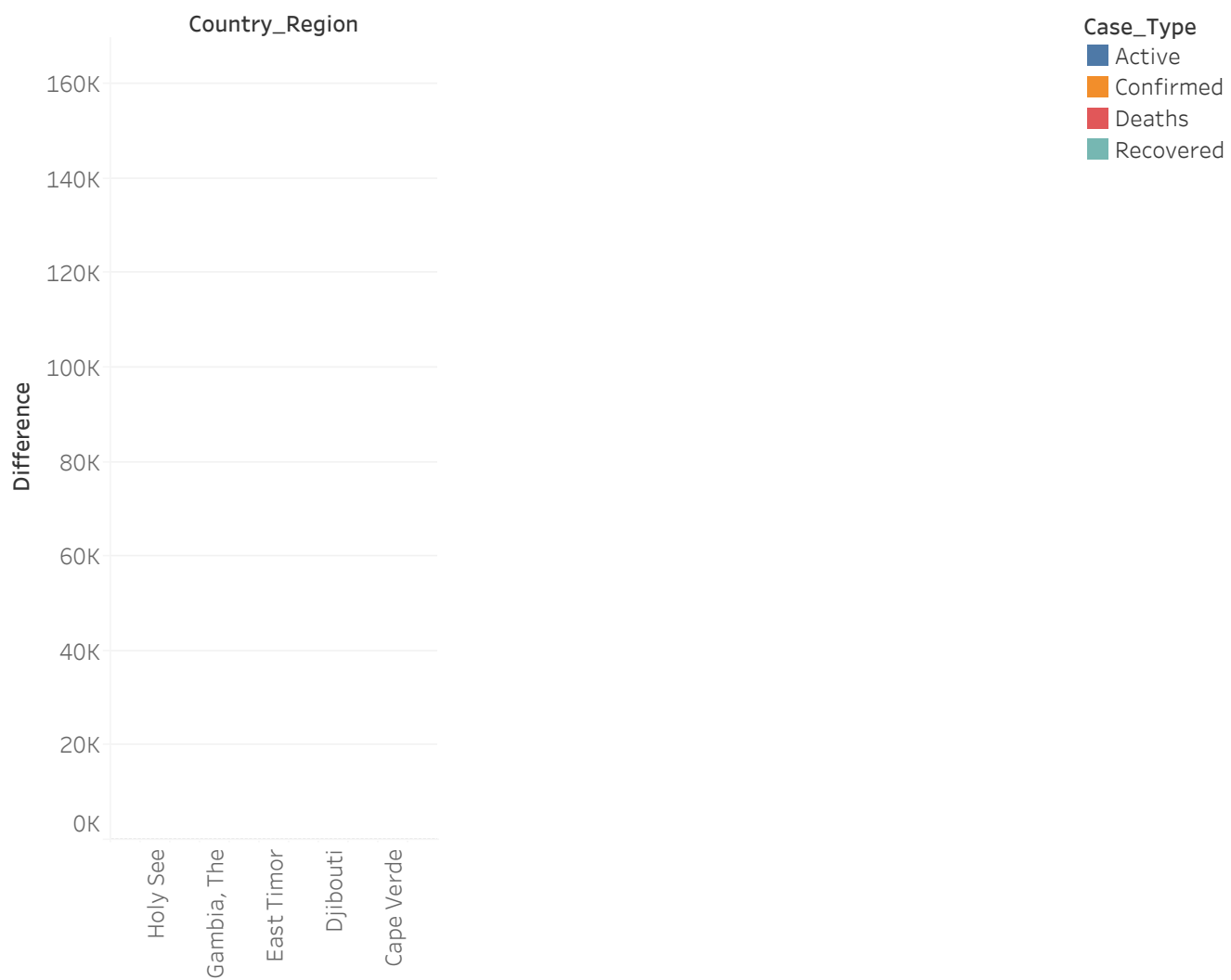
Sum of Difference for each Country_Region. Colour shows details about Case_Type.

Country Vs Cases



Sum of Difference for each Country_Region. Colour shows details about Case_Type.

Country Vs Cases



Sum of Difference for each Country_Region. Colour shows details about Case_Type.

Country Vs Casetype

Country_Region	Case_Type				Difference
	Confirmed	Active	Recovered	Deaths	
China	80.849	5.267	72.334	3.248	080.849
Italy	59.138	46.638	7.024	5.476	
US	33.192	32.776	0	416	
Spain	28.768	24.421	2.575	1.772	
Germany	24.873	24.513	266	94	
Iran	21.638	12.022	7.931	1.685	
France	16.176	13.296	2.206	674	
Korea, South	8.896	5.883	2.909	104	
Switzerland	7.245	7.016	131	98	
United Kingdom	5.741	5.392	67	282	
Netherlands	4.216	4.034	2	180	
Belgium	3.401	3.063	263	75	
Austria	3.244	3.219	9	16	
Norway	2.383	2.375	1	7	
Sweden	1.934	1.897	16	21	
Portugal	1.600	1.581	5	14	
Brazil	1.593	1.566	2	25	
Denmark	1.514	1.500	1	13	
Canada	1.452	1.421	10	21	
Australia	1.314	1.219	88	7	
Malaysia	1.306	1.157	139	10	
Turkey	1.236	1.206	0	30	
Czechia	1.120	1.113	6	1	
Japan	1.084	809	235	40	
Israel	1.071	1.033	37	1	
Ireland	906	897	5	4	
Cruise Ships	804	470	325	9	
Luxembourg	798	784	6	8	
Ecuador	789	772	3	14	
Pakistan	776	766	5	5	
Poland	634	626	1	7	
Chile	632	623	8	1	
Finland	626	615	10	1	
Greece	624	590	19	15	
Thailand	597	552	44	1	
Iceland	568	531	36	1	
Indonesia	514	437	29	48	
Saudi Arabia	511	495	16	0	
Qatar	494	461	33	0	
Singapore	455	309	144	2	
Romania	433	366	64	3	
Slovenia	414	412	0	2	
India	396	362	27	7	
Philippines	380	338	17	25	
Russia	367	351	16	0	
Peru	363	357	1	5	
Bahrain	332	181	149	2	
Egypt	327	257	56	14	
Estonia	326	324	2	0	
South Africa	274	274	0	0	
Croatia	254	248	5	1	
Mexico	251	245	4	2	
Lebanon	248	236	8	4	
Panama	245	242	0	3	
Iraq	233	156	57	20	
Colombia	231	226	3	2	
Argentina	225	218	3	4	
Serbia	222	219	1	2	
Dominican Republic	202	199	0	3	
Algeria	201	119	65	17	
Armenia	194	192	2	0	
Kuwait	188	161	27	0	

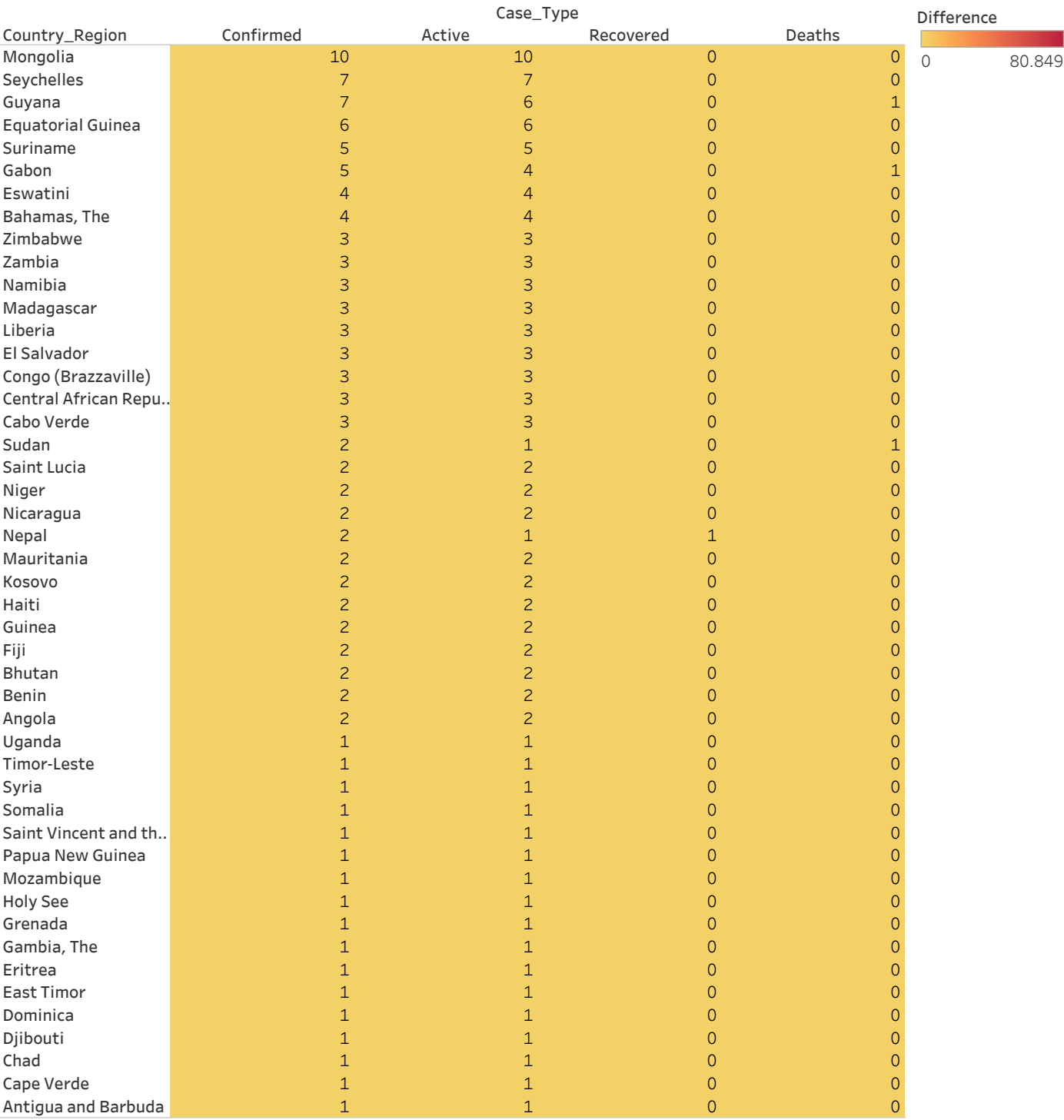
Sum of Difference broken down by Case_Type vs. Country_Region. Colour shows sum of Difference. The marks are labelled by sum of Difference.

Country Vs Casetype

Country_Region	Case_Type				Difference
	Confirmed	Active	Recovered	Deaths	
Bulgaria	187	181	3	3	080.849
Slovakia	185	177	7	1	
Taiwan*	168	138	28	2	
San Marino	160	136	4	20	
United Arab Emirates	153	113	38	2	
Latvia	139	138	1	0	
Uruguay	135	135	0	0	
Costa Rica	134	130	2	2	
Lithuania	131	129	1	1	
Hungary	131	109	16	6	
Bosnia and Herzego..	126	123	2	1	
Morocco	115	108	3	4	
North Macedonia	114	112	1	1	
Vietnam	113	96	17	0	
Andorra	113	111	1	1	
Jordan	112	111	1	0	
Cyprus	95	91	3	1	
Moldova	94	92	1	1	
Malta	90	88	2	0	
Albania	89	85	2	2	
Brunei	88	86	2	0	
Cambodia	84	83	1	0	
Sri Lanka	82	79	3	0	
Belarus	76	61	15	0	
Tunisia	75	71	1	3	
Burkina Faso	75	66	5	4	
Ukraine	73	69	1	3	
Venezuela	70	55	15	0	
Senegal	67	62	5	0	
New Zealand	66	66	0	0	
Azerbaijan	65	54	10	1	
Kazakhstan	60	60	0	0	
Oman	55	38	17	0	
Georgia	54	51	3	0	
Trinidad and Tobago	50	49	1	0	
Uzbekistan	43	43	0	0	
Cameroon	40	40	0	0	
Afghanistan	40	38	1	1	
Martinique	37	36	0	1	
Liechtenstein	37	37	0	0	
Cuba	35	34	0	1	
Nigeria	30	28	2	0	
Congo (Kinshasa)	30	29	0	1	
Bangladesh	27	22	3	2	
Honduras	26	26	0	0	
Ghana	24	23	0	1	
Bolivia	24	24	0	0	
Monaco	23	22	1	0	
Paraguay	22	21	0	1	
Montenegro	21	21	0	0	
Rwanda	19	19	0	0	
Guatemala	19	18	0	1	
Mauritius	18	17	0	1	
Togo	16	15	1	0	
Jamaica	16	13	2	1	
Kenya	15	15	0	0	
Kyrgyzstan	14	14	0	0	
Cote d'Ivoire	14	13	1	0	
Barbados	14	14	0	0	
Maldives	13	13	0	0	
Tanzania	12	12	0	0	
Ethiopia	11	7	4	0	

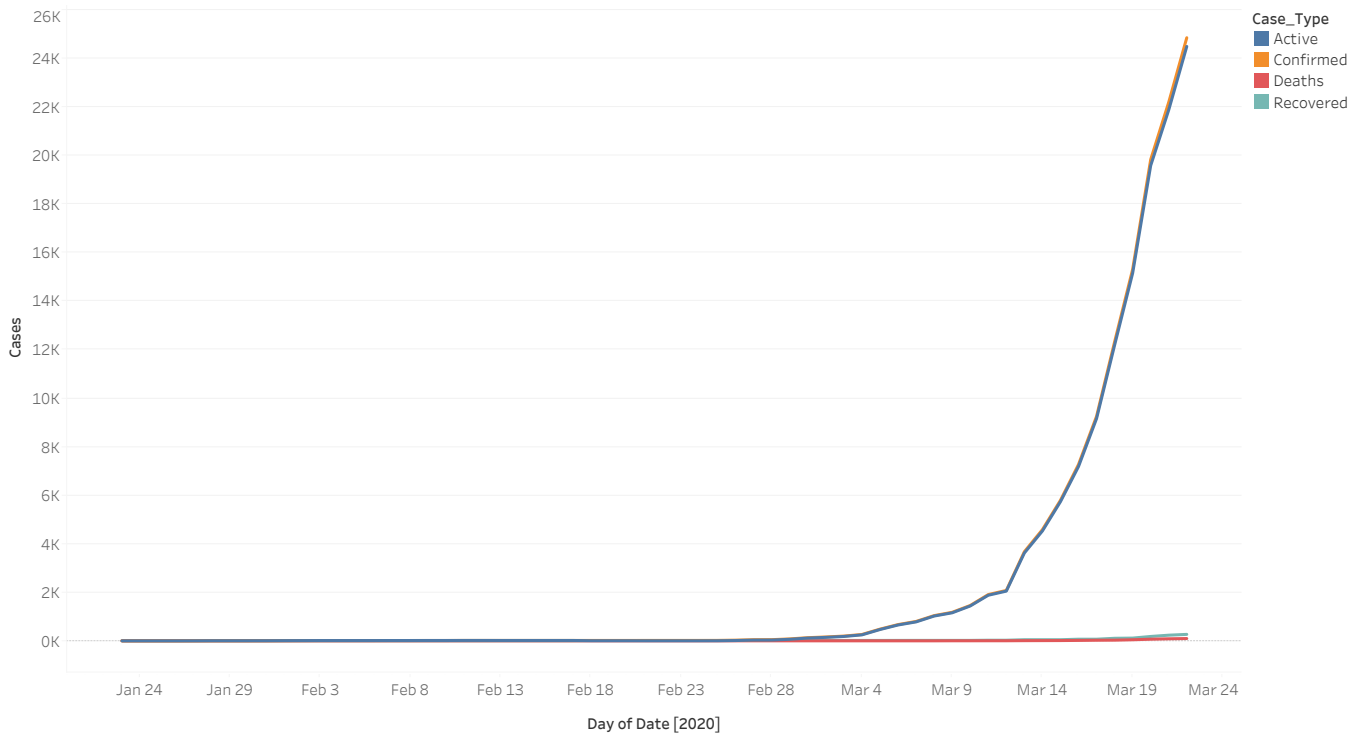
Sum of Difference broken down by Case_Type vs. Country_Region. Colour shows sum of Difference. The marks are labelled by sum of Difference.

Country Vs Casetype



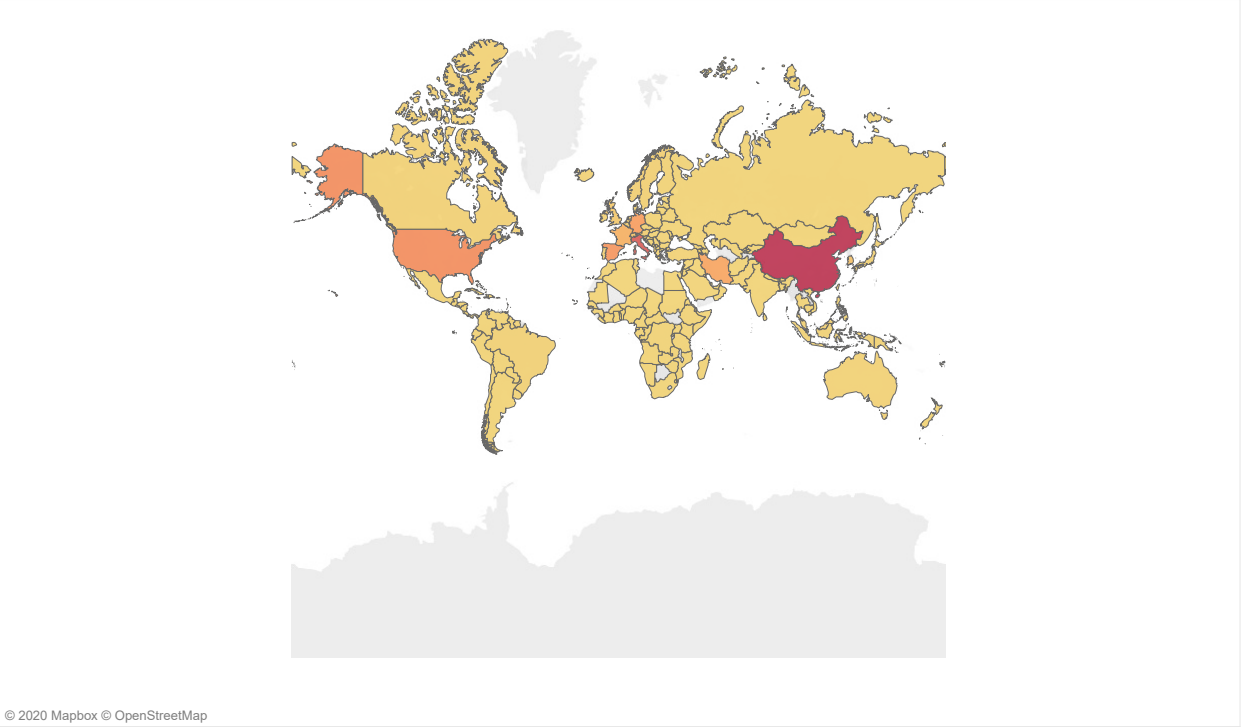
Sum of Difference broken down by Case_Type vs. Country_Region. Colour shows sum of Difference. The marks are labelled by sum of Difference.

Countrywise Evaluation



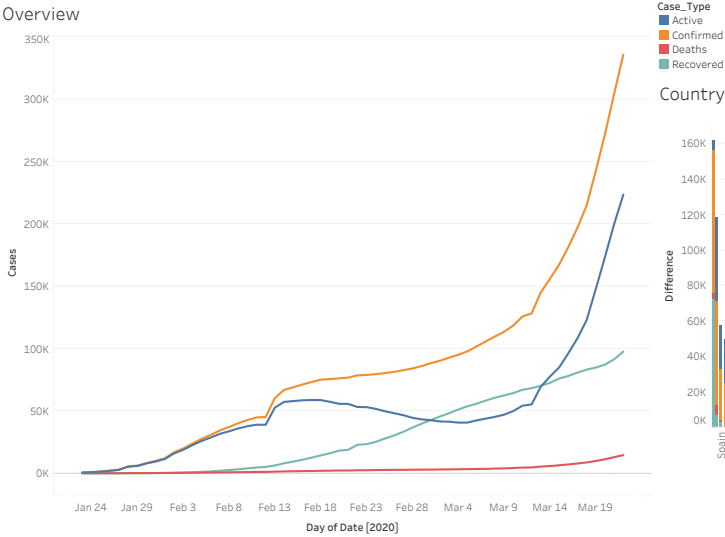
The trend of sum of Cases for Date Day. Colour shows details about Case_Type. The data is filtered on Country_Region, which keeps Germany. The view is filtered on Case_Type, which keeps Active, Confirmed, Deaths and Recovered.

Map view

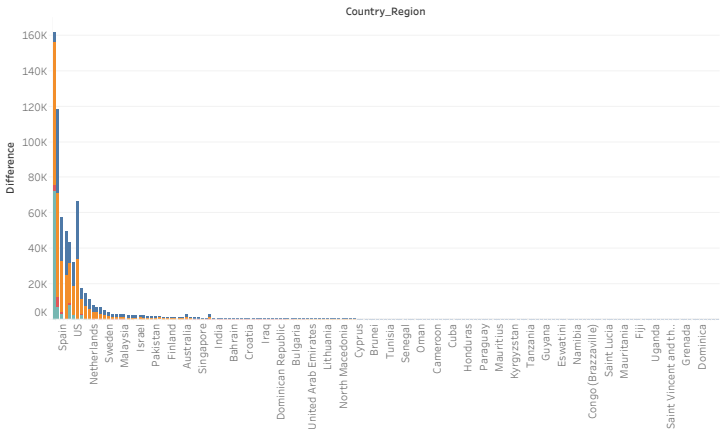


Map based on Longitude (generated) and Latitude (generated). Colour shows sum of Difference. Details are shown for Country_Region. The data is filtered on Case_Type, which keeps Confirmed.

Overview



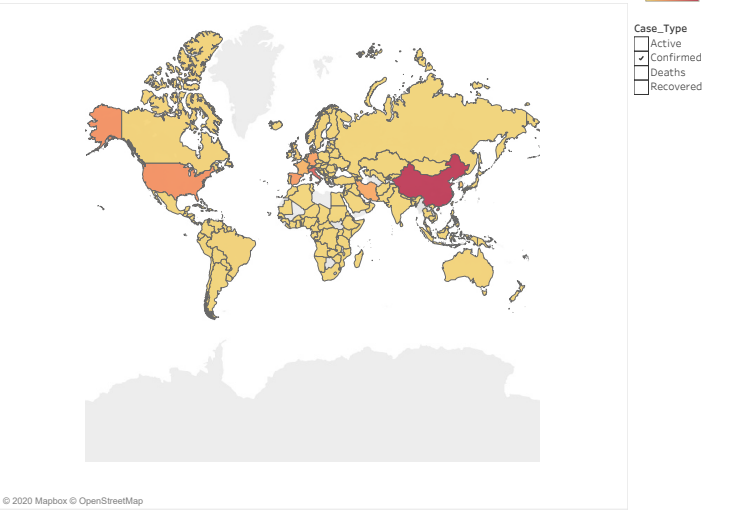
Country Vs Cases



Country Vs Casetype

Country_Region	Case_Type			
	Confirmed	Active	Recovered	Deaths
China	80.849	5.267	72.334	3.248
Italy	59.138	46.638	7.024	5.476
US	33.192	32.776	0	416
Spain	28.768	24.421	2.575	1.772
Germany	24.873	24.513	266	94
Iran	21.638	12.022	7.931	1.685
France	16.176	13.296	2.206	674
Korea, South	8.896	5.883	2.909	104
Switzerland	7.245	7.016	131	98
United Kingdom	5.741	5.392	67	282
Netherlands	4.216	4.034	2	180
Belgium	3.401	3.063	263	75
Austria	3.244	3.219	9	16
Norway	2.383	2.375	1	7
Sweden	1.934	1.897	16	21
Portugal	1.600	1.581	5	14
Brazil	1.593	1.566	2	25
Denmark	1.514	1.500	1	13
Canada	1.452	1.421	10	21
Australia	1.314	1.219	88	7
Malaysia	1.306	1.157	139	10
Turkey	1.236	1.206	0	30
Czechia	1.120	1.113	6	1
Japan	1.084	809	235	40
Israel	1.071	1.033	37	1
Ireland	906	897	5	4
Cruise Ships	804	470	325	9
Luxembourg	798	784	6	8
Ecuador	789	772	3	14
Pakistan	776	766	5	5
Poland	634	626	1	7
Chile	632	623	8	1
Finland	626	615	10	1

Map view



Countrywise Evaluation

Country_Region
Germany

- Case_Type
- ☒ Active
 - ☒ Confirmed
 - ☒ Deaths
 - ☒ Recovered

- Case_Type
- Active
 - Confirmed
 - Deaths
 - Recovered

