

Skills for Employment Investment Program (SEIP)  
BITM  
Course: Web APP Development  
Practical Exam of Assessment

**PRACTICAL**

1. Create the home page of the lab exercise as shown in figure 1. Save it as **index.html**

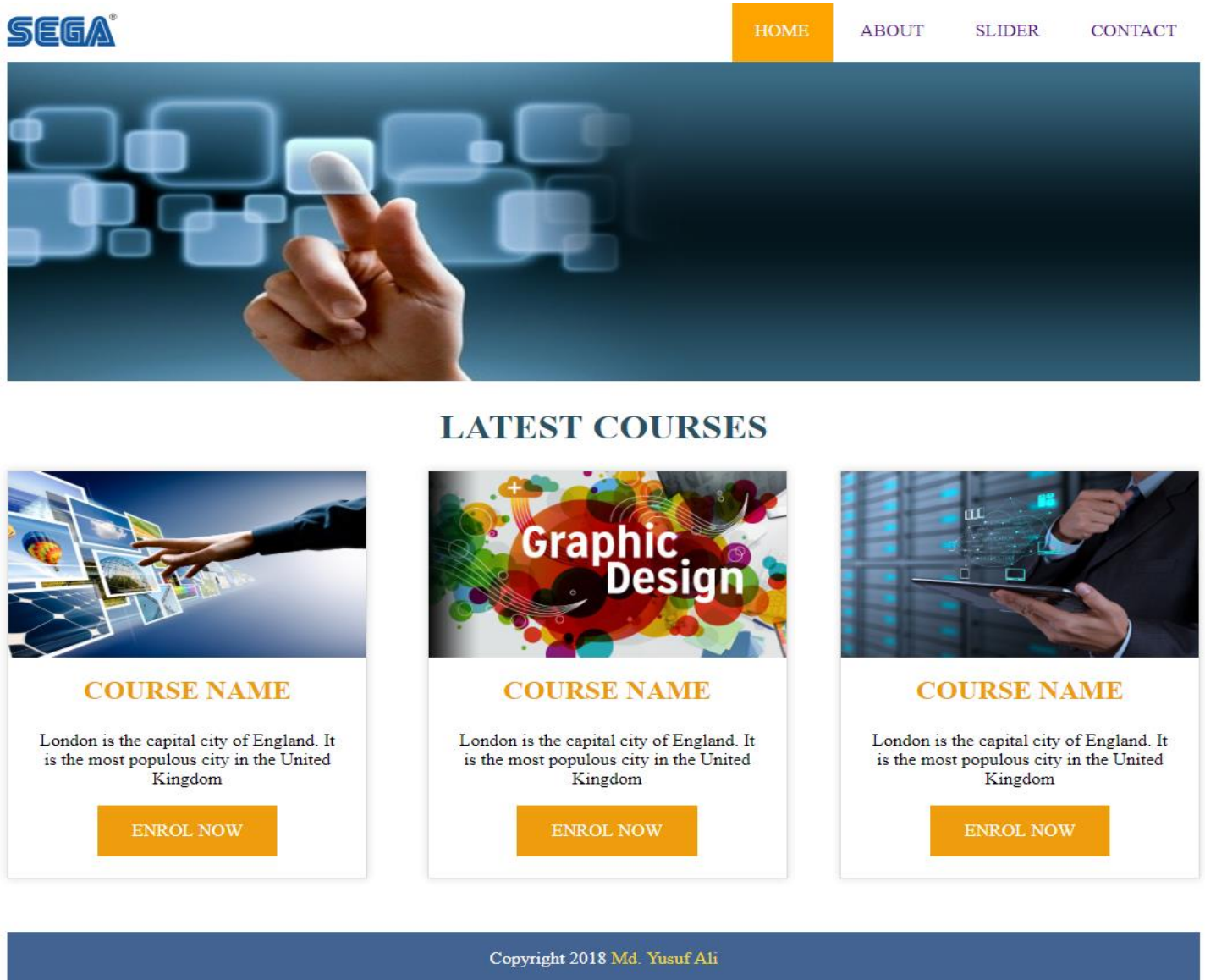


Figure: 1

\*\*\*Add an external style sheets to index.html. The style sheet should do the following:

- Remove underline form menu.
- When the mouse hovers over the link, change the link's background color and active link which page shown.

Skills for Employment Investment Program (SEIP)  
BITM  
Course: Web App Development  
Practical Exam of Assessment

2. Create the about page of the lab exercise as shown in figure 2. Save it as **about.html**

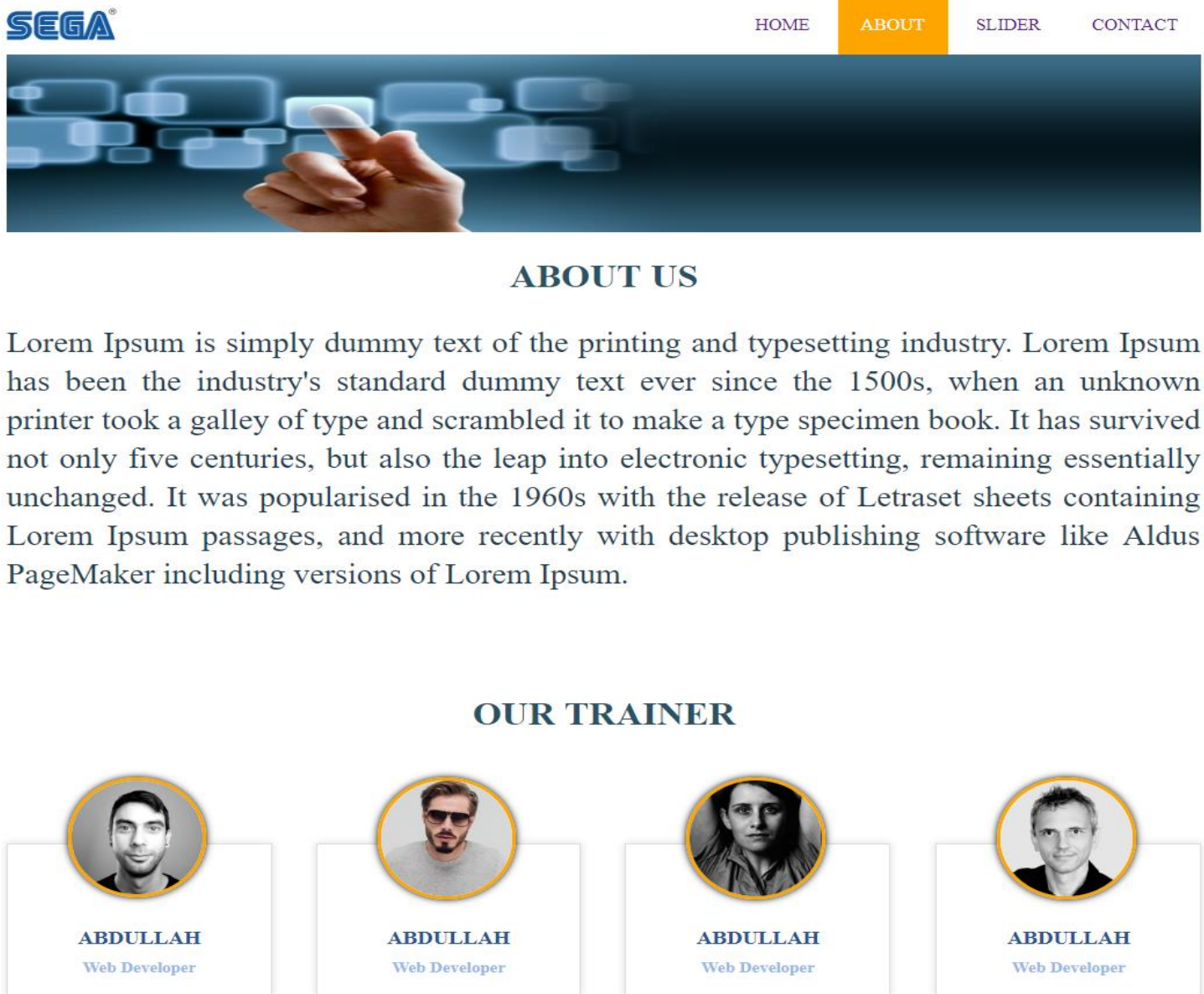


Figure: 2

Skills for Employment Investment Program (SEIP)  
BITM  
Course: Web APP Development  
Practical Exam of Assessment

3. Create the service of the lab exercise as shown in figure 3. Save it as **slider.html**



[HOME](#)


[ABOUT](#)

[SLIDER](#)

[CONTACT](#)



## SLIDER



Copyright 2018 Md. Yusuf Ali

Figure: 3

\*\*\*Make a slider with JQuery plugin as shown in figure 3.

Skills for Employment Investment Program (SEIP)  
BITM  
Course: Web App Development  
Practical Exam of Assessment

4. Create the contact page of the lab exercise as shown in figure 4. Save it as **contact.html**

SEGA®

HOME ABOUT SLIDER CONTACT

## CONTACT US

Name

Email

Phone

Message

SEND MESSAGE

Copyright 2018 Md. Yusuf Ali

Figure: 4