


These lecture notes are heavily based on notes originally written by Nikhil Sharma.

Constraint Satisfaction Problems

In the previous note, we learned how to find optimal solutions to search problems, a type of **planning problem**. Now, we'll learn about solving a related class of problems, **constraint satisfaction problems** (CSPs). Unlike search problems, CSPs are a type of **identification problem**, problems in which we must simply identify whether a state is a goal state or not, with no regard to how we arrive at that goal. CSPs are defined by three factors:

1. *Variables* - CSPs possess a set of N variables X_1, \dots, X_N that can each take on a single value from some defined set of values.
2. *Domain* - A set $\{x_1, \dots, x_d\}$ representing all possible values that a CSP variable can take on.
3. *Constraints* - Constraints define restrictions on the values of variables, potentially with regard to other variables.

Consider the N -queens identification problem: given an $N \times N$ chessboard, can we find a configuration in which to place N queens on the board such that no two queens attack each other?



We can formulate this problem as a CSP as follows:


1. *Variables* - X_{ij} , with $0 \leq i, j < N$. Each X_{ij} represents a grid position on our $N \times N$ chessboard, with i and j specifying the row and column number respectively.
2. *Domain* - $\{0, 1\}$. Each X_{ij} can take on either the value 0 or 1, a boolean value representing the existence of a queen at position (i, j) on the board.
3. *Constraints* -
 - $\forall i, j, k (X_{ij}, X_{ik}) \in \{(0, 0), (0, 1), (1, 0)\}$. This constraint states that if two variables have the same value for i , only one of them can take on a value of 1. This effectively encapsulates the condition that no two queens can be in the same row.

- $\forall i, j, k (X_{ij}, X_{kj}) \in \{(0,0), (0,1), (1,0)\}$. Almost identically to the previous constraint, this constraint states that if two variables have the same value for j , only one of them can take on a value of 1, encapsulating the condition that no two queens can be in the same column.
- $\forall i, j, k (X_{ij}, X_{i+k, j+k}) \in \{(0,0), (0,1), (1,0)\}$. With similar reasoning as above, we can see that this constraint and the next represent the conditions that no two queens can be in the same major or minor diagonals, respectively.
- $\forall i, j, k (X_{ij}, X_{i+k, j-k}) \in \{(0,0), (0,1), (1,0)\}$.
- $\sum_{i,j} X_{ij} = N$. This constraint states that we must have exactly N grid positions marked with a 1, and all others marked with a 0, capturing the requirement that there are exactly N queens on the board.

Constraint satisfaction problems are **NP-hard**, which loosely means that there exists no known algorithm for finding solutions to them in polynomial time. Given a problem with N variables with domain of size $O(d)$ for each variable, there are $O(d^N)$ possible assignments, exponential in the number of variables. We can often get around this caveat by formulating CSPs as search problems, defining states as **partial assignments** (variable assignments to CSPs where some variables have been assigned values while others have not). Correspondingly, the successor function for a CSP state outputs all states with one new variable assigned, and the goal test verifies all variables are assigned and all constraints are satisfied in the state it's testing. Constraint satisfaction problems tend to have significantly more structure than traditional search problems, and we can exploit this structure by combining the above formulation with appropriate heuristics to hone in on solutions in a feasible amount of time.

Constraint Graphs

Let's introduce a second CSP example: map coloring. Map coloring solves the problem where we're given a set of colors and must color a map such that no two adjacent states or regions have the same color.

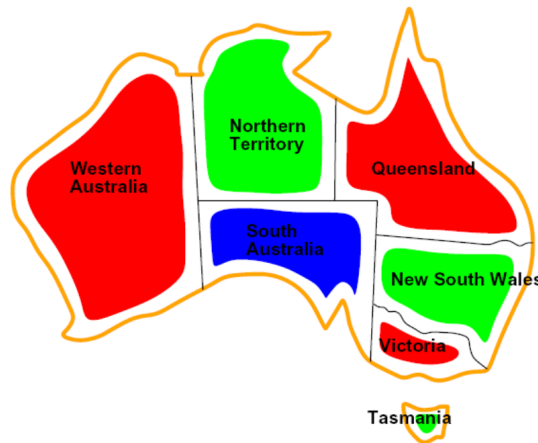


Constraint satisfaction problems are often represented as constraint graphs, where nodes represent variables and edges represent constraints between them. There are many different types of constraints, and each is handled slightly differently:

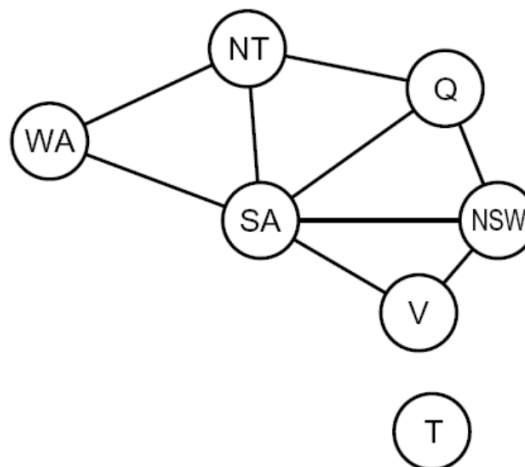
- *Unary Constraints* - Unary constraints involve a single variable in the CSP. They are not represented in constraint graphs, instead simply being used to prune the domain of the variable they constrain when necessary.

- *Binary Constraints* - Binary constraints involve two variables. They're represented in constraint graphs as traditional graph edges.
- *Higher-order Constraints* - Constraints involving three or more variables can also be represented with edges in a CSP graph, they just look slightly unconventional.

Consider map coloring the map of Australia:



The constraints in this problem are simply that no two adjacent states can be the same color. As a result, by drawing an edge between every pair of states that are adjacent to one another, we can generate the constraint graph for the map coloring of Australia as follows:



The value of constraint graphs is that we can use them to extract valuable information about the structure of the CSPs we are solving. By analyzing the graph of a CSP, we can determine things about it like whether it's sparsely or densely connected/constrained and whether or not it's tree-structured. We'll cover this more in depth as we discuss solving constraint satisfaction problems in more detail.

Solving Constraint Satisfaction Problems

Constraint satisfaction problems are traditionally solved using a search algorithm known as **backtracking search**. Backtracking search is an optimization on depth first search used specifically for the problem of constraint satisfaction, with improvements coming from two main principles:

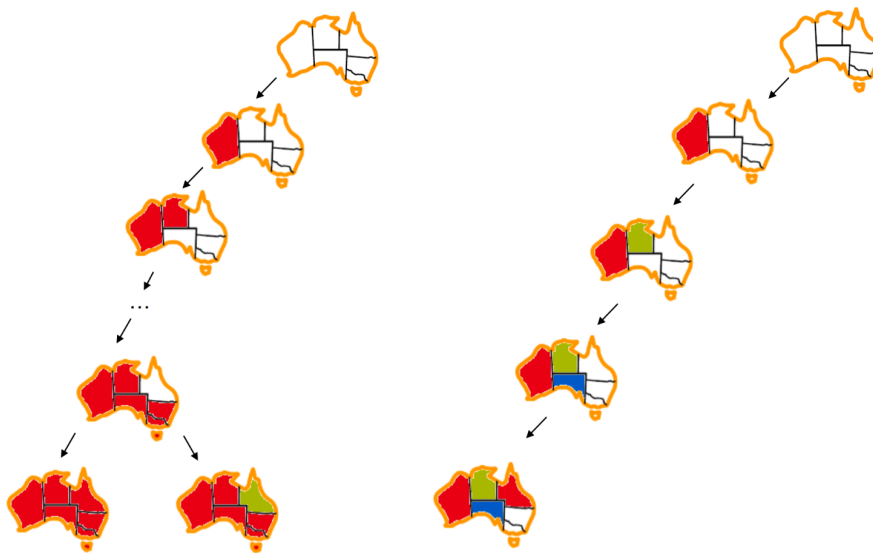
1. Fix an ordering for variables, and select values for variables in this order. Because assignments are commutative (e.g. assigning $WA = Red$, $NT = Green$ is identical to $NT = Green$, $WA = Red$), this is valid.
2. When selecting values for a variable, only select values that don't conflict with any previously assigned values. If no such values exist, backtrack and return to the previous variable, changing its value.

The pseudocode for how recursive backtracking works is presented below:

```
function BACKTRACKING-SEARCH(csp) returns solution/failure
  return RECURSIVE-BACKTRACKING({ }, csp)

function RECURSIVE-BACKTRACKING(assignment, csp) returns soln/failure
  if assignment is complete then return assignment
  var ← SELECT-UNASSIGNED-VARIABLE(VARIABLES[csp], assignment, csp)
  for each value in ORDER-DOMAIN-VALUES(var, assignment, csp) do
    if value is consistent with assignment given CONSTRAINTS[csp] then
      add {var = value} to assignment
      result ← RECURSIVE-BACKTRACKING(assignment, csp)
      if result ≠ failure then return result
      remove {var = value} from assignment
  return failure
```

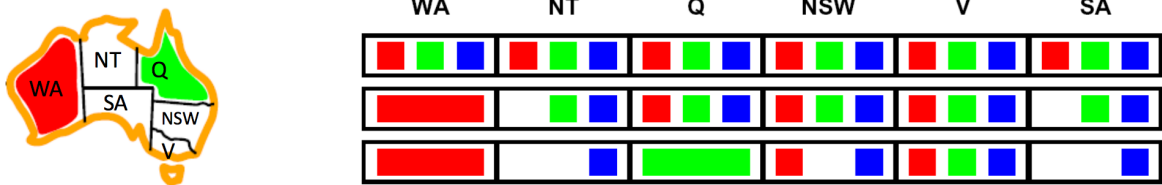
For a visualization of how this process works, consider the partial search trees for both depth first search and backtracking search in map coloring:



Note how DFS regretfully colors everything red before ever realizing the need for change, and even then doesn't move too far in the right direction towards a solution. On the other hand, backtracking search only assigns a value to a variable if that value violates no constraints, leading to a significantly less backtracking. Though backtracking search is a vast improvement over the brute-forcing of depth first search, we can get more gains in speed still with further improvements through filtering, variable/value ordering, and structural exploitation.

Filtering

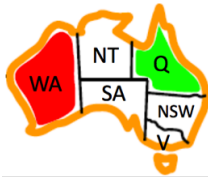
The first improvement to CSP performance we'll consider is **filtering**, which checks if we can prune the domains of unassigned variables ahead of time by removing values we know will result in backtracking. A naïve method for filtering is **forward checking**, which whenever a value is assigned to a variable X_i , prunes the domains of unassigned variables that share a constraint with X_i that would violate the constraint if assigned. Whenever a new variable is assigned, we can run forward checking and prune the domains of unassigned variables adjacent to the newly assigned variable in the constraint graph. Consider our map coloring example, with unassigned variables and their potential values:



Note how as we assign $WA = red$ and then $Q = green$, the size of the domains for NT , NSW , and SA (states adjacent to WA , Q , or both) decrease in size as values are eliminated. The idea of forward checking can be generalized into the principle of **arc consistency**. For arc consistency, we interpret each undirected edge of the constraint graph for a CSP as two directed edges pointing in opposite directions. Each of these directed edges is called an **arc**. The arc consistency algorithm works as follows:

- Begin by storing all arcs in the constraint graph for the CSP in a queue Q .
- Iteratively remove arcs from Q and enforce the condition that in each removed arc $X_i \rightarrow X_j$, for every remaining value v for the tail variable X_i , there is at least one remaining value w for the head variable X_j such that $X_i = v, X_j = w$ does not violate any constraints. If some value v for X_i would not work with any of the remaining values for X_j , we remove v from the set of possible values for X_i .
- If at least one value is removed for X_i when enforcing arc consistency for an arc $X_i \rightarrow X_j$, add arcs of the form $X_k \rightarrow X_i$ to Q , for all unassigned variables X_k . If an arc $X_k \rightarrow X_i$ is already in Q during this step, it doesn't need to be added again.
- Continue until Q is empty, or the domain of some variable is empty and triggers a backtrack.

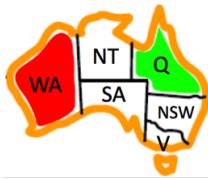
The arc consistency algorithm is typically not the most intuitive, so let's walk through a quick example with map coloring:



We begin by adding all arcs between unassigned variables sharing a constraint to a queue Q , which gives us

$$Q = [SA \rightarrow V, V \rightarrow SA, SA \rightarrow NSW, NSW \rightarrow SA, SA \rightarrow NT, NT \rightarrow SA, V \rightarrow NSW, NSW \rightarrow V]$$

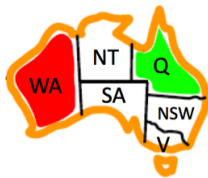
For our first arc, $SA \rightarrow V$, we see that for every value in the domain of SA , $\{blue\}$, there is *at least* one value in the domain of V , $\{red, green, blue\}$, that violates no constraints, and so no values need to be pruned from SA 's domain. However, for our next arc $V \rightarrow SA$, if we set $V = blue$ we see that SA will have no remaining values that violate no constraints, and so we **prune blue** from V 's domain.



Because we pruned a value from the domain of V , we **need to enqueue all arcs with V at the head** - $SA \rightarrow V$, $NSW \rightarrow V$. Since $NSW \rightarrow V$ is already in Q , we only need to **add $SA \rightarrow V$** , leaving us with our updated queue

$$Q = [SA \rightarrow NSW, NSW \rightarrow SA, SA \rightarrow NT, NT \rightarrow SA, V \rightarrow NSW, NSW \rightarrow V, SA \rightarrow V]$$

We can continue this process **until we eventually remove the arc $SA \rightarrow NT$ from Q** . Enforcing arc consistency on this arc removes $blue$ from SA 's domain, leaving it empty and triggering a backtrack. Note that the arc $NSW \rightarrow SA$ appears before $SA \rightarrow NT$ in Q and that enforcing consistency on this arc removes $blue$ from the domain of NSW .



Arc consistency is typically implemented with the AC-3 algorithm (Arc Consistency Algorithm #3), for which the pseudocode is as follows:

```

function AC-3(csp) returns the CSP, possibly with reduced domains
inputs: csp, a binary CSP with variables  $\{X_1, X_2, \dots, X_n\}$ 
local variables: queue, a queue of arcs, initially all the arcs in csp

while queue is not empty do
     $(X_i, X_j) \leftarrow \text{REMOVE-FIRST}(\textit{queue})$ 
    if REMOVE-INCONSISTENT-VALUES( $X_i, X_j$ ) then
        for each  $X_k$  in NEIGHBORS[ $X_i$ ] do
            add  $(X_k, X_i)$  to queue

```

```

function REMOVE-INCONSISTENT-VALUES( $X_i, X_j$ ) returns true iff succeeds
    removed  $\leftarrow$  false
    for each  $x$  in DOMAIN[ $X_i$ ] do
        if no value  $y$  in DOMAIN[ $X_j$ ] allows  $(x, y)$  to satisfy the constraint  $X_i \leftrightarrow X_j$ 
        then delete  $x$  from DOMAIN[ $X_i$ ]; removed  $\leftarrow$  true
    return removed

```

The AC-3 algorithm has a worst case time complexity of $O(ed^3)$, where e is the number of arcs (directed edges) and d is the size of the largest domain. Overall, arc consistency is more holistic of a domain pruning technique than forward checking and leads to fewer backtracks, but requires running significantly more computation in order to enforce. Accordingly, it's important to take into account this tradeoff when deciding which filtering technique to implement for the CSP you're attempting to solve.

As an interesting parting note about consistency, arc consistency is a subset of a more generalized notion of consistency known as **k-consistency**, which when enforced guarantees that for any set of k nodes in the CSP, a consistent assignment to any subset of $k - 1$ nodes guarantees that the k^{th} node will have at least one consistent value. This idea can be further extended through the idea of **strong k-consistency**. A graph that is strong k -consistent possesses the property that any subset of k nodes is not only k -consistent but also $k - 1, k - 2, \dots, 1$ consistent as well. Not surprisingly, imposing a higher degree of consistency on a CSP is more expensive to compute. Under this generalized definition for consistency, we can see that arc consistency is equivalent to 2-consistency.

Ordering

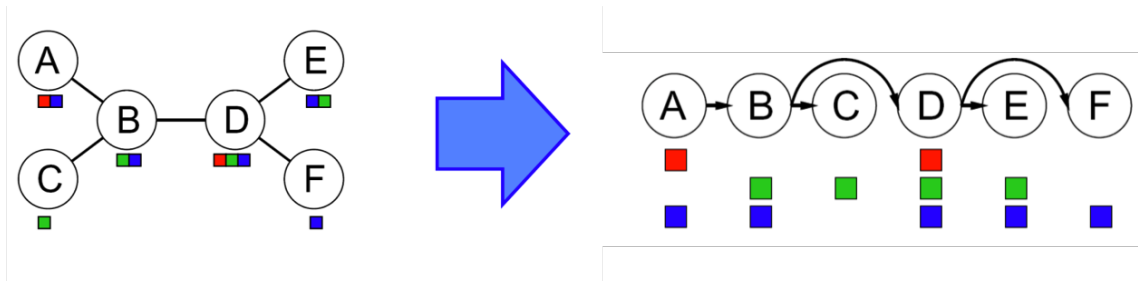
We've delineated that when solving a CSP, we fix some ordering for both the variables and values involved. In practice, it's often much more effective to compute the next variable and corresponding value "on the fly" with two broad principles, **minimum remaining values** and **least constraining value**:

- *Minimum Remaining Values (MRV)* - When selecting which variable to assign next, using an MRV policy chooses whichever unassigned variable has the fewest valid remaining values (the *most constrained variable*). This is intuitive in the sense that the most constrained variable is most likely to run out of possible values and result in backtracking if left unassigned, and so it's best to assign a value to it sooner than later.
- *Least Constraining Value (LCV)* - Similarly, when selecting which value to assign next, a good policy to implement is to select the value that prunes the fewest values from the domains of the remaining unassigned values. Notably, this requires additional computation (e.g. rerunning arc consistency/forward checking or other filtering methods for each value to find the LCV), but can still yield speed gains depending on usage.

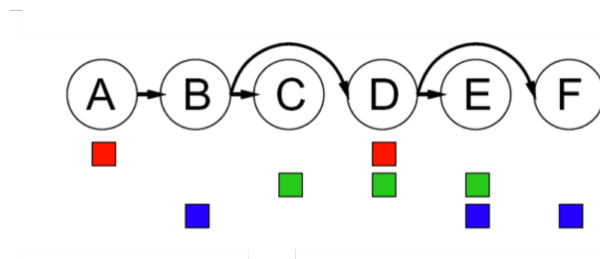
Structure

A final class of improvements to solving constraint satisfaction problems are those that exploit their structure. In particular, if we're trying to solve a **tree-structured CSP** (one that has no loops in its constraint graph), we can reduce the runtime for finding a solution from $O(d^N)$ all the way to $O(nd^2)$, linear in the number of variables. This can be done with the tree-structured CSP algorithm, outlined below:

- First, pick an arbitrary node in the constraint graph for the CSP to serve as the root of the tree (it doesn't matter which one because **basic graph theory tells us any node of a tree can serve as a root**).
- Convert all undirected edges in the tree to directed edges that point *away* from the root. Then **linearize** (or **topologically sort**) the resulting directed acyclic graph. In simple terms, this just means order the nodes of the graph such that all edges point rightwards. Noting that we select node A to be our root and direct all edges to point away from A, this process results in the following conversion for the CSP presented below:

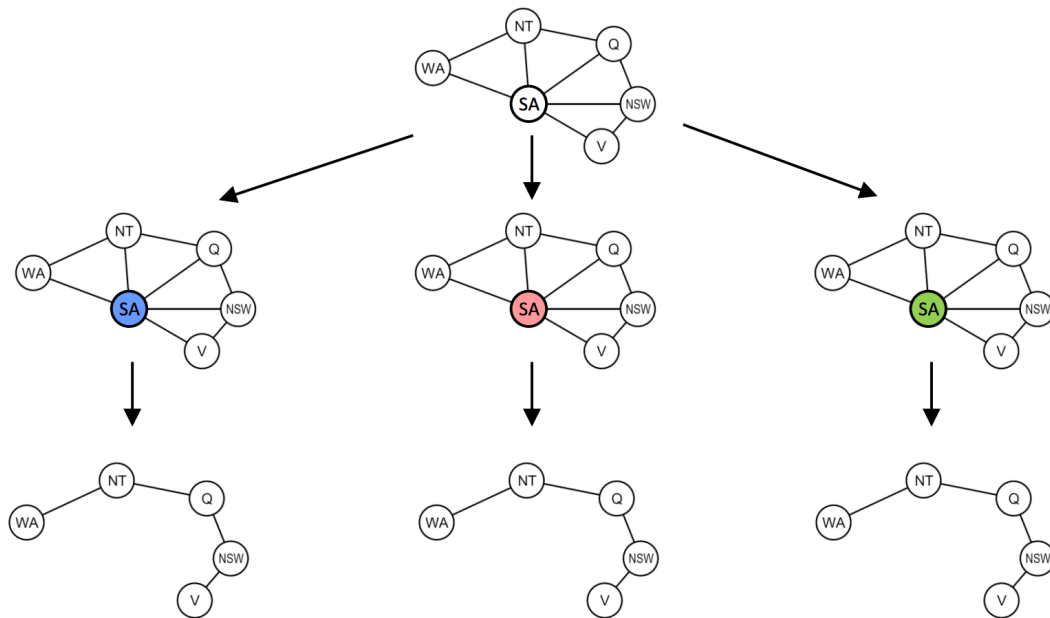


- Perform a **backwards pass** of arc consistency. Iterating from $i = n$ down to $i = 2$, enforce arc consistency for all arcs $Parent(X_i) \rightarrow X_i$. For the linearized CSP from above, this domain pruning will eliminate a few values, leaving us with the following:



- Finally, perform a **forward assignment**. Starting from X_1 and going to X_n , assign each X_i a value consistent with that of its parent. Because we've enforced arc consistency on all of these arcs, no matter what value we select for any node, we know that its children will each all have at least one consistent value. Hence, this iterative assignment guarantees a correct solution, a fact which can be proven inductively without difficulty.

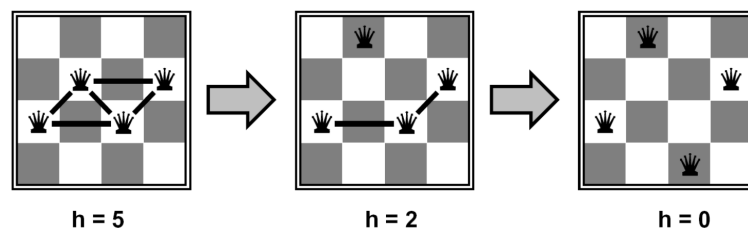
The tree structured algorithm can be extended to CSPs that are reasonably close to being tree-structured with **cutset conditioning**. Cutset conditioning involves first finding the smallest subset of variables in a constraint graph such that their removal results in a tree (such a subset is known as a **cutset** for the graph). For example, in our map coloring example, South Australia (SA) is the smallest possible cutset:



Once the smallest cutset is found, we assign all variables in it and prune the domains of all neighboring nodes. What's left is a tree-structured CSP, upon which we can solve with the tree-structured CSP algorithm from above! The initial assignment to a cutset of size c may leave the resulting tree-structured CSP(s) with no valid solution after pruning, so we may still need to backtrack up to d^c times. Since removal of the cutset leaves us with a tree-structured CSP with $(n - c)$ variables, we know this can be solved (or determined that no solution exists) in $O((n - c)d^2)$. Hence, the runtime of cutset conditioning on a general CSP is $O(d^c(n - c)d^2)$, very good for small c .

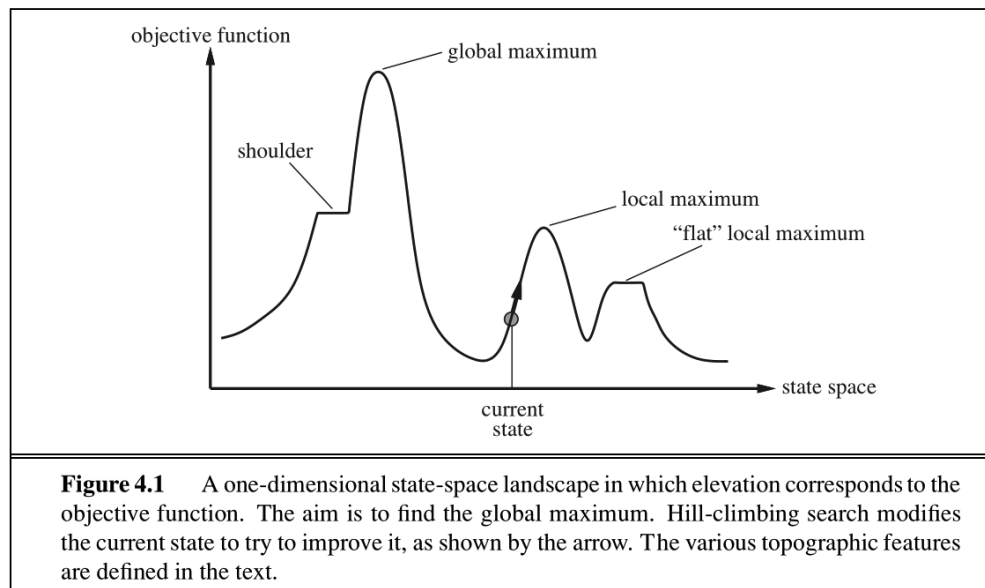
Local Search

As a final topic of interest, backtracking search is not the only algorithm that exists for solving constraint satisfaction problems. Another widely used algorithm is **local search**, for which the idea is childishly simple but remarkably useful. Local search works by iterative improvement - start with some random assignment to values then iteratively select a random conflicted variable and reassign its value to the one that violates the fewest constraints until no more constraint violations exist (a policy known as the **min-conflicts heuristic**). Under such a policy, constraint satisfaction problems like N -queens becomes both very time efficient and space efficient to solve. For example, in following example with 4 queens, we arrive at a solution after only 2 iterations:



In fact, local search appears to run in almost constant time and have a high probability of success not only for N -queens with arbitrarily large N , but also for any randomly generated CSP! However, despite these

advantages, local search is both incomplete and suboptimal and so won't necessarily converge to an optimal solution.



The basic idea of local search algorithms is that from each state they locally move towards states that have a higher objective value until a maximum is reached. We will be covering four such algorithms: **hill-climbing**, **simulated annealing**, **local beam search**, and **genetic algorithms**. All these algorithms are also used in optimization tasks to either maximize or minimize an objective function.

Hill-Climbing Search

The hill-climbing search algorithm (or **steepest-ascent**) moves from the current state towards a neighboring state that increases the objective value. The algorithm does not maintain a search tree but only the states and the corresponding values of the objective. The “greediness” of hill-climbing makes it vulnerable to being trapped in **local maxima** (see figure 4.1), as locally those points appear as global maxima to the algorithm, and **plateaux** (see figure 4.1). Plateaux can be categorized into “flat” areas at which no direction leads to improvement (“flat local maxima”) or flat areas from which progress can be slow (“shoulders”). Variants of hill-climbing, like **stochastic hill-climbing** which selects an action randomly among the uphill moves, have been proposed. This version of hill-climbing has been shown in practice to converge to higher maxima at the cost of more iterations.

```

function HILL-CLIMBING(problem) returns a state
    current ← make-node(problem.initial-state)
    loop do
        neighbor ← a highest-valued successor of current
        if neighbor.value ≤ current.value then
            return current.state
        current ← neighbor

```

The pseudocode of hill-climbing can be seen above. As the name suggests the algorithm iteratively moves to a state with higher objective value until no such progress is possible. Hill-climbing is incomplete. **Random-Restart hill-climbing** on the other hand, that conducts a number of hill-climbing searches each time from a randomly chosen initial state, is trivially complete as at some point the randomly chosen initial state will coincide with the global maximum.

Simulated Annealing Search

The second local search algorithm we will cover is simulated annealing. Simulated annealing aims to combine random walk (randomly moves to nearby states) and hill-climbing to obtain a complete and efficient search algorithm. In simulated annealing we allow moves to states that can decrease the objective. More specifically, the algorithm at each state chooses a random move. If the move leads to higher objective it is always accepted. If on the other hand it leads to smaller objectives then the move is accepted with some probability. This probability is determined by the temperature parameter, which initially is high (more “bad” moves allowed) and gets decreased according to some schedule. If temperature is decreased slowly enough then the simulated annealing algorithm will reach the global maximum with probability approaching 1.

```
function SIMULATED-ANNEALING(problem,schedule) returns a state
  current ← problem.initial-state
  for t = 1 to ∞ do
    T ← schedule(t)
    if T = 0 then return current
    next ← a randomly selected successor of current
    ΔE ← next.value – current.value
    if ΔE > 0 then current ← next
    else current ← next only with probability  $e^{\Delta E/T}$ 
```



Local Beam Search

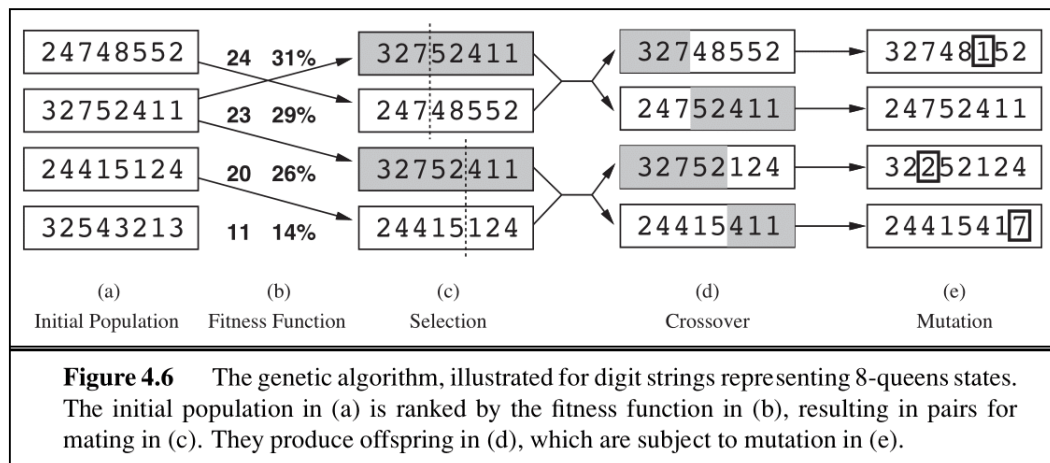
Local beam search is another variant of the hill-climbing search algorithm. The key difference between the two is that local beam search keeps track of k states (threads) at each iteration. The algorithm starts with a random initialization of k states and at each iteration it takes on k new states as done in hill-climbing. These aren’t just k copies of the regular hill-climbing algorithm. Crucially, the algorithm selects the k best successor states from the complete list of successor states from all the threads. If any of the threads finds the optimal value the algorithm stops.

The k threads can share information between them, allowing “good” threads (for which objectives are high) to “attract” the other threads in that region as well.

Local beam search is also susceptible in getting stuck in “flat” regions like hill-climbing does. **Stochastic beam search**, analogous to stochastic hill-climbing, can alleviate this issue.

Genetic Algorithms

Finally, we present **genetic algorithms** which are a variant of local beam search and are also extensively used in many optimization tasks. Genetic algorithms begin as beam search with k randomly initialized states called the **population**. States (or **individuals**) are represented as a string over a finite alphabet. To understand the topic better let's revisit the 8 Queens problem presented in class. For the 8 Queens problem we can represent each of the eight individuals with a number that ranges from 1 – 8 representing the location of each Queen in the column (column (a) in Fig. 4.6). Each individual is evaluated using an evaluation function (**fitness function**) and they are ranked according to the values of that function. For the 8 Queens problem this is the number of non-attacking pairs of queens.



The probability of choosing a state to “reproduce” is propositional to the value of that state. We proceed to select pairs of states to reproduce according to these probabilities (column (c) in Fig. 4.6). Offsprings are generated by crossing over the parent strings at the crossover point. That crossover point is chosen randomly for each pair. Finally, each offspring is susceptible to some random mutation with independent probability. The pseudocode of the genetic algorithm can be seen in the following picture.

```

function GENETIC-ALGORITHM(population, FITNESS-FN) returns an individual
  inputs: population, a set of individuals
           FITNESS-FN, a function that measures the fitness of an individual

  repeat
    new_population  $\leftarrow$  empty set
    for  $i = 1$  to SIZE(population) do
       $x \leftarrow$  RANDOM-SELECTION(population, FITNESS-FN)
       $y \leftarrow$  RANDOM-SELECTION(population, FITNESS-FN)
      child  $\leftarrow$  REPRODUCE( $x, y$ )
      if (small random probability) then child  $\leftarrow$  MUTATE(child)
      add child to new_population
    population  $\leftarrow$  new_population
  until some individual is fit enough, or enough time has elapsed
  return the best individual in population, according to FITNESS-FN

```

```

function REPRODUCE( $x, y$ ) returns an individual
  inputs:  $x, y$ , parent individuals

   $n \leftarrow$  LENGTH( $x$ );  $c \leftarrow$  random number from 1 to  $n$ 
  return APPEND(SUBSTRING( $x, 1, c$ ), SUBSTRING( $y, c + 1, n$ ))

```

Figure 4.8 A genetic algorithm. The algorithm is the same as the one diagrammed in Figure 4.6, with one variation: in this more popular version, each mating of two parents produces only one offspring, not two.

Genetic algorithms try to move uphill while exploring the state space and exchanging information between threads. Their main advantage is the use of crossovers since this allows for large blocks of letters, that have evolved and lead to high valuations, to be combined with other such blocks and produce a solution with high total score.

Summary

It's important to remember that constraint satisfaction problems in general do not have an efficient algorithm which solves them in polynomial time with respect to the number of variables involved. However, by using various heuristics, we can often find solutions in an acceptable amount of time:

- *Filtering* - Filtering handles pruning the domains of unassigned variables ahead of time to prevent unnecessary backtracking. The two important filtering techniques we've covered are *forward checking* and *arc consistency*.
- *Ordering* - Ordering handles selection of which variable or value to assign next to make backtracking as unlikely as possible. For variable selection, we learned about a *MRV policy* and for value selection we learned about a *LCV policy*.
- *Structure* - If a CSP is tree-structured or close to tree-structured, we can run the tree-structured CSP algorithm on it to derive a solution in linear time. Similarly, if a CSP is close to tree structured, we can use *cutset conditioning* to transform the CSP into one or more independent tree-structured CSPs and solve each of these separately.