

# Team 9998

Pro Rating: -10

## Intake

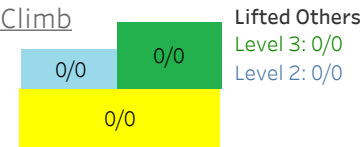
Cargo Intake Rating: **Did not**  
Hatch Intake Rating: **Did not**

## Auto

	199
CL	N
SC	0/1
SH	0/1
RC	0/2
RH	

## Scoring

	199
SC	0/1
SH	0/1
L1C	
L1H	
L2C	0/2
L2H	0/1
L3C	0/1
L3H	



## Driving/ Defense

Driver Rating: **Did not**  
Defense Rating: **Did not**  
Avoid Defense Rating: **Did not**

## Other

-Has fallen/been disabled 1 time

# Team 6328

Pro Rating: 24

## Intake


Cargo Intake Rating: ▼▼  
Hatch Intake Rating: ▲▲▲

## Auto

	56	142
CL	Y	Y
SC		
SH	1/1	1/1
RC		0/1
RH	0/2	0/1

## Scoring

	56	142
SC		3/3
SH		5/5
L1C		0/1
L1H	0/1	3/3
L2C	1/1	
L2H	1/1	2/3
L3C	0/2	1/4
L3H		



## Driving/ Defense

Driver Rating: ▲▲▲▲  
Defense Rating: ▲▲▲  
Avoid Defense Rating: ▲▲▲▲

## Other

# Team 9999

Pro Rating: 82

## Intake

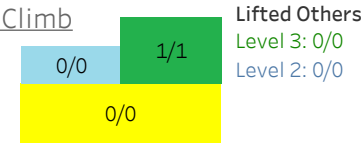
Cargo Intake Rating: ▲▲▲▲▲  
Hatch Intake Rating: ▲▲▲▲▲

## Auto

	199
CL	Y
SC	2/2
SH	2/3
RC	2/3
RH	2/2

## Scoring

	199
SC	8/8
SH	8/8
L1C	4/4
L1H	4/6
L2C	4/4
L2H	4/6
L3C	4/4
L3H	4/7



## Driving/ Defense

Driver Rating: ▲▲▲▲▲  
Defense Rating: ▲▲▲▲▲  
Avoid Defense Rating: ▲▲▲▲▲

## Other