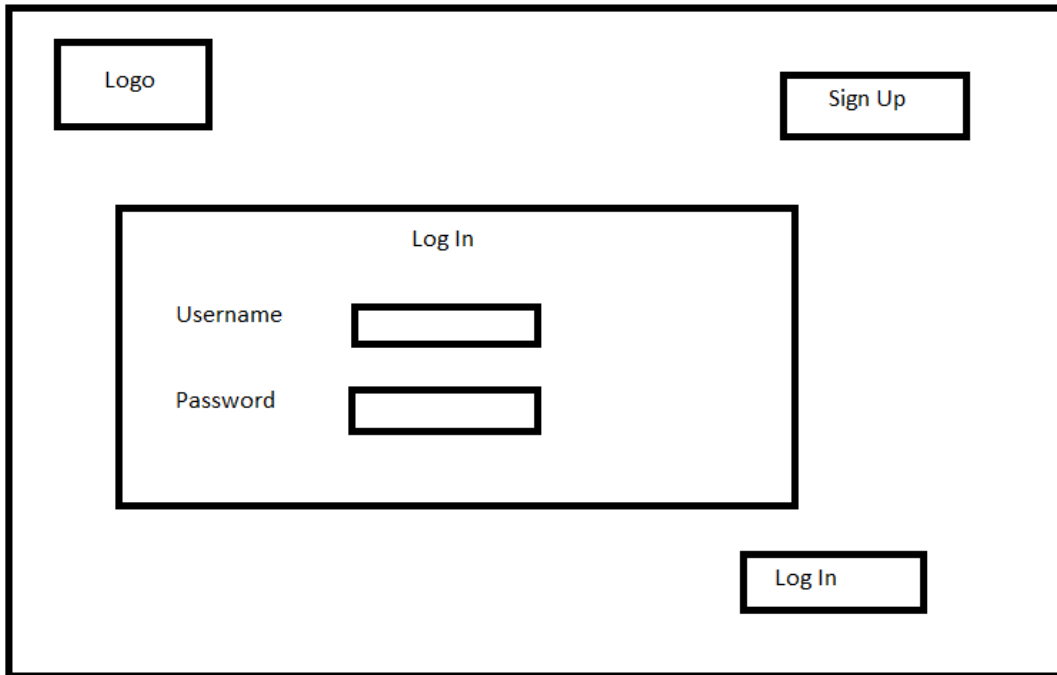


Landing Page



A wireframe of a landing page. It features a top navigation bar with a 'Logo' box on the left and a 'Sign Up' box on the right. The main content area is centered and contains a 'Log In' form. This form has a title 'Log In' at the top, followed by two input fields: 'Username' and 'Password'. Below the form, there is a 'Log In' button.

Logo

Sign Up

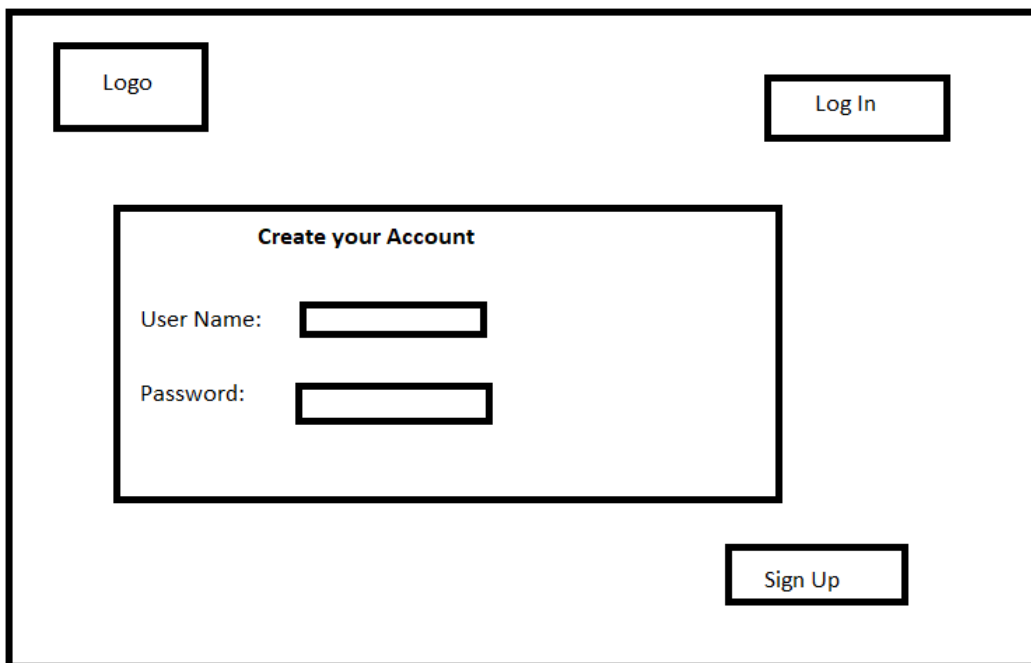
Log In

Username

Password

Log In

SignUp page



A wireframe of a sign-up page. It features a top navigation bar with a 'Logo' box on the left and a 'Log In' box on the right. The main content area is centered and contains a 'Create your Account' form. This form has a title 'Create your Account' at the top, followed by two input fields: 'User Name:' and 'Password:'. Below the form, there is a 'Sign Up' button.

Logo

Log In

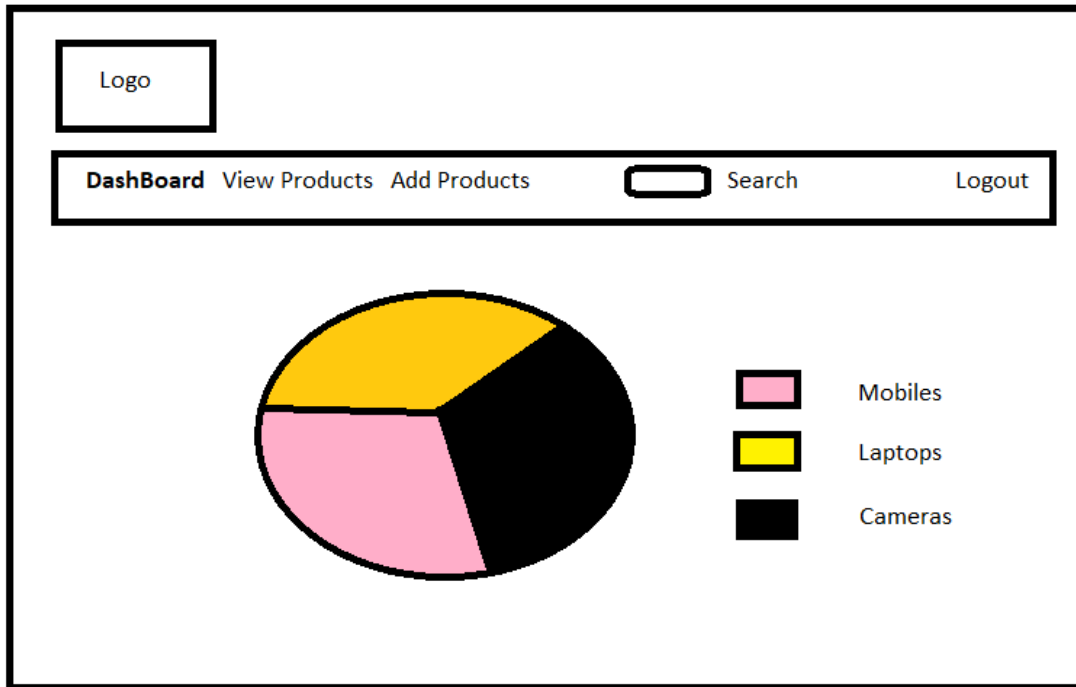
Create your Account

User Name:

Password:

Sign Up

Home Page



View Products

The View Products page features a logo placeholder in the top left. The navigation bar includes links for DashBoard, **View Products**, Add Products, a search input field, and a Logout button. The main content area displays a table titled "Product Details" with two columns: Product Name and Actions. The table lists two products: Samsung and HP Laptop, each with corresponding Update and Delete buttons.

Product Name	Actions
Samsung	<button>Update</button> <button>Delete</button>
HP Laptop	<button>Update</button> <button>Delete</button>

Add Products

Logo

DashBoard

View Products

Add Products

Search

Logout

Product Name

Quantity

Add

Update Products

Logo

DashBoard

View Products

Add Products

Search

Logout

Update Products

Product Name

Quantity

Update