

Bank Loan Report | SUMMARY



SUMMARY

OVER VIEW

Details

STATE

All

GRADE

All

PURPOSE

All

Total Loan Applications

38.6K

MTD
4.3K

Total Funded Amount

\$435.8M

MTD
\$54.0M

MOM
13.0%

Total Received Amount

\$473.1M

MTD
\$58.1M

MOM
15.8%

Average Interest Rate

12.0%

MTD
12.4%

MOM
3.5%

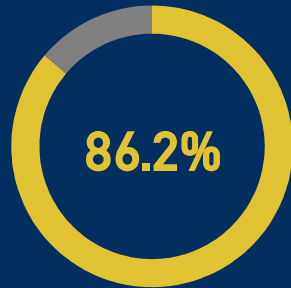
Average DTI

13.3%

MTD
13.7%

MOM
2.7%

Good Loan Issued



GOOD LOAN APPLICATION

33.2K

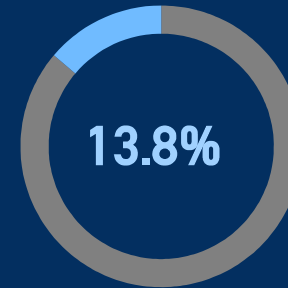
GOOD LOAN FUNDED...

\$370.2M

GOOD LOAN RECEIVED...

\$435.8M

Bad Loan Issued



BAD LOAN APPLICATION

5.3K

BAD LOAN FUNDED AMOUNT

\$65.5M

BAD LOAN RECEIVED AMOUNT

\$37.3M

Loan Status

LOAN STATUS	TOTAL APPLICATION	TOTAL FUNDED AMOUNT	TOTAL AMOUNT RECEIVED	MTD FUNDED AMOUNT	MTD RECIVED AMOUNT	Avg Interest Rate	AVG DTI
Fully Paid	32145	\$35,13,58,350	\$41,15,86,256	\$4,13,02,025	\$4,78,15,851	11.64%	13.17%
Charged Off	5333	\$6,55,32,225	\$3,72,84,763	\$87,32,775	\$53,24,211	13.88%	14.00%
Current	1098	\$1,88,66,500	\$2,41,99,914	\$39,46,625	\$49,34,318	15.10%	14.72%
GrandTotal	38576	\$43,57,57,075	\$47,30,70,933	\$5,39,81,425	\$5,80,74,380	12.05%	13.33%

Bank Loan Report | OVERVIEW



SUMMARY

OVER VIEW

Details

SELECT MEASURE

Total application

STATE

All

GRADE

All

PURPOS

All

Total Loan Applications

38.6K

MTD

4.3K

Total Funded Amount

\$435.8M

MTD

\$54.0M

MOM

13.0%

Total Funded Amount

\$473.1M

MTD

\$58.1M

MOM

15.8%

Average Interest Rate

12.0%

MTD

12.4%

MOM

3.5%

Average DTI

13.3%

MTD

13.7%

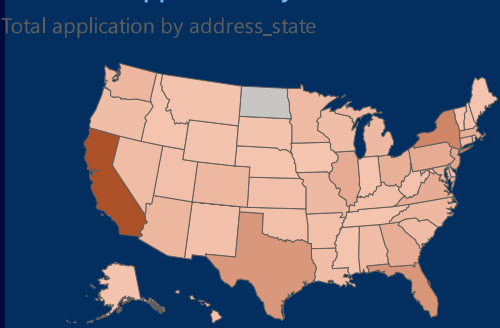
MOM

2.7%

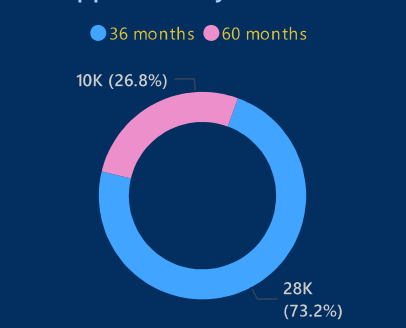
Total application by Month



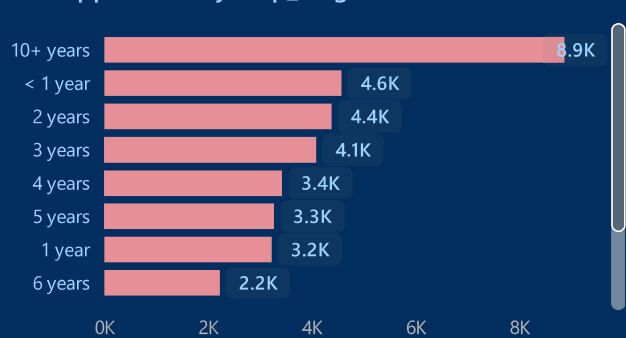
Total Loan Application By State



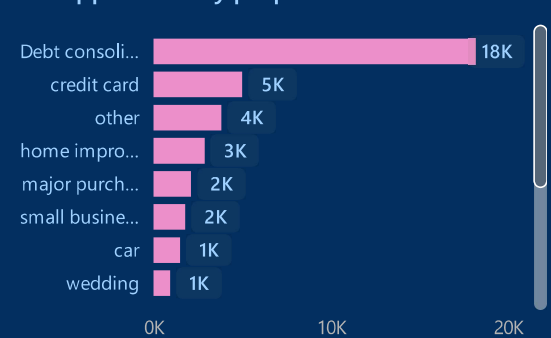
Total application by Term



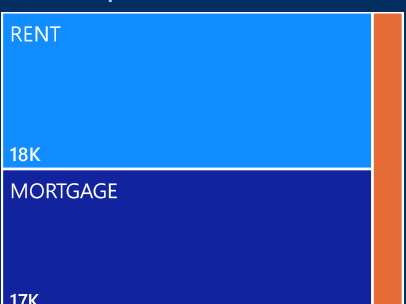
Total application by emp_length



Total application by purpose



Total application by Home ownership



Bank Loan Report | DETAILS



SUMMARY

OVER VIEW

Details

STATE

All

GRADE

All

PURPOS

All

Total Loan Applications

38.6K

MTD

4.3K

Total Funded Amount

\$435.8M

MTD

\$54.0M

MOM

13.0%

Total Funded Amount

\$473.1M

MTD

\$58.1M

MOM

15.8%

Average Interest Rate

12.0%

MTD

12.4%

MOM

3.5%

Average DTI

13.3%

MTD

13.7%

MOM

2.7%

Id	Purpose	Home Ownership	Grade	Sub Grade	Issue Date	Funded Amount	Int Rate	Installment	Total Amount Received
989285	Debt consolidation	RENT	G	G1	11 October 2021	\$35,000	0.23	981.45	\$58,564
812976	Debt consolidation	MORTGAGE	G	G2	11 August 2021	\$35,000	0.22	976.24	\$58,480
972576	credit card	MORTGAGE	F	F5	11 October 2021	\$35,000	0.22	973.64	\$57,835
874599	Debt consolidation	MORTGAGE	G	G3	11 September 2021	\$35,000	0.23	983.66	\$56,849
768930	small business	MORTGAGE	F	F3	11 June 2021	\$35,000	0.21	946.68	\$56,663
674448	Debt consolidation	MORTGAGE	G	G2	11 February 2021	\$35,000	0.20	936.66	\$56,199
914211	Debt consolidation	MORTGAGE	F	F1	11 October 2021	\$35,000	0.21	944.71	\$55,907
772157	small business	RENT	G	G1	11 June 2021	\$35,000	0.22	968.86	\$55,769
1057770	Debt consolidation	MORTGAGE	E	E5	11 December 2021	\$35,000	0.20	933.14	\$55,139
833224	Debt consolidation	MORTGAGE	F	F2	11 August 2021	\$35,000	0.21	939.41	\$55,106
698163	home improvement	MORTGAGE	G	G2	11 March 2021	\$35,000	0.20	936.66	\$54,774
762870	Debt consolidation	OWN	E	E4	11 May 2021	\$35,000	0.19	913.52	\$54,746
768153	home improvement	MORTGAGE	F	F2	11 June 2021	\$35,000	0.21	939.41	\$54,715
1057239	Debt consolidation	RENT	E	E3	11 December 2021	\$35,000	0.19	916.03	\$54,427
1034299	credit card	MORTGAGE	E	E3	11 December 2021	\$35,000	0.19	916.03	\$54,287
1008529	Debt consolidation	MORTGAGE	E	E5	11 November 2021	\$35,000	0.20	933.14	\$54,182
733401	credit card	RENT	G	G4	11 April 2021	\$35,000	0.21	951.21	\$54,132