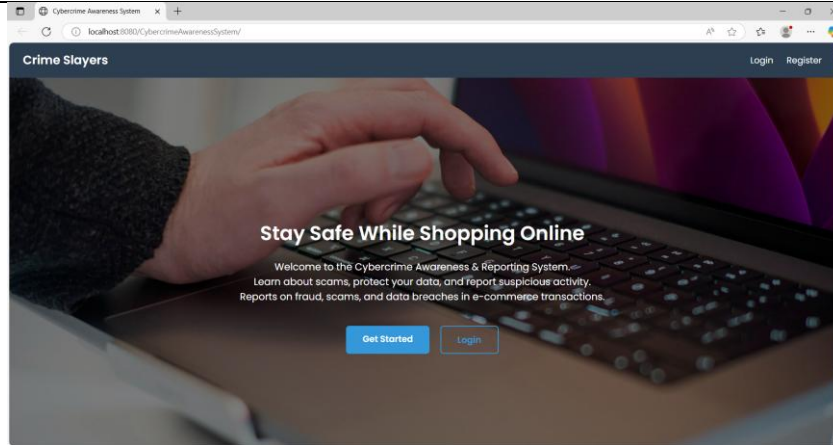


# USER MANUAL FOR CYBERCRIME AWARENESS SYSTEM

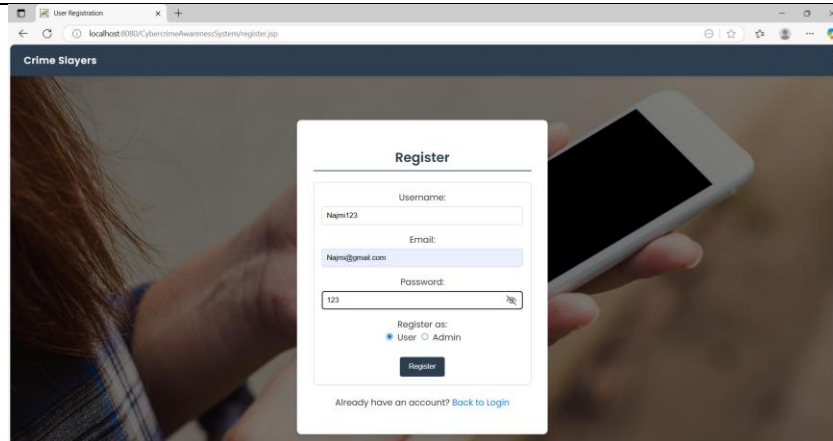
**Click button “Register” or “Get Started” to create an account.**



**Fill up your “Username”, “Email”, and “Password” for your account.**

**Choose User under “Register as:”**

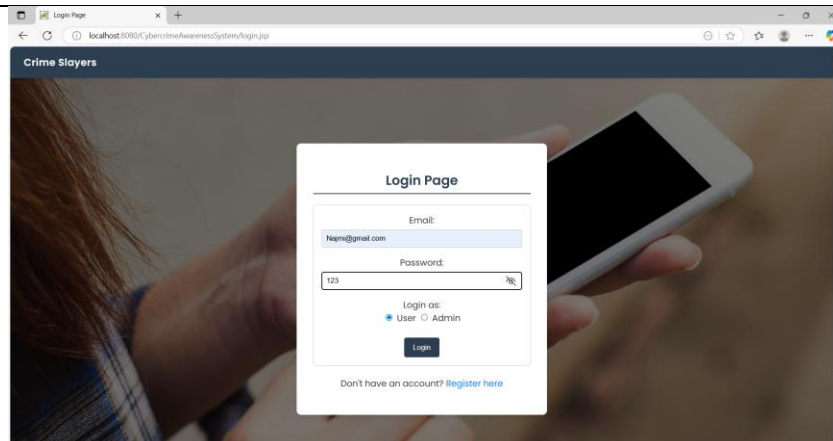
**Click button “Register” after confirming your details to create your account.**



**Fill up your “Email” and “Password” that link with your account**

**Choose User under “Login as:”**

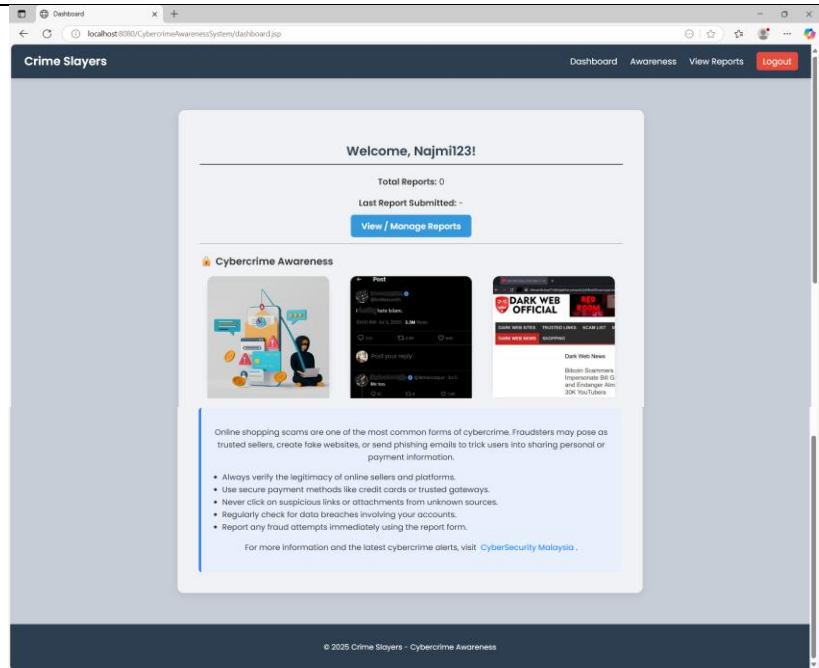
**Click button “Login” to access your account.**



Click button “View / Manage Reports” if there are any reports that you want to upload in the system.

You also may click the photos to view the description of each cybercrime.

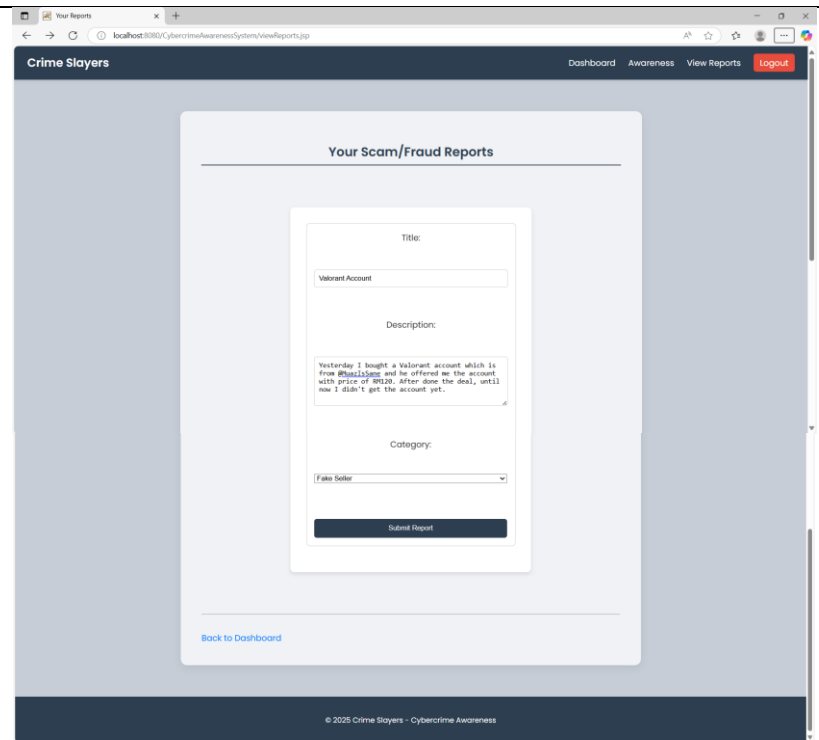
If you need more information, you may click “CyberSecurity Malaysia.” link and it will bring you to CyberSecurity Malaysia’s website.



After clicking “View / Manage Reports” button, it will bring you to Your Reports page.

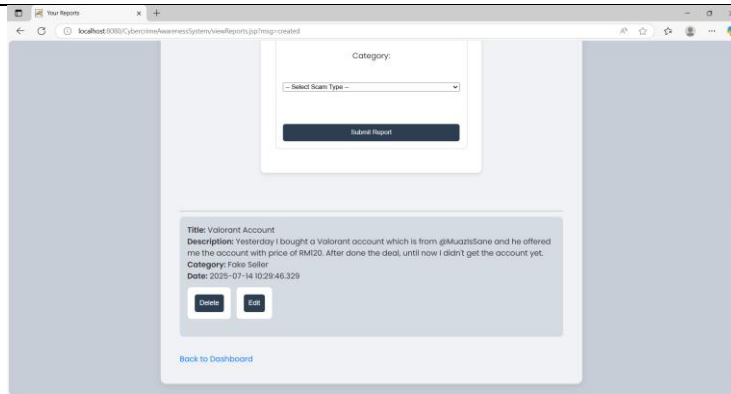
You can fill in you report and choose the category about the scam that you have been experienced before.

After done fill your report there, you can click “Submit Report” button to publish or post your report.



**You can see your own report here after publish it.**

**If you wish to add or to change some information, you can click edit button to adjust your report.**



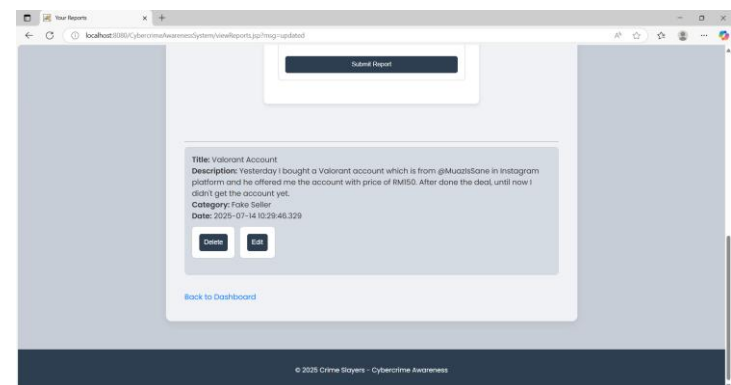
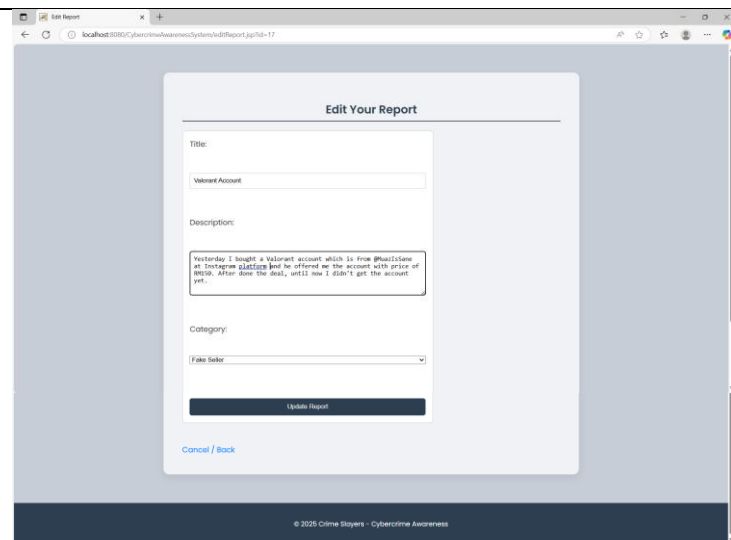
**After click the "Edit" button, it will bring you to Edit Report Page**

**You may edit your report here in terms of Title, Description, or Category.**

**After done editing, you may click the "Upload Report" button.**

**If you did not want to do any changes in this page yet, you may click Cancel/Back button and it will bring you to Your Report page**

**If you want to delete your report, you can click the "Delete" button to remove it.**



**After done submitting your report and you don't have anything else to do in the Crime Slayers platform, you can press the logout button to log out from your account.**

