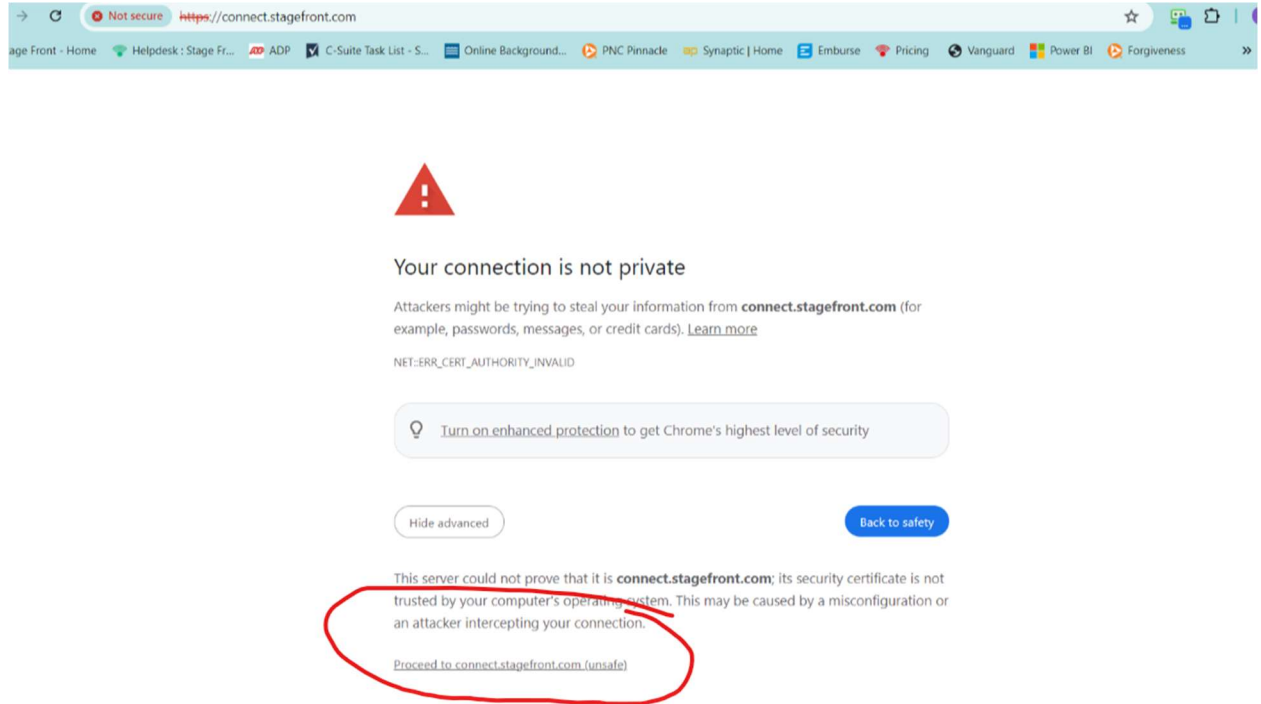


## Instructions to connect to OpenVPN:

1. Navigate to: <https://connect.stagefront.com>
2. If you get the following error, just click Advanced, then Proceed



3. Select Sign In via SAML



## User Login

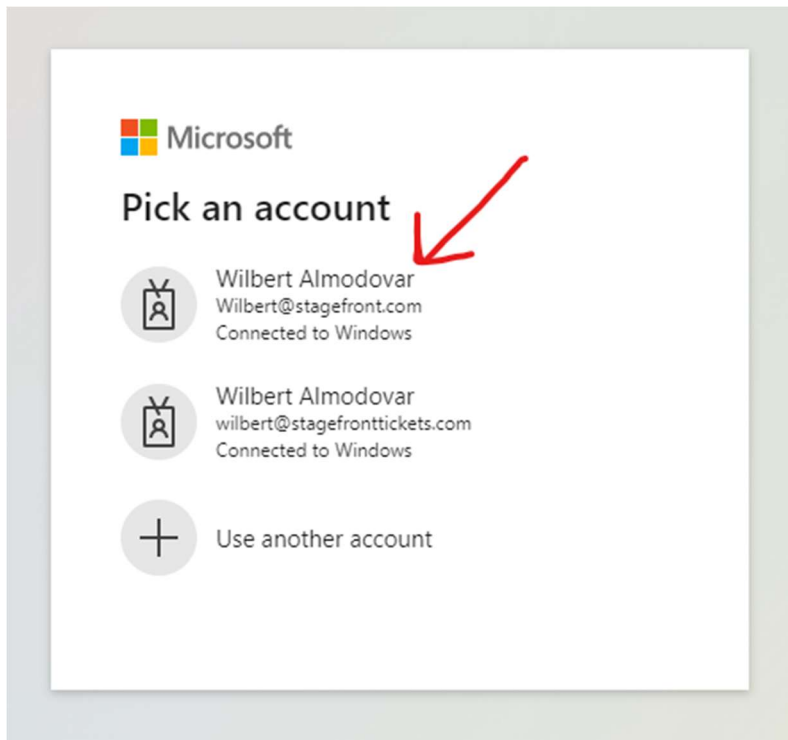
Sign In

OR

Sign In via SAML



4. Enter your Microsoft ID (AD, Windows, RDP, VPN, machine) or select if already logged in.




5. Download and install the client recommended for your system, this will contain your profile.



OpenVPN Connect Recommended for  
your device:



OpenVPN Connect for all Platforms:



OpenVPN Connect v3:



Available Connection Profiles:

[Yourself \(user-locked profile\)](#)

[Yourself \(autologin profile\)](#)

[Profiles Management](#)

[Go to Admin Panel](#)

[Log Out](#)

6. After installation, it should connect and display your connection details.

