



LARSEN & TOUBRO

Monthly Car Billing



Sign In

Username

Password

Sign In

Admin Login

Cancel



Chart Report



Bill car Amount Report



Car Booking Report




Delete

[illegible]

Hello, Username

Sign Out

Vendor Invoice

Month Date	<input type="text" value="/ /"/>		Invoice No	<input type="text"/>	Car Type	<input type="text"/>	Car No.	<input type="text"/>	<input type="button" value="Search"/>
total Km run	<input type="text"/>		Amount	<input type="text"/>	Debit code	<input type="text"/>	Month	<input type="text"/>	<input type="button" value="Reset"/>
Vendor	<input type="text"/>		CJC No	<input type="text"/>	IC/JV	<input type="text"/>			

Search New Edit Delete

[illegible]

Vendor Invoice

Hello, Username

Sign Out

Vendor Invo

Search

New

[illegible]

Month Date / /



total Km run

Vendor

Invoice No

Amount

CJC No

Car Type

Debit code

IC/JV

Car No.

Month

Penalty

Save

Cancel

[illegible]



Vendor Invoice

Search

New

Edit

□

Confirmation

Are you sure you want to delete this?

OK

[Cancel

[illegible][illegible]



Chart Report

Start Date End Date 

Vendor

Select

Aaradhya Travels

K G Patel

Sejal Travels

IC/JV

Select

ASC (K9)

CS

DIC

GREEN

HEIC

HOWDEN

LMB

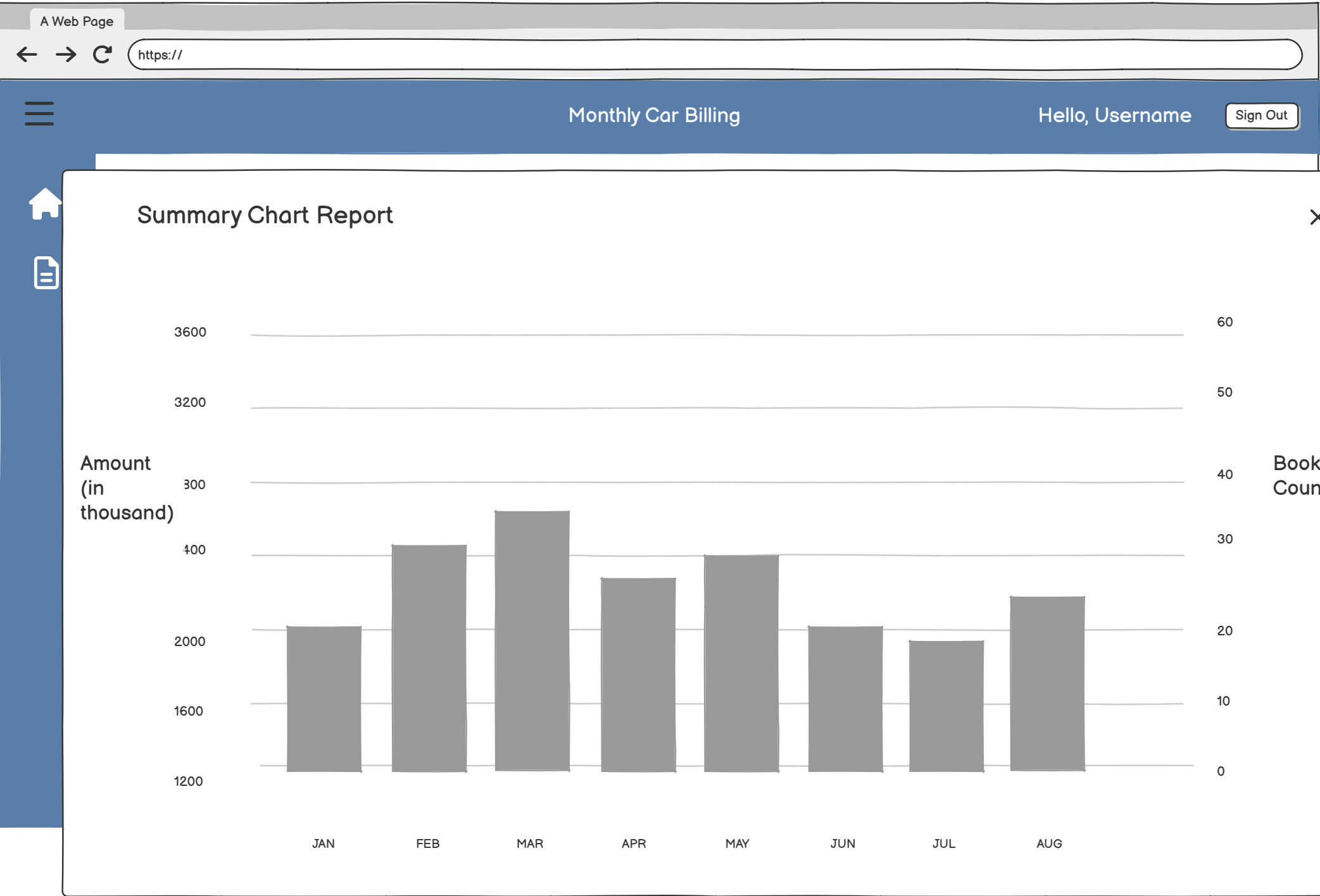
LMTG

LTEH

LTSSHF

SFU

[Generate Chart](#)





Bill Car Amount Report

Start Date End Date 

Vendor

Select

Aaradhya Travels

K G Patel

Sejal Travels

IC/JV

Select

ASC (K9)

CS

DIC

GREEN

HEIC

HOWDEN

LMB

LMTG

LTEH

LTSSHF

SFU

[Open Grid for Excel Export](#)[Generate PDF for Print](#)



Car Booking Report

Start Date End Date 

Vendor

Select

Aaradhya Travels

K G Patel

Sejal Travels

IC/JV

Select

ASC (K9)

CS

DIC

GREEN

HEIC

HOWDEN

LMB

LMTG

LTEH

LTSSHF

SFU



Generate

A Web Page

← → ↺

https://

☰

🏠

📄

Monthly Car Billing

Hello, Username

Sign Out

Car Book Summary Report

×

Start Date

Vendor

Month	Sejal Travels	K G Patel	Total
Apr-24	26.00	23.00	49.00
May-24	26.00	40.00	66.00
Jun-24	27.00	35.00	62.00
July-24	22.00	28.00	50.00
Sep-24	10.00	20.00	30.00
Total	101.00	156.00	257.00

📄

Generate



IC/JV Master



Vendor Master



Car Type Master



Chart Report

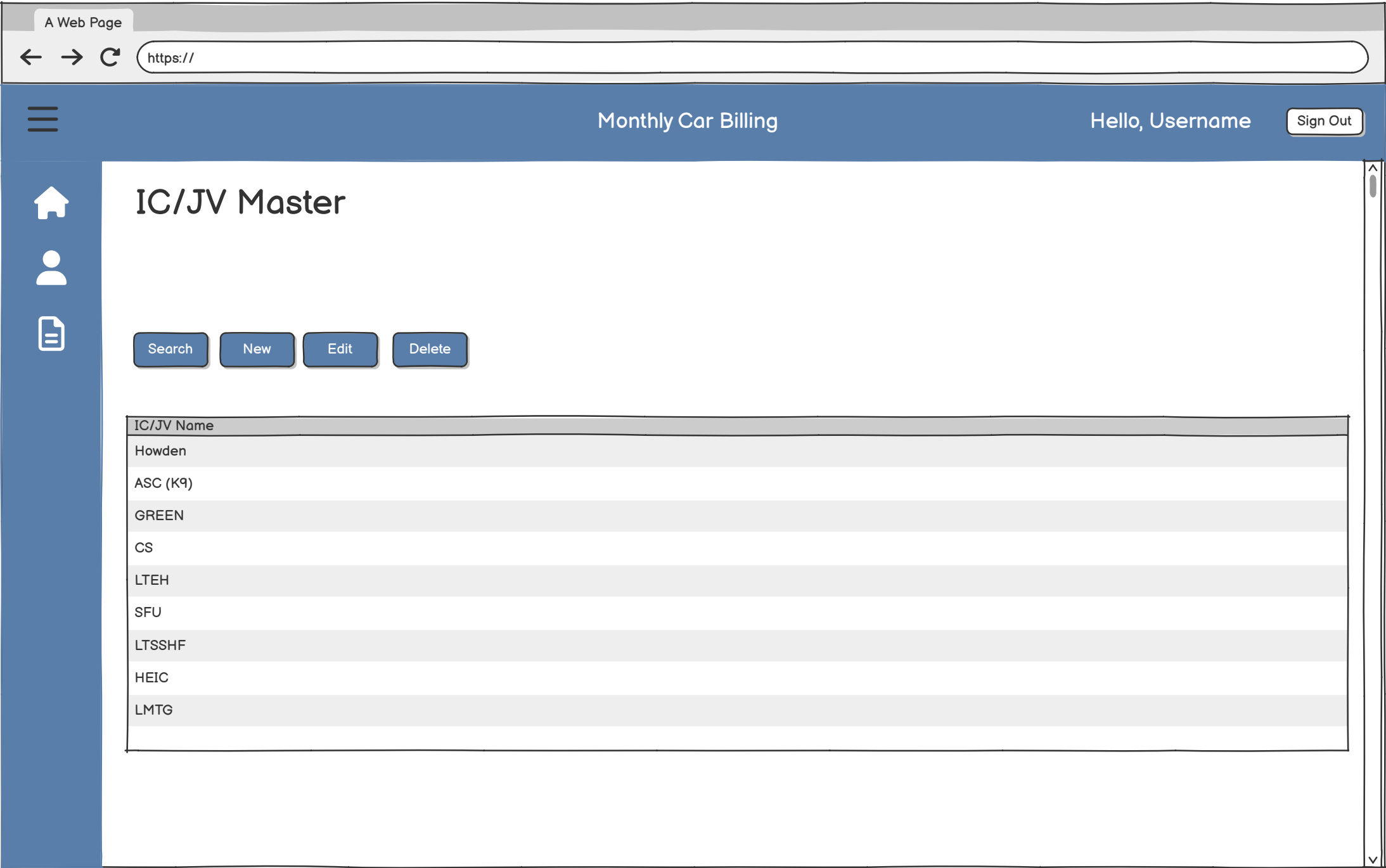


Bill car Amount Report



Car Booking Report







IC/JV Master

IC/JV Name

Search

Reset

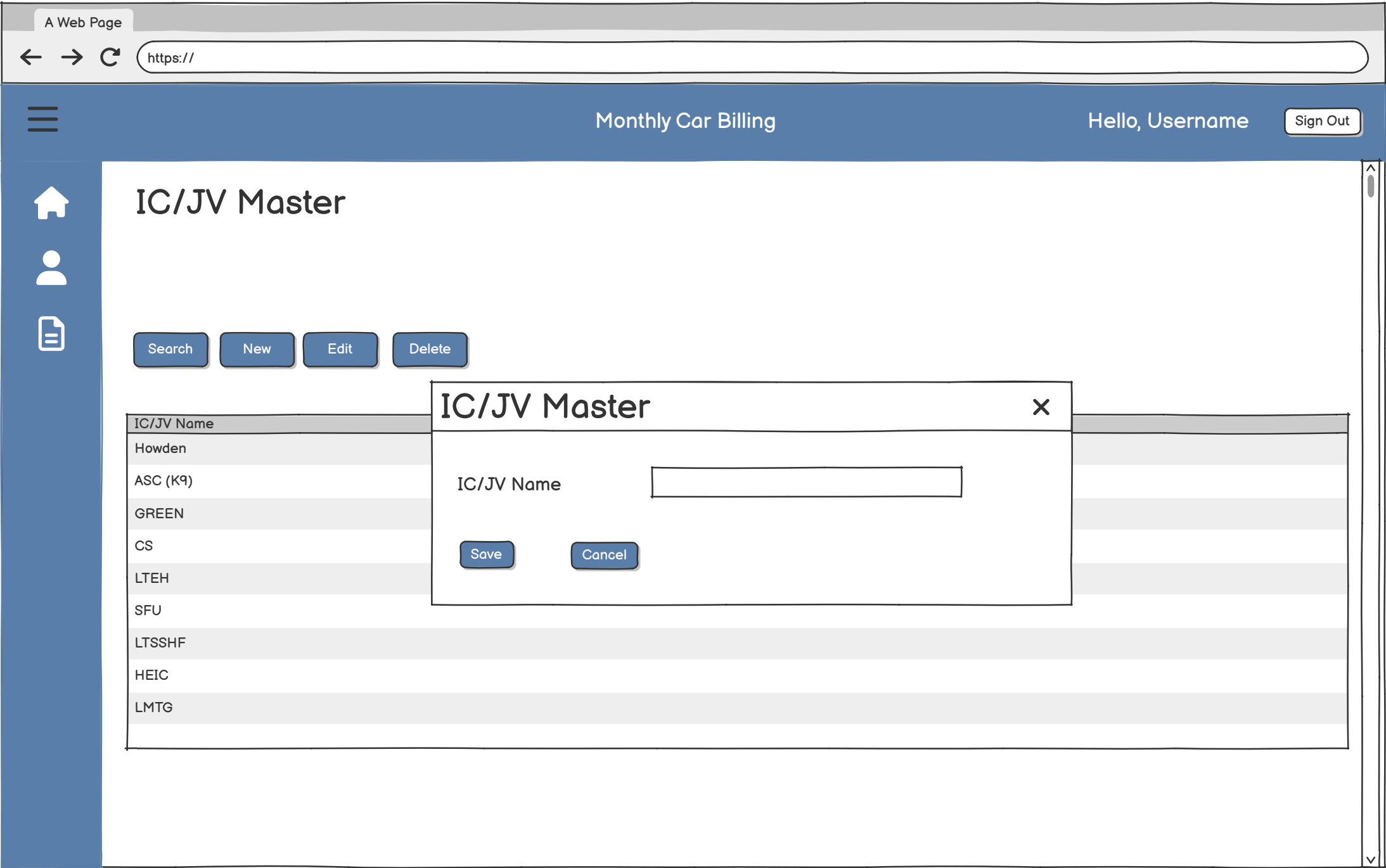
Search

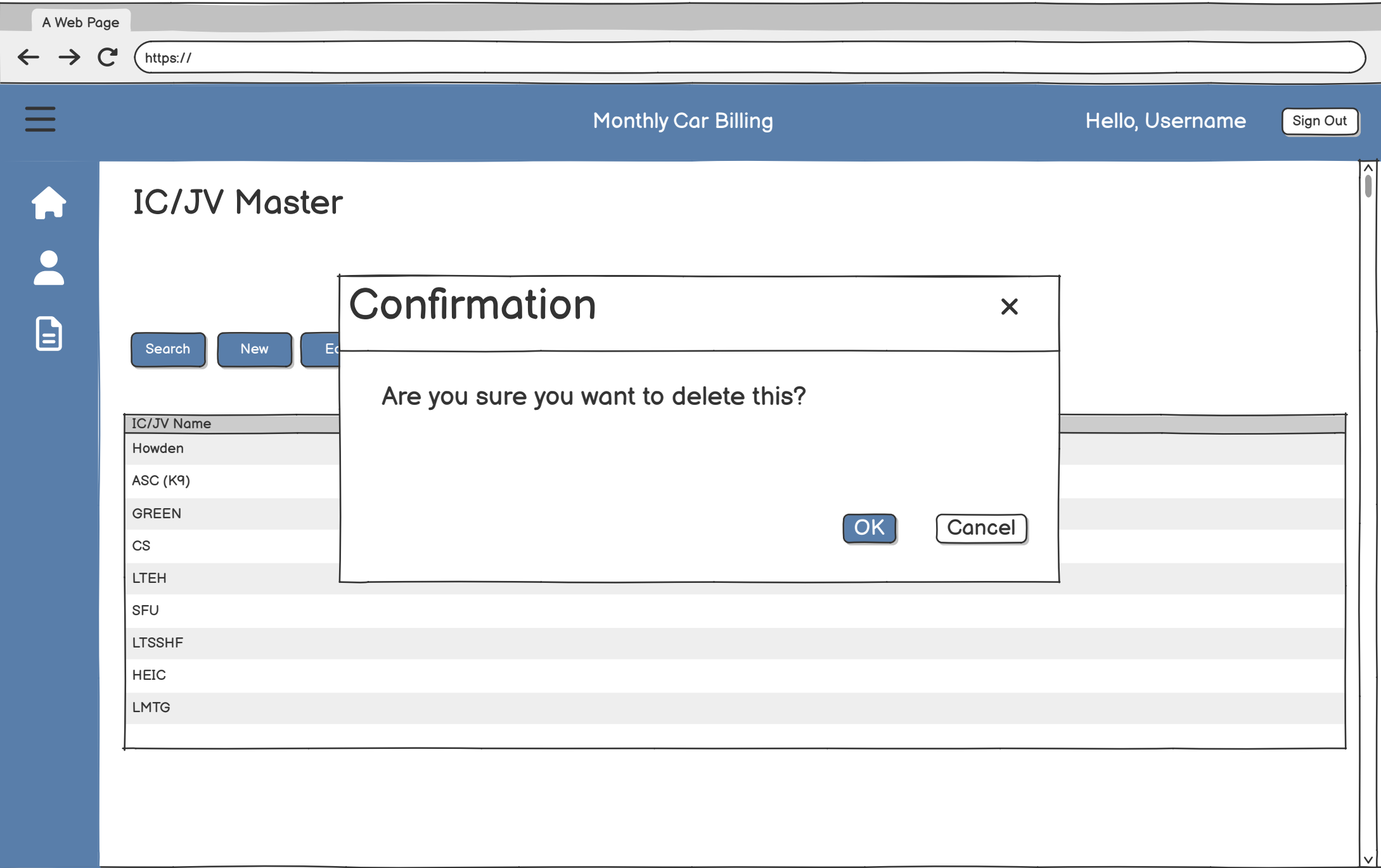
New

Edit

Delete

IC/JV Name
Howden
ASC (K9)
GREEN
CS
LTEH
SFU
LTSSHf
HEIC
LMTG





https://



IC/JV Master

Search

New

Edit

IC/JV Name

Howden

ASC (K9)

GREEN

CS

LTEH

SFU

LTSSH

HEIC

LMTG

Confirmation



Are you sure you want to delete this?

OK

Cancel

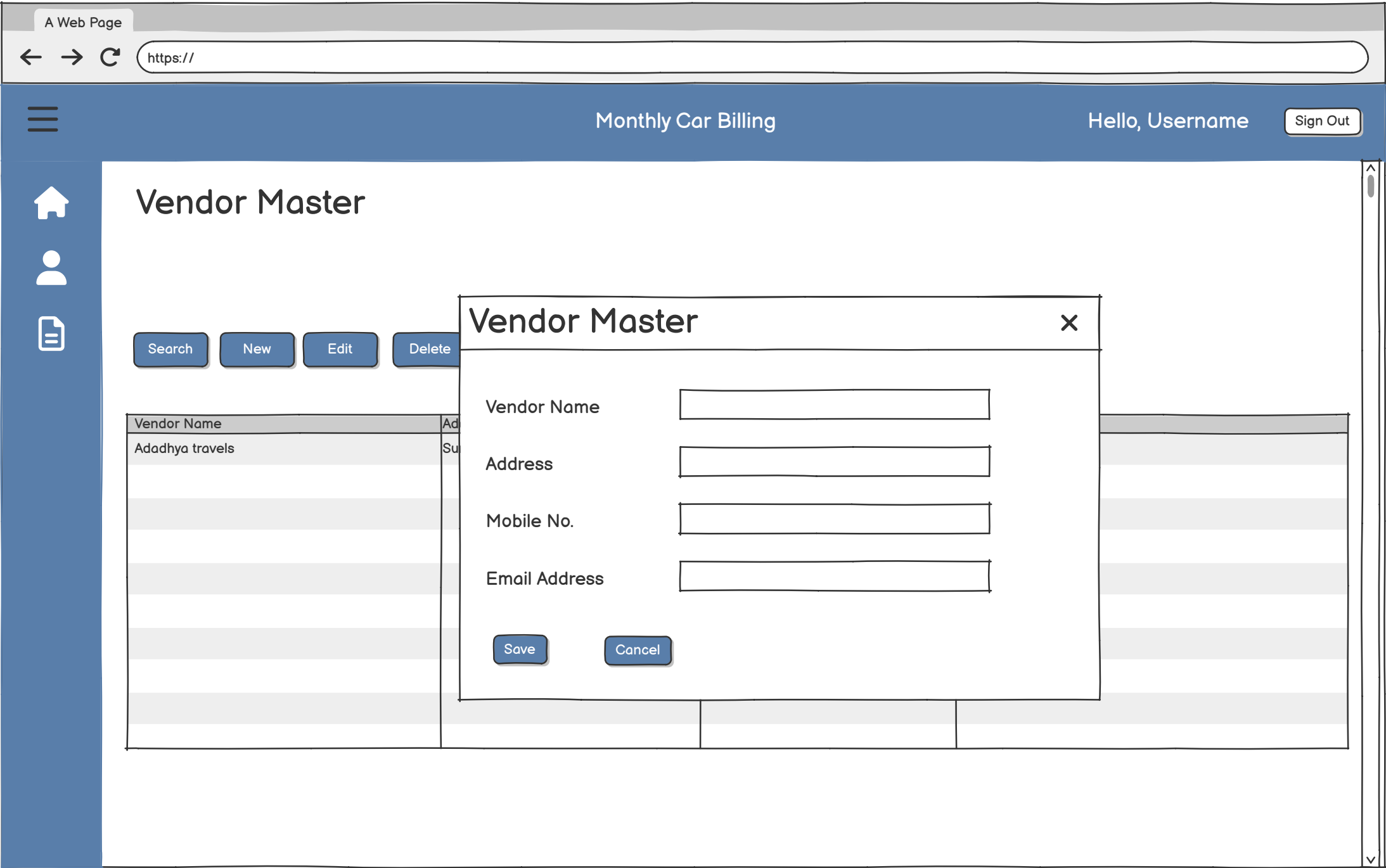
[illegible][illegible][illegible][illegible][illegible][illegible]

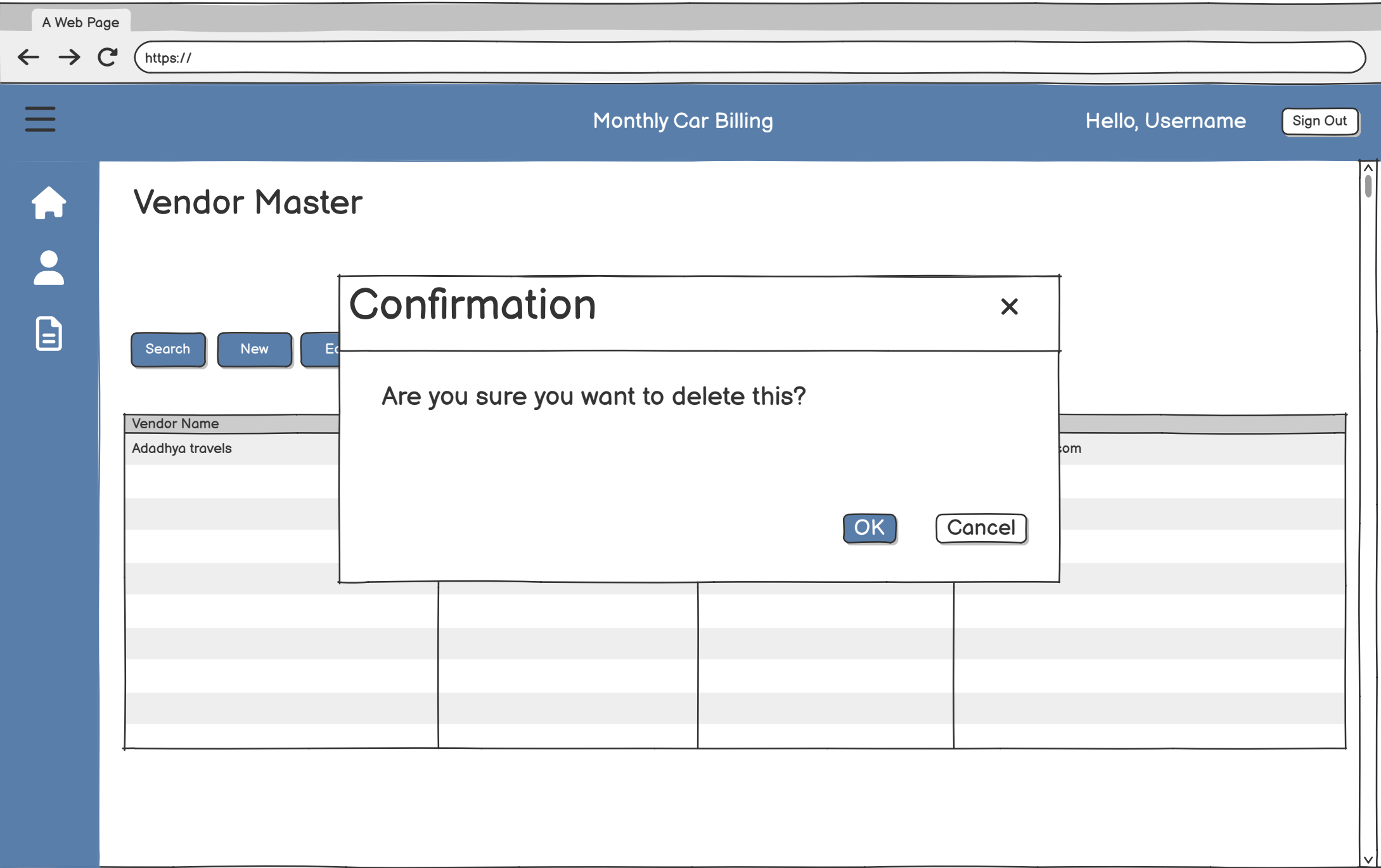
Vendor Master

Vendor Name Address Mobile No. Email Address

Search New Edit Delete

Reset[illegible]





https://



Vendor Master

Search

New

Edit

Vendor Name

Adadhya travels

.com

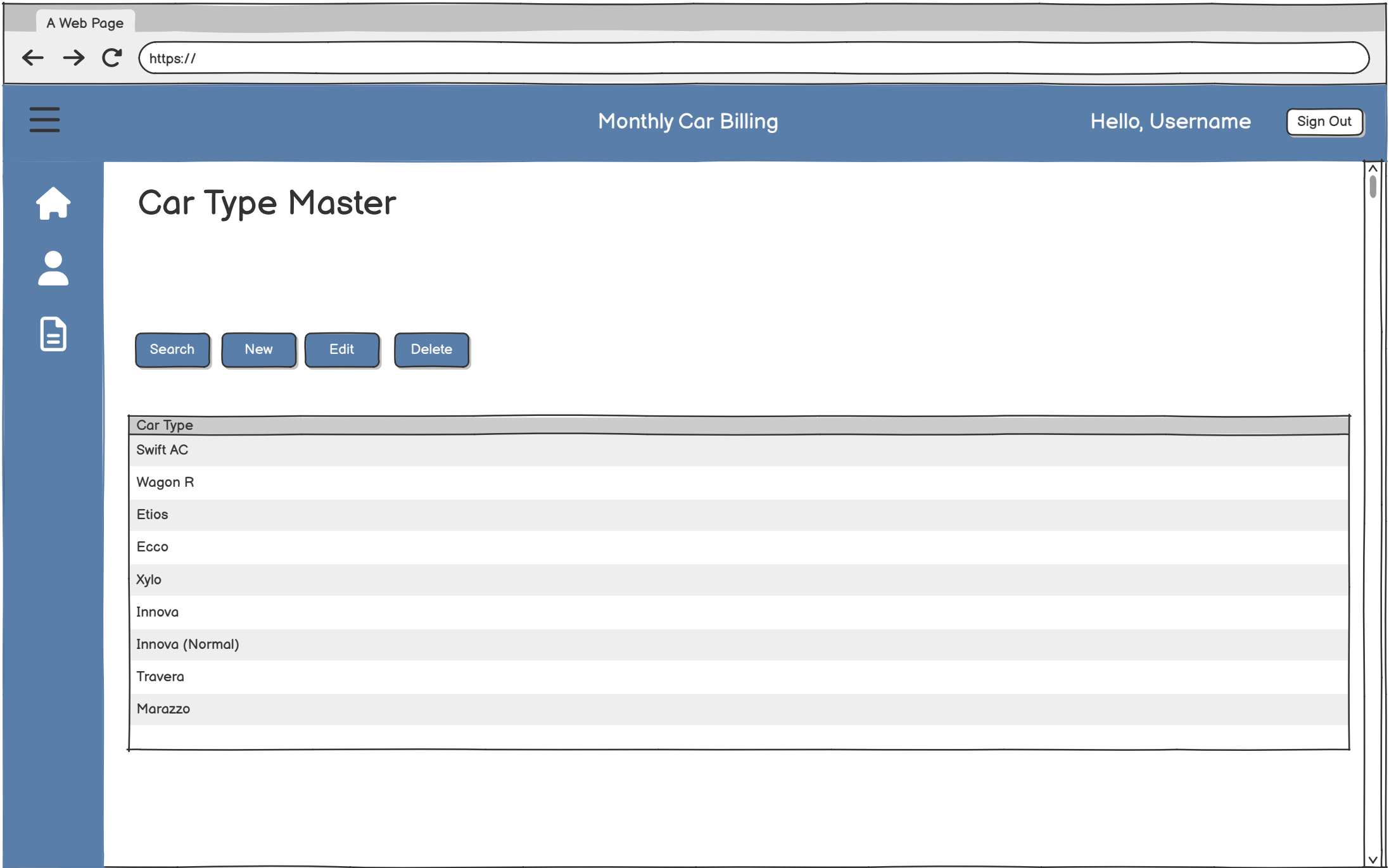
Confirmation



Are you sure you want to delete this?

OK

Cancel





Car Type Master

Car Type

Search

Reset

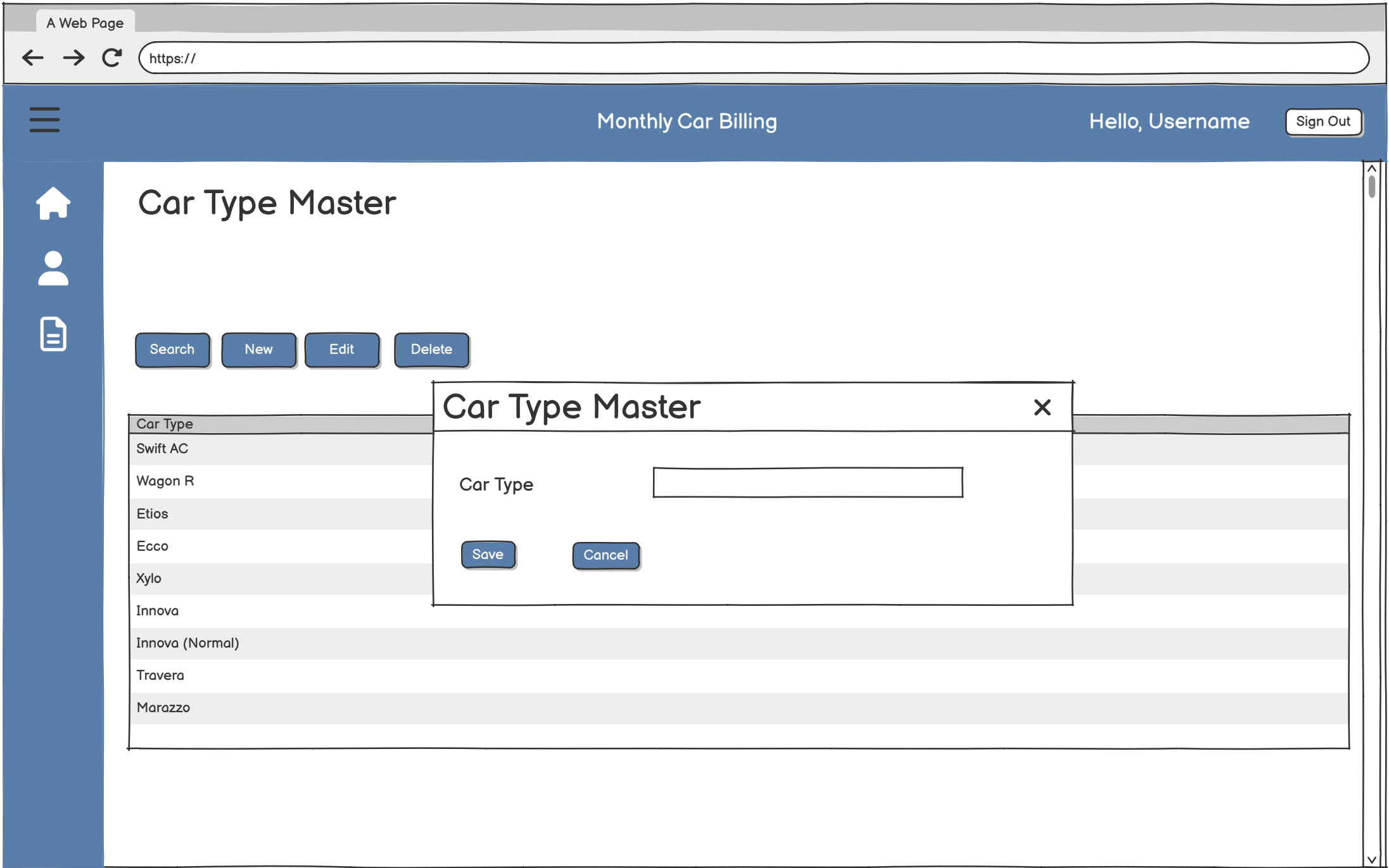
Search

New

Edit

Delete

Car Type
Swift AC
Wagon R
Etios
Ecco
Xylo
Innova
Innova (Normal)
Travera
Marazzo



Car Type Master

Search

New

Edit

Delete

Car Type

Swift AC

Wagon R

Etios

Ecco

Xylo

Innova

Innova (Normal)

Travera

Marazzo

Car Type Master



Car Type

Save

Cancel

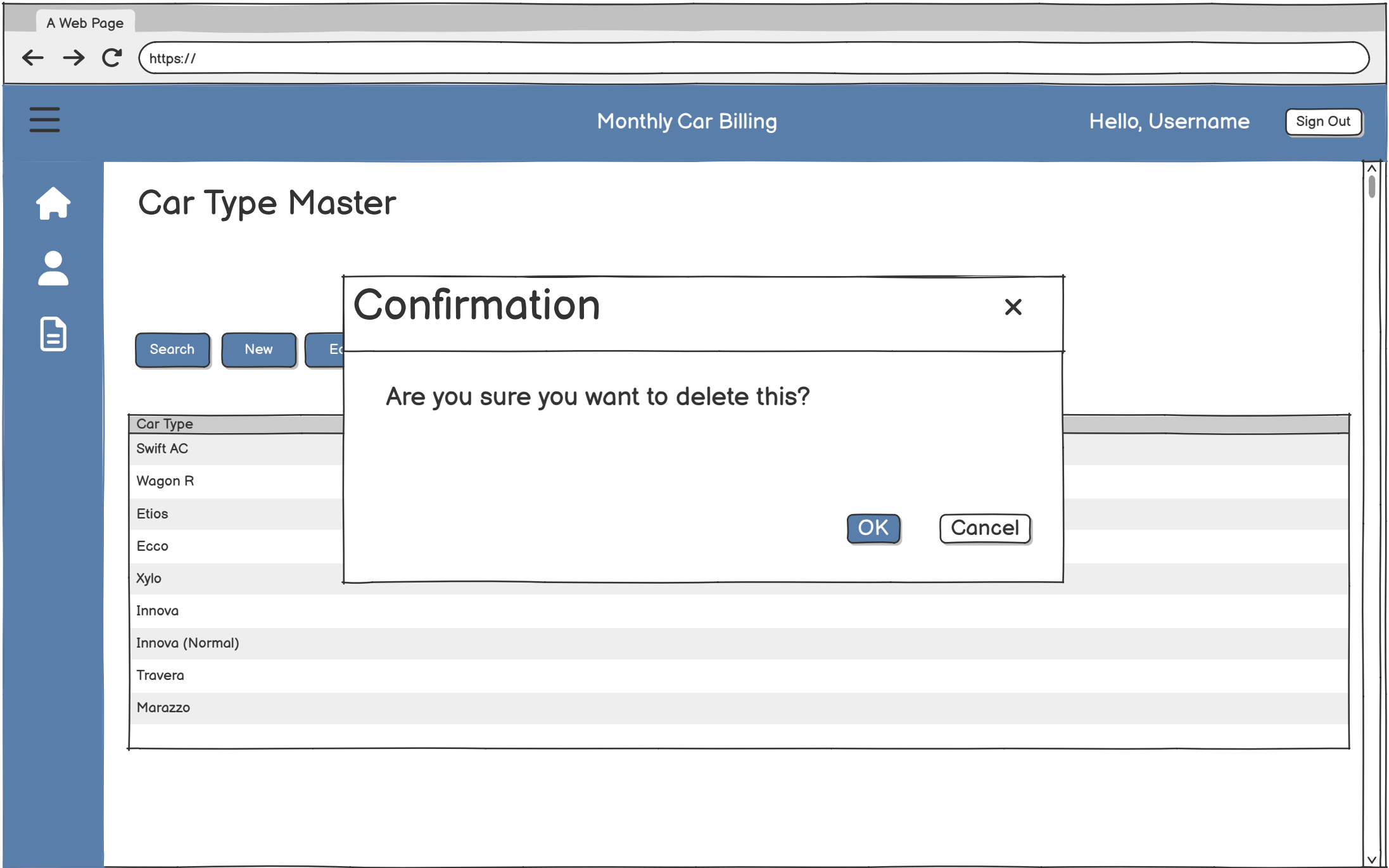






Chart Report


Start Date End Date 

Vendor

Select 

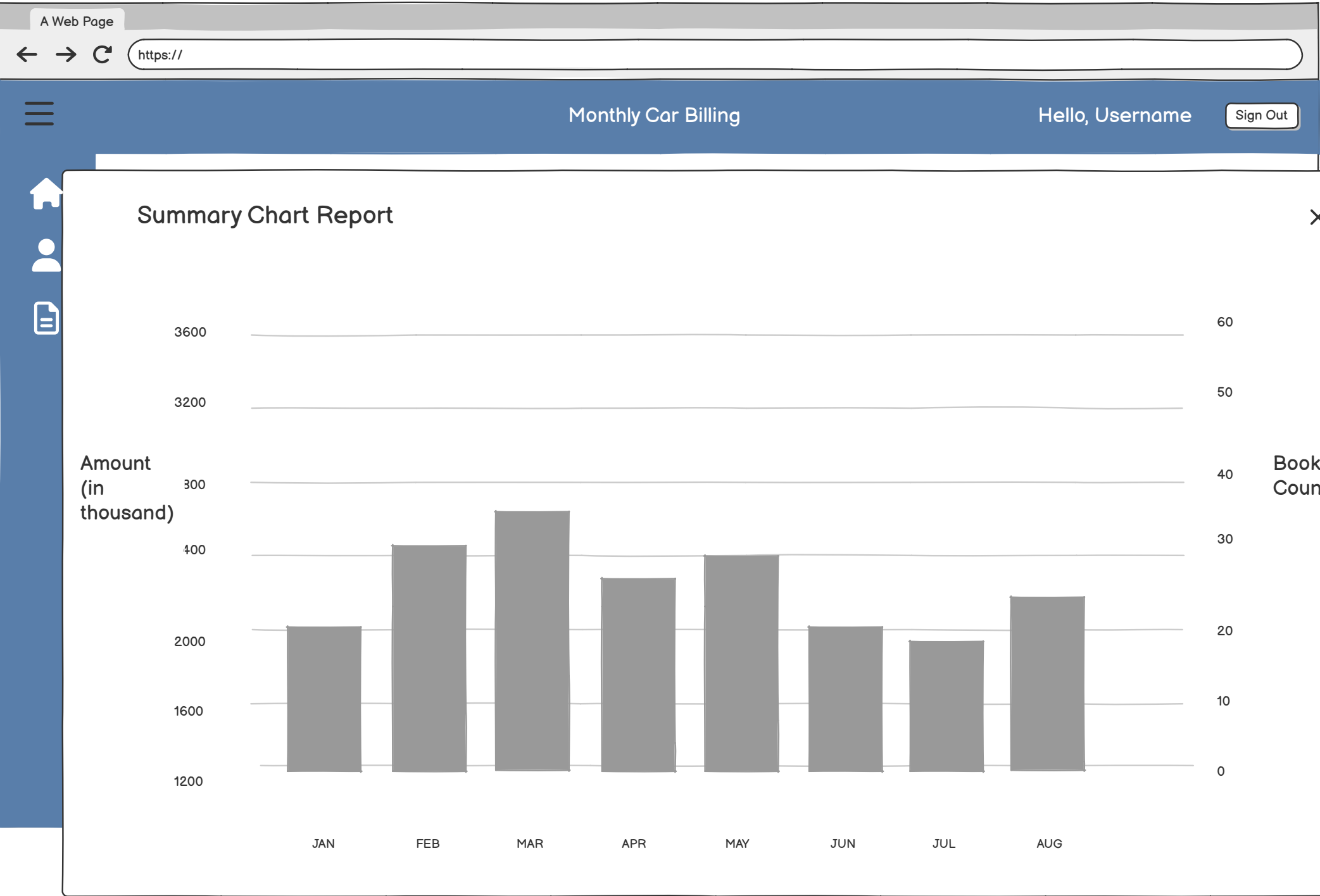
Aaradhya Travels
K G Patel
Sejal Travels

IC/JV

Select 



ASC (K9)
CS
DIC
GREEN
HEIC
HOWDEN
LMB
LMTG
LTEH
LTSSHF
SFU

 Generate Chart





Bill Car Amount Report

Start Date End Date 

Vendor

Select ▼

Aaradhya Travels
K G Patel
Sejal Travels

IC/JV

Select ▼

ASC (K9)
CS
DIC
GREEN
HEIC
HOWDEN
LMB
LMTG
LTEH
LTSSHF
SFU

[Open Grid for Excel Export](#)[Generate PDF for Print](#)



Car Booking Report

Start Date End Date 

Vendor

Select

Aaradhya Travels

K G Patel

Sejal Travels

IC/JV

Select

ASC (K9)

CS

DIC

GREEN

HEIC

HOWDEN

LMB

LMTG

LTEH

LTSSHF

SFU



Generate

Car Book Summary Report

×

Start Date

Vendor

Month	Sejal Travels	K G Patel	Total
Apr-24	26.00	23.00	49.00
May-24	26.00	40.00	66.00
Jun-24	27.00	35.00	62.00
July-24	22.00	28.00	50.00
Sep-24	10.00	20.00	30.00
Total	101.00	156.00	257.00

📄

Generate

Role Master

Search

New User

Edit

Delete

[illegible]

[illegible]

The image is a screenshot of a web browser displaying a web application. The browser's address bar shows "https://". The application's header is dark blue and contains a hamburger menu icon on the left, the title "Monthly Car Billing" in the center, and the text "Hello, Username" with a "Sign Out" button on the right. The main content area has a light blue background. On the left side of this area is a vertical sidebar with three icons: a house, a person, and a document. The main section is titled "Role Master". Below the title are three input fields labeled "Display name", "Login", and "Role", followed by "Search" and "Reset" buttons. Below these are four blue buttons: "Search", "New User", "Edit", and "Delete". At the bottom is a table with five columns: "Full Name", "Login", "Roles", "Last login", and "Active". The table contains two rows of data: one for "Komal" with login "20342252@lthed.com" and role "Administrator", and another for "Dharani" with login "98348358@lthed.com" and role "User". Both are active and have login dates in October 2024. The table has alternating light and dark gray rows. A vertical scrollbar is visible on the right edge of the table.

The image is a screenshot of a web browser displaying a web application. The browser's address bar shows "https://". The application's header is dark blue and contains a hamburger menu icon on the left, the title "Monthly Car Billing" in the center, and the text "Hello, Username" with a "Sign Out" button on the right. The main content area has a light blue background. On the left side of this area is a vertical sidebar with three icons: a house, a person, and a document. The main section is titled "Role Master". Below the title are three input fields labeled "Display name", "Login", and "Role", followed by "Search" and "Reset" buttons. Below these are four blue buttons: "Search", "New User", "Edit", and "Delete". At the bottom is a table with five columns: "Full Name", "Login", "Roles", "Last login", and "Active". The table contains two rows of data: one for "Komal" with login "20342252@lthed.com" and role "Administrator", and another for "Dharani" with login "98348358@lthed.com" and role "User". Both are active and have login dates in October 2024. The table has alternating light and dark gray rows. A vertical scrollbar is visible on the right edge of the table.

[illegible][illegible]

The image is a screenshot of a web browser displaying a web application. The browser's address bar shows "https://". The application's header is dark blue and contains a hamburger menu icon on the left, the title "Monthly Car Billing" in the center, and the text "Hello, Username" with a "Sign Out" button on the right. The main content area has a light blue background. On the left side of this area is a vertical sidebar with three icons: a house, a person, and a document. The main content area is titled "Role Master". Below the title are three input fields for "Display name", "Login", and "Role", followed by "Search" and "Reset" buttons. Below these are four blue buttons: "Search", "New User", "Edit", and "Delete". At the bottom is a table with five columns: "Full Name", "Login", "Roles", "Last login", and "Active". The table contains two rows of data: one for "Komal" with login "20342252@lthed.com" and role "Administrator", and another for "Dharani" with login "98348358@lthed.com" and role "User". Both are marked as "Active". The table has alternating light and dark gray rows. A vertical scrollbar is visible on the right edge of the table.

The image is a screenshot of a web browser displaying a web application. The browser's address bar shows "https://". The application's header is dark blue and contains a hamburger menu icon on the left, the title "Monthly Car Billing" in the center, and the text "Hello, Username" with a "Sign Out" button on the right. The main content area has a light blue background. On the left side of this area is a vertical sidebar with three icons: a house, a person, and a document. The main content area is titled "Role Master". Below the title are three input fields for "Display name", "Login", and "Role", followed by "Search" and "Reset" buttons. Below these are four blue buttons: "Search", "New User", "Edit", and "Delete". At the bottom is a table with five columns: "Full Name", "Login", "Roles", "Last login", and "Active". The table contains two rows of data: one for "Komal" with login "20342252@lthed.com" and role "Administrator", and another for "Dharani" with login "98348358@lthed.com" and role "User". Both are active and have login dates from October 2024. The table has alternating light and dark gray rows. A vertical scrollbar is visible on the right edge of the table.

[illegible][illegible][illegible][illegible][illegible]

The image shows a web browser window with a single tab titled "A Web Page". The address bar contains "https://". The web application has a dark blue header bar. On the left is a sidebar with three icons: a hamburger menu, a house, and a person. The header bar contains the text "Monthly Car Billing" in the center, "Hello, Username" on the right, and a "Sign Out" button. The main content area is titled "Role Master". It features three input fields for "Display name", "Login", and "Role", each followed by a "Search" button. Below these is a row of four buttons: "Search", "New User", "Edit", and "Delete". At the bottom is a table with five columns: "Full Name", "Login", "Roles", "Last login", and "Active". The table contains two rows of data: one for "Komal" with login "20342252@lthed.com" and role "Administrator", and another for "Dharani" with login "98348358@lthed.com" and role "User". Both are marked as "Active". The table has alternating light and dark gray rows. A vertical scrollbar is visible on the right side of the table.

The image shows a web browser window with a tab titled "A Web Page". The address bar shows "https://". The web application has a dark blue header with the title "Monthly Car Billing" in the center. On the right of the header, it says "Hello, Username" and has a "Sign Out" button. On the left, there is a sidebar with three icons: a hamburger menu, a house, and a person. The main content area is titled "Role Master". It contains three input fields for "Display name", "Login", and "Role", each followed by a "Search" button. Below these fields are four buttons: "Search", "New User", "Edit", and "Delete". At the bottom, there is a table with five columns: "Full Name", "Login", "Roles", "Last login", and "Active". The table contains two rows of data: one for "Komal" with login "20342252@lthed.com" and role "Administrator", and another for "Dharani" with login "98348358@lthed.com" and role "User". Both are active and have login dates in October 2024. The table has alternating light and dark gray rows.

[illegible][illegible]

The image is a hand-drawn mockup of a web application interface. At the top, there is a browser window with the title 'A Web Page' and a URL bar showing 'https://'. Below the browser, the application has a dark blue header bar. On the left side of the header is a hamburger menu icon. In the center of the header is the text 'Monthly Car Billing'. On the right side of the header is the text 'Hello, Username' followed by a 'Sign Out' button. Below the header, there is a light blue sidebar on the left containing three icons: a house, a person, and a document. The main content area has a title 'Role Master' and a table with two columns: 'Full Name' and 'Login'. The table contains two rows of data: 'Komal' with login '203422' and 'Dharani' with login '983483'. Above the table are three buttons: 'Search', 'New User', and 'Edit'. A modal window titled 'New Account' is open in the center, containing form fields for 'Full Name', 'User Name', 'User Role', 'Blocked' (checkbox), 'Active' (checkbox), 'New Password', and 'Confirm Password'. At the bottom of the modal are 'Save' and 'Cancel' buttons. To the right of the modal, another table is partially visible with columns 'Login' and 'Active', showing rows with login values '024' and '024' and active status 'Yes'.

The image is a hand-drawn mockup of a web application interface. At the top, there is a browser window with the title 'A Web Page' and a URL bar showing 'https://'. Below the browser, there is a navigation bar with a hamburger menu icon on the left, the text 'Monthly Car Billing' in the center, and 'Hello, Username' with a 'Sign Out' button on the right. The main content area is titled 'Role Master' and contains a sidebar with three icons: a house, a person, and a document. The sidebar also has buttons for 'Search', 'New User', 'Edit', and 'Delete'. The main content area displays a table with the following data:

Full Name	Login	Active
Komal	203422	Yes
Dharani	983483	Yes

A 'New Account' modal is open, showing the following fields:

- Full Name
- User Name
- User Role
- Blocked
- Active
- New Password
- Confirm Password

The modal also has 'Save' and 'Cancel' buttons at the bottom.

[illegible][illegible]

The image is a hand-drawn mockup of a web application interface. At the top, there is a browser window with the title 'A Web Page' and a URL bar showing 'https://'. Below the browser, the application has a dark blue header bar. On the left side of the header is a hamburger menu icon. In the center of the header is the text 'Monthly Car Billing'. On the right side of the header is the text 'Hello, Username' and a 'Sign Out' button. Below the header, there is a light blue sidebar on the left containing three icons: a house, a person, and a document. The main content area has a title 'Role Master' and a table with two columns: 'Full Name' and 'Login'. The table contains two rows of data: 'Komal' with login '203422' and 'Dharani' with login '983483'. Above the table are three buttons: 'Search', 'New User', and 'Edit'. A modal window titled 'New Account' is open in the center, containing form fields for 'Full Name', 'User Name', 'User Role', 'Blocked' (checkbox), 'Active' (checkbox), 'New Password', and 'Confirm Password'. At the bottom of the modal are 'Save' and 'Cancel' buttons. To the right of the modal, another table is partially visible with columns 'Login' and 'Active', showing rows with login values '024' and '024' and active status 'Yes'.

The image is a hand-drawn mockup of a web application interface. At the top, there is a browser window with the title 'A Web Page' and a URL bar showing 'https://'. Below the browser, there is a navigation bar with a hamburger menu icon on the left, the text 'Monthly Car Billing' in the center, and 'Hello, Username' with a 'Sign Out' button on the right. The main content area is titled 'Role Master' and contains a sidebar with three icons: a house, a person, and a document. The sidebar also has buttons for 'Search', 'New User', 'Edit', and 'Delete'. The main content area displays a table with columns 'Full Name', 'Login', and 'Active'. The table has two rows of data: 'Komal' with login '203422' and 'Dharani' with login '983483'. A modal window titled 'New Account' is open in the center, containing fields for 'Full Name', 'User Name', 'User Role', 'Blocked', 'Active', 'New Password', and 'Confirm Password'. The modal also has 'Save' and 'Cancel' buttons. The background of the main content area shows a table with columns 'Full Name', 'Login', and 'Active'.

[illegible]

The image is a hand-drawn mockup of a web application interface. At the top, there is a browser window with the title 'A Web Page' and a URL bar showing 'https://'. Below the browser, there is a navigation bar with a hamburger menu icon on the left, the text 'Monthly Car Billing' in the center, and 'Hello, Username' with a 'Sign Out' button on the right. The main content area is titled 'Role Master' and contains a sidebar with three icons: a house, a person, and a document. The sidebar also has buttons for 'Search', 'New User', 'Edit', and 'Delete'. The main content area displays a table with columns 'Full Name', 'Login', and 'Active'. The table has two rows of data: 'Komal' with login '203422' and 'Dharani' with login '983483'. A 'New Account' modal is open in the center, with fields for 'Full Name', 'User Name', 'User Role', 'Blocked', 'Active', 'New Password', and 'Confirm Password'. The modal has 'Save' and 'Cancel' buttons at the bottom.

Monthly Car Billing

Hello, Username [Sign Out](#)

Role Master

[Search](#) [New User](#) [Edit](#) [Delete](#)

Full Name	Login	Active
Komal	203422	Yes
Dharani	983483	Yes

New Account

Full Name

User Name

User Role

Blocked ☐

Active ☐

New Password

Confirm Password

[Save](#) [Cancel](#)

[illegible]

A Web Page

https://

Monthly Car Billing

Hello, Username

Sign Out

Role Master

Search New User Edit

Full Name	Login	Active
Komal	203422	Yes
Dharani	983483	Yes

New Account

Full Name

User Name

User Role

Blocked ☐

Active ☐

New Password

Confirm Password

Save Cancel

A Web Page

https://

Monthly Car Billing

Hello, Username

Sign Out

Role Master

Search New User Edit

Full Name	Login	Active
Komal	203422	Yes
Dharani	983483	Yes

New Account

Full Name

User Name

User Role

Blocked ☐

Active ☐

New Password

Confirm Password

Save Cancel

The image is a hand-drawn mockup of a web application interface. At the top, there is a browser window with the title 'A Web Page' and a URL bar showing 'https://'. Below the browser, there is a navigation bar with a hamburger menu icon on the left, the text 'Monthly Car Billing' in the center, and 'Hello, Username' with a 'Sign Out' button on the right. The main content area is titled 'Role Master' and contains a table with columns 'Full Name' and 'Login'. The table has two rows: 'Komal' with login '203422' and 'Dharani' with login '983483'. Above the table are buttons for 'Search', 'New User', 'Edit', and 'Delete'. A modal window titled 'New Account' is open in the center, containing fields for 'Full Name', 'User Name', 'User Role', 'Blocked' (checkbox), 'Active' (checkbox), 'New Password', and 'Confirm Password'. There are 'Save' and 'Cancel' buttons at the bottom of the modal. The background of the main content area is light blue, and the modal is white with a grey border.

The image is a hand-drawn mockup of a web application interface. At the top, there is a browser window with the title 'A Web Page' and a URL bar showing 'https://'. Below the browser, there is a navigation bar with a hamburger menu icon on the left, the text 'Monthly Car Billing' in the center, and 'Hello, Username' with a 'Sign Out' button on the right. The main content area is titled 'Role Master' and contains a sidebar with three icons: a home icon, a user icon, and a document icon. The sidebar also has buttons for 'Search', 'New User', 'Edit', and 'Delete'. The main content area displays a table with the following data:

Full Name	Login	Active
Komal	203422	Yes
Dharani	983483	Yes

A 'New Account' modal is open, showing the following fields and controls:

- Full Name:
- User Name:
- User Role:
- Blocked: ☐
- Active: ☐
- New Password:
- Confirm Password:
- Buttons: Save, Cancel

[illegible]

[illegible]

A Web Page

← → ↻ https://

Monthly Car Billing

Hello, Username Sign Out

Role Master

Search New User Edit Delete

Full Name	Login
Komal	203422
Dharani	983483

Login	Active
024	Yes
024	Yes

Edit Account

Full Name

User Name

User Role

Blocked ☐

Active ☐

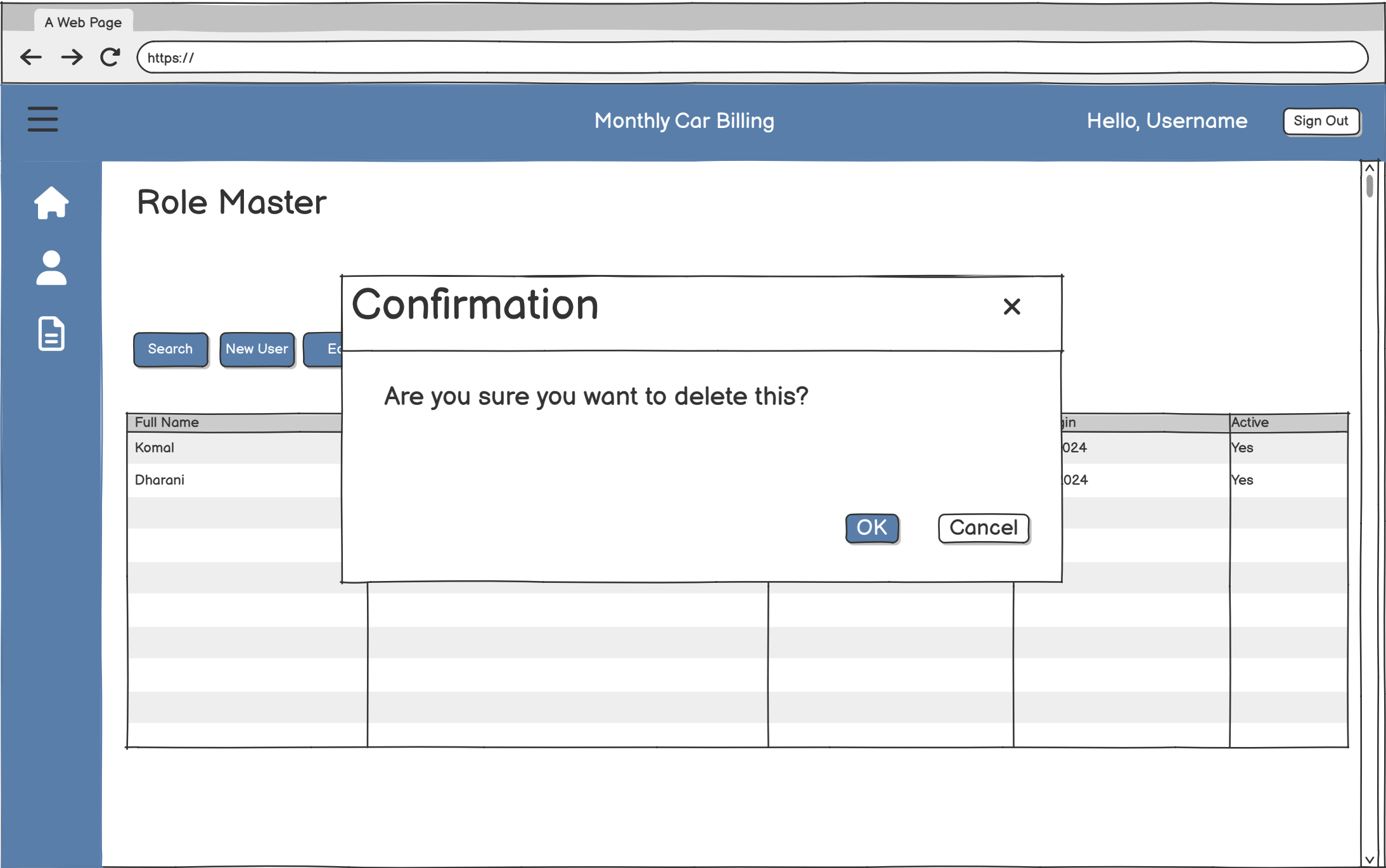
Change Password

New Password

Confirm Password

Save Cancel

[illegible][illegible][illegible]





Vendor Invoice

Search

New

Edit

Delete

Export to Excel

[illegible]




Monthly Car Billing

Hello, Username

Sign Out

Vendor Invoice

Month Date	<input type="text" value="/ /"/>		Invoice No	<input type="text"/>	Car Type	<input type="text"/>	Car No.	<input type="text"/>	<input type="button" value="Search"/>	
total Km run	<input type="text"/>			Amount	<input type="text"/>	Debit code	<input type="text"/>	Month	<input type="text"/>	<input type="button" value="Reset"/>
Vendor	<input type="text"/>			CJC No	<input type="text"/>	IC/JV	<input type="text"/>			

Search New Edit Delete

[illegible]

Vendor Invoice

Hello, Username

Sign Out

Vendor Invo

Search

New

[illegible]

Month Date / /



total Km run

Vendor

Invoice No

Amount

CJC No

Car Type

Debit code

IC/JV

Car No.

Month

Penalty

Save

Cancel

[illegible]



Vendor Invoice

Search

New

Edit

□

Confirmation

Are you sure you want to delete this?

OK

[Cancel

[illegible][illegible]