

HR Analytics Dashboard

Attrition by Gender

Male

150

Female

87



Department

- ☐ Human Resources
- ☐ Research & Development
- ☐ Sales

BusinessTravel

- ☐ Non_Travel
- ☐ Travel_Frequently
- ☐ Travel_Rarely

TotalWorkingYears

- ☐ 0
- ☐ 1
- ☐ 2
- ☐ 3
- ☐ 4

Employee Headcount

1470

Attrition Count

237

Attrition Rate

16.1%

Avg Age

37

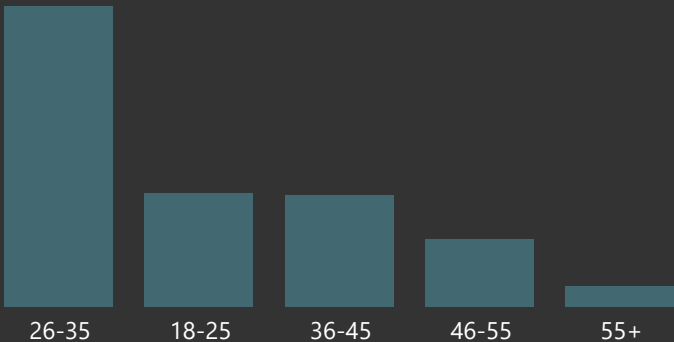
Avg Tenure

7.0

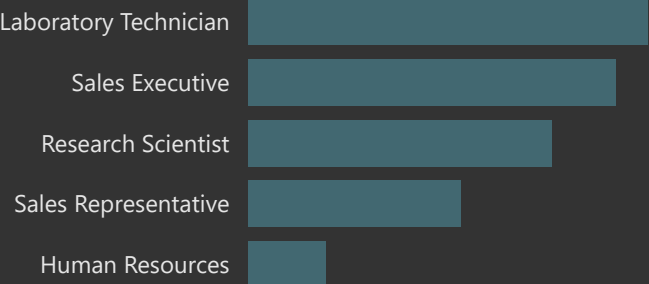
Avg Monthly Salary

6.5K

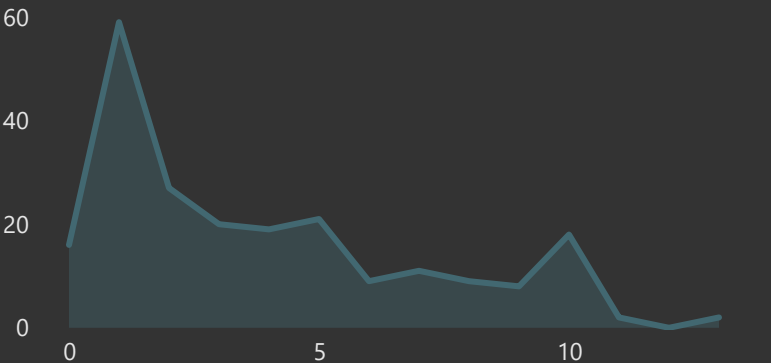
Attrition by Age Group



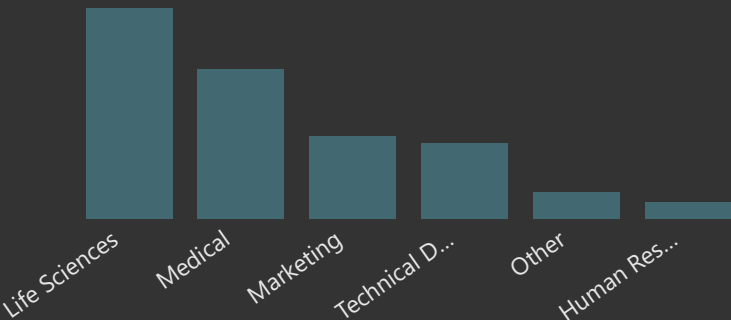
Attrition by Job Role




Attrition by Years At Company



Attrition by Education Field



Attrition by Salary Slab



JobRole

	1	2	3	4
Healthcare Representative	2	2	1	4
Human Resources	5	2	3	2
Laboratory Technician	20	8	21	13
Manager	1	2	1	1
Manufacturing Director	2	2	4	2
Research Director	0	1	1	0
Research Scientist	13	10	15	9